# Focusing on capital, performance and customer FY 2016 results

23 February 2017



**Clear progress on management priorities** 

Mixed results; business model is sound and will deliver value over time

**Combination with NN Group in best interest of our stakeholders** 



## **Clear progress on management priorities**



- Capital plan executed; Solvency II in target range, albeit towards lower end
- Underlying net capital generation satisfactory at €202m
- Holding company cash structurally improved



- Net IFRS result increased to €231m (FY 2015: €128 million)
- 2016 cost target outperformed by €21m; cost target for 2018 lowered
- Actions taken to structurally improve GI and Life technical margins



- #1 Group Life IFA satisfaction reconfirmed<sup>1</sup>; strong rating in other segments retained
- Increasing use of online OHRA portal; 76% of sales completed online
- APF license received



3

## Capital plan executed; solvency remains key priority



- Announced capital plan executed
  - ALM actions
  - sale of Van Lanschot
  - own pension fund restructuring
- FY 2016 solvency ratio of 143%, towards lower end of target range
  - reflecting adverse longevity development, DNB guidance on LAC DT to the industry and substantial ineligibile own funds
- Ongoing initiatives to strengthen capital position
  - merger of Belgium and Dutch life entities on hold pending NN Group offer (+7pp<sup>1</sup>)
  - PIM implementation well on track; based on industry review among peers potential uplift 10-15pp<sup>2</sup>

1. Pro forma estimate at FY 2016 of +7pp greater than +5pp pro forma at H1 2016 announced in October reflecting largely greater contribution from non eligible capital

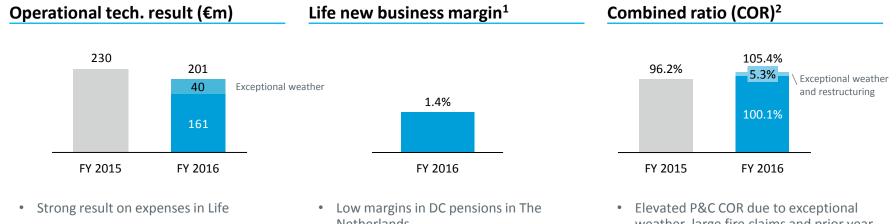




## Improving business performance continues to be a priority



5



- GI impacted by exceptional weather, . large fire claims and prior year impact
- Lower Asset Management fee income .
- Delivering on cost reduction .

- Netherlands
- Strong margins in protection in Belgium ۰
- Improving pricing and life product ۰ design

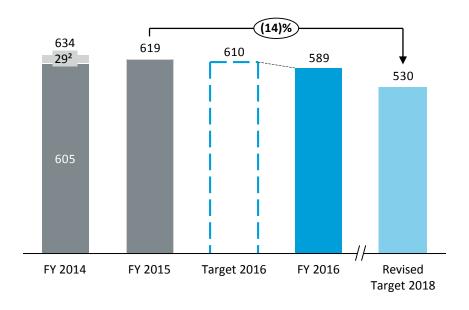
- weather, large fire claims and prior year impact
- Good performance in Income Protection
- Taking action on pricing and underwriting
- Active portfolio management •

- SII New business marain 1.
- 2. Excluding terminated and run off activities and market interest movements

# **Cost target outperformed**



#### **Operational expenses**<sup>1</sup> (€m)



- Ongoing cost reduction critical to improve competitive position and support profitability
- Extensive review of cost base completed; target to reduce operational expenses revised down to €530m by 2018 (vs. €560m)
- Reduction from key business areas:
  - streamlining of IT organisation
  - announced actions in Life and GI
  - reductions in corporate staff functions
  - discipline in project spend
- Considerable amount of non-operational expenses, that includes €121m for projects

## delta lloyd

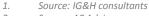
1. Restated for sale of Delta Lloyd Bank Belgium and Delta Lloyd Deutschland

2. Extraordinary pension benefit (negative past service expenses of €(29)m in 2014)

# **Continued focus on customers**



- For 5th consecutive year ranked #1 in Group Life in January 2017 IFA satisfaction survey<sup>1</sup>; strong rating in other product segments retained
- Strategic partnership with Voogd & Voogd launched to improve service in personal general insurance distribution, whilst achieving further process efficiencies at lower costs
- High adoption rate of online portal among OHRA customers and IFAs; 76% of OHRA sales completed online
- APF license received
- Sustainable business conduct underpinned by DJSI index inclusion for 3rd year running
- New Delta Lloyd ESG Fund voted best ESG fund globally<sup>2</sup>





# **Recommended offer by NN Group**

- Combination with NN Group will create a leading insurance and pension company in the Dutch market, with strong presence in Belgium and an attractive proposition in asset management and banking
  - best interest of our stakeholders
  - offer provides a certain cash premium for shareholders and also a secure future for policyholders
- Work underway to achieve regulatory and antitrust approvals
- Expected completion in Q2 2017
- Considering NN Group's offer to acquire Delta Lloyd, we have decided not to pay a final dividend for 2016



## **Progress on capital plan and cash**



9

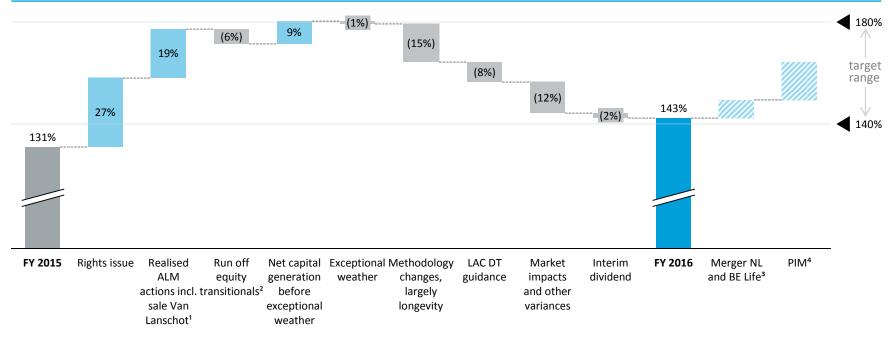
	Current status	Ongoing initiatives
Solvency ratio	<ul> <li>Announced capital plan executed</li> <li>Solvency ratio towards lower end of target range, reflecting longevity and LAC DT</li> <li>Announced capital plan executed</li> <li>FY 2015: 131% Target Range of 140-180%</li> </ul>	<ul> <li>Merger of Belgium and Dutch Life entities on hold pending offer from NN Group</li> <li>Well on track for PIM implementation by 2018</li> </ul>
Net capital generation	<ul> <li>Headwinds from derisking and low rates</li> <li>2016 cost target outperformed</li> <li>€202m<sup>1</sup> Target of €200-250m p.a. over time</li> </ul>	<ul> <li>Further action on insurance margins</li> <li>Further expense reduction</li> <li>Strategic asset allocation</li> </ul>
Cash	<ul> <li>Holding company cash structurally improved</li> <li>Strong remittances in 2016</li> <li>€510m</li> <li>vs. €(319)m at FY 2015</li> </ul>	<ul> <li>Maintain appropriate cash buffer</li> <li>Focus on refinancing senior loan due in 2017</li> </ul>

## Solvency ratio towards lower end of target range



10

#### Solvency II SF ratio development during 2016



1. Includes adverse impact of the exclusion of the risk margin benefit from the longevity hedge (-7pp); 2. Remaining equity transitionals contribute 1pp at FY 2016; 3. On hold pending NN Group offer. Pro forma estimate at FY 2016 of +7pp greater than +5pp pro forma at H1 2016 announced in October reflecting largely greater contribution from non eligible capital; 4. Based on analysis of comparable peer group during 2015, and not necessarily indicative of uplift for Delta Lloyd. Subject to regulatory approval

# Impact from longevity and LAC DT guidance



### Methodology changes, largely longevity: (15)pp

- New industry mortality table 'AG 2016'
- Aligning better to industry practice
- Update of mortality experience assumptions reflecting our own portfolio
- Mortality experience factors increasingly influenced by the effect of large buy-out contracts sold between 2008 and 2013

### LAC DT guidance: (8)pp

- LAC DT approach agreed with DNB in February 2016 for 2016 (excluding year end)
- Ongoing dialogue with DNB during the year
- DNB undertook industry review of LAC DT approaches, resulting in Q&A
- Delta Lloyd has adopted the latest guidance from Q&A per FY 2016
  - tax recovery model updated to reflect increased prudence in Q&A
  - deduction from SCR in respect of LAC DT reduced to €387m (FY 2015: €524m) representing 47% of potential maximum (FY 2015: 58%)

# **Underlying net capital generation satisfactory**



12

(€m)	Target run rate <sup>1,2</sup>	FY 2016 <sup>1</sup>
Excess spread over VA	c.160	149
Unwind UFR	c.(80)	(80)
Life new business (net of strain)	c.0	(24)
Unwind of risk margin	c.30	48
Unwind of SCR	c.80	82
Technical results	c.20 <sup>3</sup>	(3)
Total	200-250	172
Exceptional weather impact		30
Underlying net capital generation		202

- Reported net capital generation based on year start assumptions for excess spread and UFR drag
  - headwinds from investment derisking and ongoing low interest rates
  - opportunities over time from continued cost reduction, improved business performance and investments
- Actions taken this year:
  - improved life product design
  - GI underwriting and portfolio actions
  - cost reduction on track with raised ambition
  - increased mortgage allocation

1. Before market volatility and non-operational variances, net of tax and minority interest; 2. Illustrative contributions of how Delta Lloyd could achieve target over time as announced in February 2016, based on 2016 year start economics; 3. Excluding Life

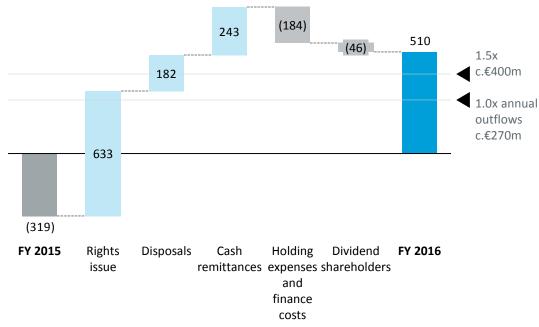


# Holding company cash structurally improved



13

### Holding company cash development (€m)

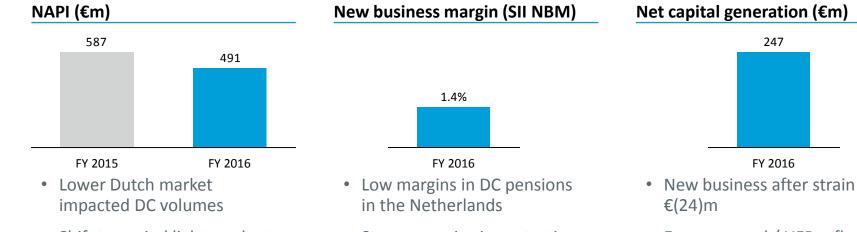


- Holding company cash is above target cash buffer of c.€400m
- Substantial disposal proceeds (e.g.
   Van Lanschot)
- Revolving Credit Facility initiated at Holding company to support LAC DT and strengthen flexibility
  - €575m senior loan due in November 2017

# Life: focused on margin improvement



14



- Shift to capital light products
- Lowered interest rate guarantees in Belgium

 Strong margins in protection in Belgium

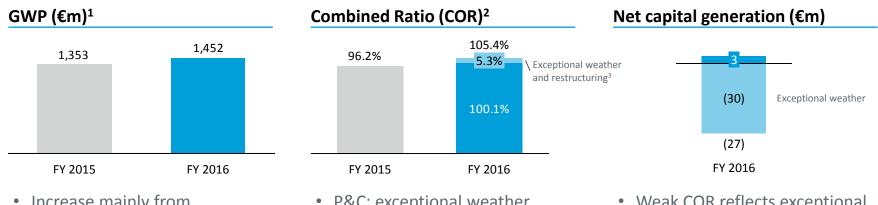


- Excess spread / UFR reflects • year start economics
- Positive experience variances ۰

## **General Insurance: impacted by exceptional weather**



15



 Increase mainly from acquisition of portfolios through authorised agents

- P&C: exceptional weather, several large fire claims and prior year impact
- Income protection: good
   performance

- Weak COR reflects exceptional weather
- SCR increase reflects premium growth

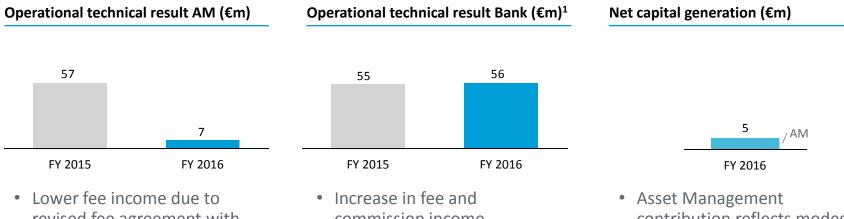
- 1. Excluding terminated and run off activities
- 2. Excluding terminated and run off activities and market interest movements
- 3. Impact exceptional weather in June (3.1pp) and restructuring (2.2pp)



## Asset Management / Bank: modest contribution



16



revised fee agreement with internal clients, net outflows and lower performance fees

commission income



Bank expected to restart • dividend in the medium term







## Focusing on capital, performance and customer

- Clear progress on management priorities capital, performance and customer
  - solvency ratio towards lower end of target range reflecting adverse longevity development and DNB guidance on LAC DT to the industry
  - action taken to improve operational performance and deliver on capital generation; result of this will become further visible in 2017
  - strong IFA and customer satisfaction scores reconfirmed
- Recommended NN Group offer in best interest of our stakeholders
  - provides a certain cash premium for shareholders and also a secure future for policyholders
  - will create a leading insurance and pension company in the Dutch market, with strong presence in Belgium and an attractive proposition in asset management and banking



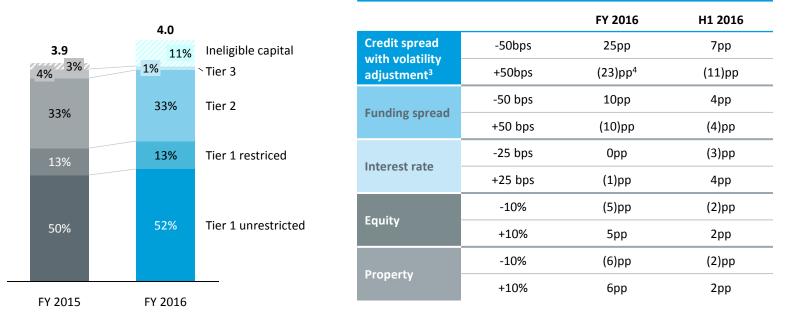


# **Capital composition and resilience**



delta lloyd

#### Own funds (Standard Formula, €bn)<sup>1</sup>



1. % of eligible capital; 2. Sensitivities exclude the impact on OFS and assume DTA recoverability and LAC DT remain unchanged; 3. Movement in VA 23bps for FY 2016 and 28 bps for HY 2016. For all credit spreads (excl. mortgages); 4. Impact on corporates  $\leq$ (132)m, (sub)sovereigns  $\leq$ (1,028)m, volatility adjustment  $\leq$ 859m and other spreads categories  $\leq$ (78)m. Increased sensitivity is mainly due to the change in the risk weighting of the model portfolio underlying the volatility adjustment

#### Solvency Ratio Sensitivities<sup>2</sup>

# **Shareholders' funds development**



#### Shareholders' funds development (€m)

IFRS shareholders' funds 1-Jan-16	2,569
Gross operational result	915
Market volatility	(295)
Other (incl. non-operational items and Amstelhuys)	(260)
Tax and MI	(129)
Net result	231
Other comprehensive income	(244)
Change in shareholders' funds (excluding rights issue)	(13)
Rights issue	629
IFRS shareholders' funds 31-Dec-16	3,185

- Revaluation of pension assets in Net result reversed by actuarial losses in Other comprehensive income
- Negative impact from methodology changes for IFRS valuation curve<sup>1</sup> and longevity provision<sup>2</sup>
- Adverse longevity development in Q4

#### Estimated breakdown market volatility (€m)

	H1 2016	H2 2016	FY 2016
Credit spread effect	658	(699) <sup>3</sup>	(41)
Own pension fund assets	369	(88)	281
Change IFRS curve <sup>1</sup>	326		326
Refinement longevity provision <sup>2</sup>	(331)		(331)
Q4 adverse longevity development		(235)	(235)
Other (incl. UFR and pull-to-par of assets)	95	(390)	(295)
Total	1,117	(1,412)	(295)

1. Change of valuation curve used for IFRS reporting from Collateralised AAA curve to Solvency II VA curve. No Solvency II impact

2. Refinement of calculation methodology to align with the expected cash flow profile used under Solvency II. No Solvency II impact

3. Consists of c.€(260)m from own risk bond portfolio and c.€(440)m from decrease in the volatility adjustment in our IFRS discount curve

# **Cash remittances**

	FY 2016		FY 2015
(€m)	Cash remittances <sup>1</sup>	SF Ratio	Cash remittances <sup>1</sup>
Delta Lloyd Leven	20	135%	60
Delta Lloyd Life Belgium	52	141%	12
Delta Lloyd Schade	57	137%	47
ABN Amro Leven	31	267%	18
ABN Amro Schade	29	208%	13
Delta Lloyd Asset Management	34		18
Delta Lloyd Bank	1	17.1% <sup>2</sup>	-
Corporate and other	19		<b>2</b> 55 <sup>3</sup>
Total	243	143%	424

1. Cash remittances include dividend and interest payments on intercompany loans

2. CET1 ratio

3. One off remittance concerning the sale of subsidiaries (Delta Lloyd Bank Belgium and Delta Lloyd Deutschland)



22

- Low remittance from Delta Lloyd Leven to support solvency
- Good contribution from Delta Lloyd Belgium
- Delta Lloyd Schade and ABN Amro Insurance remittances reflect rebase to risk appetite
- High remittances from Asset Management as a result of good performance 2015
- Increasing regulatory requirements negatively impact remittance of Delta Lloyd Bank



# **Operational result**

Operational result (€m)

	FY 2016	FY 2015
Operational Technical Result	161	230
Life	147	84
GI	(24)	65
Asset Management	7	57
Bank	56	55
Corporate & Other activities	(26)	(31)

Investment spread	754	711
Direct Yield	1,264	1,275
Cost of Liabilities	(511)	(565)
Gross operational result	915	940



23

- Life: higher expense result and positive impact model improvement<sup>1</sup>, partly offset by lower mortality result
- General Insurance: negative impact exceptional weather, several large fire claims and prior year impact
- Asset Management: lower fee income due to lower assets under management, lower performance fees and revised internal fee agreement
- Higher investment spread reflecting lower required interest

## Disclaimer

- This presentation is being supplied to you (the "recipient") solely for your information and used at the presentation held in February 2017. The information contained herein is for discussion purposes only and does not purport to contain all information that may be required to evaluate Delta Lloyd N.V. ("Delta Lloyd" or the "Company") and/or its financial position. This presentation does not constitute or form part of any offer or invitation to sell, or any solicitation of any offer to purchase or subscribe for securities of the Company (the "securities") in the United States or any other jurisdiction. It is an advertisement and not a prospectus for the purposes of the Prospectus Directive. This presentation should not be released, distributed, published, copied or reproduced in whole or in part or disclosed by the recipients and any such action may be restricted by law in certain jurisdictions.
- Certain statements contained in this presentation that are not historical facts are "forward-looking statements." Forward-looking statements are typically identified by the use of forward looking terminology such as "believes", "expects", "may", "will", "could", "should", "intends", "estimates", "plans", "assumes", "anticipates", "annualized", "goal", "target" or "aim" or the negative thereof or other variations thereof or comparable terminology, or by discussions of strategy that involve risk and uncertainties. The forward-looking statements in this presentation are based on management's beliefs and projections and on information currently available to them. These forward-looking statements are subject to a number of risks and uncertainties, many of which are beyond Delta Lloyd's control and all of which are based on management's current beliefs and expectations about future events. Forward-looking statements involve inherent risks and uncertainties and speak only as of the date they are made. Delta Lloyd undertakes no duty to and will not update any of the forward-looking statements in light of new information or future events, except to the extent required by applicable law.
- A number of important factors could cause actual results or outcomes to differ materially from those expressed in any forward-looking statement as a result of risks and uncertainties facing Delta Lloyd and its subsidiaries. Such risks, uncertainties and other important factors include, among others: (i) changes in the financial markets and general economic conditions, (ii) changes in competition from local, national and international companies, new entrants in the market and self-insurance and changes to the competitive landscape in which Delta Lloyd operates, (iii) the adoption of new, or changes to existing, laws and regulations including Solvency II, (iv) catastrophes and terrorist-related events, (v) default by third parties owing money, securities or other assets on their financial obligations, (vi) equity market losses, (vii) long- and/or short-term interest rate volatility, (viii) illiquidity of certain investment assets, (ix) flaws in underwriting assumptions, pricing and/or claims reserves, (x) the termination of or changes to relationships with principal intermediaries or partnerships, (xi) the unavailability and unaffordability of reinsurance, (xii) flaws in Delta Lloyd's underwriting, operating controls or IT systems, or a failure to prevent fraud, (xiii) a downgrade (or potential downgrade) of Delta Lloyd's credit ratings, and (xiv) the outcome of pending, threatened or future litigation or investigations, or other factors referred to in this presentation. Please refer to the Annual Report for the year ended December 31, 2015 for a description of certain important factors, risks and uncertainties that may affect Delta Lloyd's businesses. Should one or more of these risks or uncertainties materialise, or should any underlying assumptions prove to be incorrect, Delta Lloyd's actual financial conditions or results of operations could differ materially from those described herein as anticipated, believed, estimated or expected. No statement in this presentation is intended to be nor may be construed

## Disclaimer

- This presentation contains figures over the full year 2016 for Delta Lloyd, inclusive of Delta Lloyd Levensverzekering, Delta Lloyd Schadeverzekering, ABN AMRO Verzekeringen, Delta Lloyd Life Belgium, Delta Lloyd Asset Management and Delta Lloyd Bank Netherlands. These figures in this presentation have not been audited. They have been partly taken from the full year 2016 financial supplement to the press release, and partly from internal management information reports.
- No reliance may be placed for any purposes whatsoever on the information contained in this presentation or on its completeness. No representation or warranty, express or implied, is given by or on behalf of the Company or its subsidiary undertakings, affiliates, respective agents or advisers or any of such persons' affiliates, directors, officers or employees or any other person as so to the fairness, accuracy, completeness or verification of the information or the opinions contained in this presentation and no liability is accepted for any such information or opinions. Persons receiving this document will make all trading and investment decisions in reliance on their own judgement and not in reliance on the information.



www.deltalloyd.com ir@deltalloyd.nl +31 20 594 9693