NN Group N.V. 2021 Solvency and Financial Condition Report



Solvency and Financial

Condition Report

| Summary | 2 | |
|--|----|--|
| A. Business and performance | 6 | |
| B. System of governance | 10 | |
| C. Risk profile | 17 | |
| D. Valuation for Solvency purposes | 19 | |
| E. Capital management | 28 | |
| Appendix: Quantitative Reporting Templates | 39 | |
| | | |

tem of rernance Valuation for Solvency purp

apital 1anagement

Summary

NN Group's approach to the Solvency and Financial Condition Report

This Solvency and Financial Condition Report ('SFCR') provides public quantitative and qualitative disclosures for NN Group N.V. ('NN Group') on Solvency II as required by the Solvency II legislation. NN Group already discloses most of the information that is required to be included in the SFCR in its 2021 Annual Report ('Annual Report'). In order to ensure the most transparent and user-friendly approach, the information that is already included in the Annual Report (including the Consolidated annual accounts) is not duplicated in this SFCR. Therefore, this SFCR is prepared as a supplement to NN Group's Annual Report. It includes all information required to be disclosed in the SFCR, either through a specific reference to the Annual Report or as supplemental information.

As required by the Delegated Regulation (EU) 2015/35/Annex XX 'Structure of the Solvency and Financial Condition Report and Regular Supervisory Report', this SFCR follows the required standard chapter layout. The subjects addressed are based on:

1) Directive 2009/138/EC/ and (amended) Directive 2014/51/EU section 3 – Public Disclosures (articles 51-56);

2) Delegated Regulation (EU) 2015/35 and (amended) Delegated Regulation (EU) 2016/467 and 2019/981 chapter XII Public Disclosures - section 1 'Solvency and financial condition report: structure and contents' (articles 290-298) and chapter V 'Public Disclosures - section 1 'Group solvency and financial condition report' (articles 359-364); and

3) 'Guidelines on reporting and public disclosure' (EIOPA-BoS-15/109) as issued by the European Insurance and Occupational Pensions Authority (EIOPA).

NN Group is required to submit the so-called Quantitative Reporting Templates ('QRTs') to its supervisor Dutch Central Bank ('DNB'). A subset of these QRTs, which are required to be publicly disclosed and which provide quantitative information in accordance with Solvency II as at 31 December 2021, are included in the appendix to this SFCR.

The amounts disclosed in this SFCR are, consistent with the amounts in the Annual Report, in millions of euros unless stated otherwise. To comply with the Solvency II legislation, the amounts in the QRTs are in thousands of euros.

The Solvency ratio, as well as the amounts disclosed in this SFCR are not final until filed with the regulators.

Chapter A 'Business and performance' describes the overall business profile and structure of NN Group. It also provides insight into the underwriting and investment performance of NN Group. Chapter B 'System of governance' explains the organisational governance structure and looks into the role and execution of key Solvency II functions. Chapter C 'Risk profile' analyses NN Group's exposure to financial and non-financial risks and explains the risk mitigation techniques in place. Chapter D 'Valuation for group Solvency purposes' elaborates on the differences in presentation and measurement of balance sheet elements between Solvency II and International Financial Reporting Standards ('IFRS'). Chapter E 'Capital management' discusses the composition of Available and Eligible Own Funds and the calculation of the Solvency Capital Requirement ('SCR').

Covid-19 pandemic

Since early 2020, the spread of the Covid-19 pandemic is causing significant disruption to society and the world-wide economy, impacting NN Group, its employees, its customers and its suppliers. Financial markets have been severely impacted by significant volatility in interest rates, equity prices and spreads and the world-wide economy has been significantly impacted as well. Governments and central banks worldwide are responding to this crisis with aid packages and further supporting measures. NN Group is constantly monitoring the developments and the (potential) impact on NN Group. The most significant risks that NN Group is facing in this context are related to the financial markets (including interest rates, inflation, equity prices and spreads), insurance risk (including mortality and policyholder behaviour) and operational risk (continuity of business processes). Note 52 'Risk management' includes extensive disclosure on the exposure to such risks and the risk management thereof.

The Covid-19 pandemic, and the related impact on the financial markets, impacted the financial reporting of NN Group mainly through additional uncertainties in the determination of the fair value of illiquid assets, including real estate investments and private equity investments. NN Group uses quarterly appraisals by external valuers as main input for the determination of fair value of its real estate investments. During 2020 uncertainties in the environment have led to the inclusion of 'material valuation uncertainty' clauses in certain external valuation reports. Such clauses do not imply that the valuation cannot be relied upon, but are used to indicate that – in the extraordinary circumstances – less certainty can be attached to valuations than would otherwise be the case.

In 2021, the Covid-19 pandemic continued, but the impact on NN Group's financial reporting in 2021 was limited. While real estate valuations remain complex and uncertain, the specific valuation uncertainty clauses were no longer included in real estate appraisals by external appraisers in the valuations and there were no significant impairments (including debt and equity securities, loans and intangible assets). Furthermore, there was no significant impact from the Covid-19 pandemic on the technical provisions for Life insurance contracts. For Non-life disability insurance contracts there are both direct effects from insureds being affected by Covid-19 as well as indirect effects from longer disability as treatment is postponed. For specific portfolios this may lead to increased claims; however, the observed and expected financial impact for NN Group is not significant. Covid-19 contributed positively to the favourable claims development in P&C. NN Bank offered postponements of interest and/or principal payments on an individual basis to retail borrowers who face temporary payment difficulties on their mortgage loans or consumer loans. The number of cases is limited and the financial impact for NN Group was not significant.

NN Group has established a business continuity plan to help ensure the continuity of its businesses, the well-being of its staff and its capability to support its customers, whilst maintaining financial and operational resilience.

Other material changes and events in 2021

em of ernance Valuation for Solvency purpo

Capital managemen[:]

Summary continued

During 2021, NN Group has entered into the following transactions:

- In February 2021, NN Group announced that it has reached an agreement with KBC Group N.V. (KBC) to sell its Bulgarian operations for a total consideration of EUR 78 million to KBC's Bulgarian insurance business DZI. The transaction closed in July 2021.
- In February 2021, NN Group announced an open market share buyback programme for an amount of EUR 250 million within 12 months, that commenced on 1 March 2021. This share buyback was executed by independent financial intermediaries under an open market share buyback programme which was completed on 17 February 2022.
- In July 2021, NN Group announced to acquire MetLife's businesses in Poland and Greece for a consideration of EUR 584 million. This is in line
 with the strategy to consolidate NN Group's leading positions in attractive growth markets in which NN is already active. In January 2022 the
 acquisition of MetLife Greece was completed. The acquisition of MetLife Poland is expected to be completed in 2022.
- In August 2021, NN Group announced that it had reached an agreement to sell its asset management activities executed by NN Investment Partners (NNIP) to Goldman Sachs for total cash proceeds of EUR 1.7 billion. Closing of the transaction is subject to customary conditions, and is expected to take place in the first half of 2022.
- In 2021 NN Group announced that it had reached an agreement to acquire a 70% stake in Dutch insurance broker and service provider Heinenoord, for a total consideration of EUR 179 million. In addition, NN Group refinanced the outstanding debt granted to Heinenoord for an amount of EUR 129 million. Furthermore, the agreement includes an option structure to acquire the remaining 30% of shares within four years following the closing of the transaction. The acquisition closed in October 2021 and was accounted for in 2021. There are no other assets and liabilities in the balance sheet of Heinenoord that are significant to NN Group. Heinenoord is part of the segment Netherlands Non-life.
- In November 2021, NN Group's subsidiary NN Insurance Belgium sold a closed book life portfolio to Athora Belgium. The closed book portfolio, comprising life insurance policies that are no longer being sold, reflect approximately EUR 3.3 billion of assets and liabilities. The agreement has no impact on the services and guarantees that NN Group provides to its policyholders. The transaction is subject to customary conditions, including obtaining the necessary regulatory and competition clearances and consultation of the NN Belgium works council. Closing of the transaction is expected by mid-2022.
- In December 2021, NN Group entered into a reinsurance agreement to reinsure the full longevity risk associated with in total approximately EUR 4 billion of pension liabilities in NN Group in the Netherlands. This reinsurance reduces NN Group's exposure to longevity risk and, consequently, the required capital under Solvency II. The risk transfer for this contract is effective as of 31 December 2021 and will continue until the relevant portfolio has run off.

Eligible Own Funds

Solvency II requires to hold Eligible Own Funds for covering the Solvency Capital Requirement. The Eligible Own Funds are classified in three tiers depending on whether the own funds items are available to absorb losses on a going concern basis and/or in the case of winding-up as prescribed in the Solvency II Legislation. Tier 1 Own Funds items are the highest grade capital and Tier 3 Own Funds are the lowest grade capital.

Eligible Own Funds

| In EUR million | 2021 | 2020 |
|--------------------------------------|--------|--------|
| Tier 1 (restricted and unrestricted) | 17,572 | 16,726 |
| Tier 2 | 2,507 | 2,569 |
| Tier 3 | 848 | 733 |
| Total Eligible Own Funds | 20,927 | 20,028 |

Eligible Own Funds increased from EUR 20,028 million at 31 December 2020 to EUR 20,927 million at 31 December 2021 mainly driven by operating capital generation and favourable market impacts, partly offset by capital flows to shareholders. Market impacts mainly reflect the positive impact of credit spreads tightening and real estate revaluations.

Solvency Capital Requirement

The Solvency Capital Requirement is based on NN Group's Partial Internal Model. This comprises Internal Model calculation for NN Life, NN Non-life, NN Re and the main holding companies owned by NN Group N.V., and Standard Formula calculation for ABN AMRO Life and ABN AMRO Non-life, NN Insurance Services and the European international insurance entities of NN Group and operational risk SCR. The capital requirements of non-solvency II entities, in particular NN Life Japan, Pension Funds, NN Investment Partners and NN Bank were calculated using local sectoral rules.

| Business and | performance | | | n | ρ | S | | n | |
|--------------|-----------------|--|--|---|---|---|---|---|---|
| | porformanco | | | | | ~ | ~ | | ~ |

Valuation for Solvency purpos

nanagement

Summary continued

Solvency Capital Requirement

| contentry capital negative for | | |
|-------------------------------------|--------|--------|
| In EUR million | 2021 | 2020 |
| Market Risk | 7,397 | 5,493 |
| Counterparty Default Risk | 200 | 315 |
| Non-Market Risk | 5,903 | 6,933 |
| Total BSCR (before diversification) | 13,500 | 12,741 |
| Diversification | -3,603 | -3,102 |
| Total BSCR (after diversification) | 9,897 | 9,639 |
| | | |
| Operational Risk | 711 | 758 |
| LACDT | -2,225 | -2,225 |
| Transitional Capital Lock-In | 116 | 0 |
| Other | 7 | -6 |
| Solvency II entities SCR | 8,506 | 8,166 |
| Non Solvency II entities | 1,334 | 1,368 |
| Total SCR | 9,840 | 9,534 |

The Solvency Capital Requirement of NN Group increased to EUR 9,840 million from EUR 9,534 million at 31 December 2020 mainly as a result of model and assumption changes, as well as the impact of changes in the asset portfolio.

On 31 December 2020, Nationale-Nederlanden Schadeverzekering Maatschappij N.V. (NN Schade) entered into a legal merger with VIVAT Schadeverzekeringen N.V. (VIVAT Non-life). As a result, VIVAT Non-life ceased to exist as a separate legal entity and NN Schade assumed all assets and liabilities of VIVAT Non-life under universal title of succession. NN Non-life is in the process of expanding its Partial Internal Model (NN PIM) to include the former VIVAT Non-life business. Prior to the formal completion thereof, NN Schade calculates the SCR for the merged entity using the NN PIM including a Transitional Capital Lock-In (TCLI). The TCLI amounts to EUR 116 million and resembles the impact of reporting the former VIVAT Non-life business on the Solvency II standard formula versus the NN PIM. Once the inclusion of the former Vivat Non-life business in the NN PIM is formally approved, the TCLI will cease to exist.

NN Group's Solvency II ratio

The Solvency II ratio of NN Group increased to 213% at the end of 2021 from 210% at the end of 2020. The increase mainly reflects operating capital generation and favourable market impacts. This was partly offset by other movements including the impact of model and assumption changes and asset portfolio changes, capital flows to shareholders as well as the impact of UFR reduction from 3.75% to 3.60%. Market impacts mainly reflect the positive impact of credit spreads tightening and real estate revaluations.

The following table presents the Solvency II ratio of NN Group at year-end 2021 (and reported at year-end 2020):

| Solvency II ratio | | |
|------------------------------------|--------|--------|
| In EUR million | 2021 | 2020 |
| Eligible Own Funds (EOF) | 20,927 | 20,028 |
| Minimum Capital Requirement (MCR) | 4,204 | 4,096 |
| Solvency Capital Requirement (SCR) | 9,840 | 9,534 |
| Surplus | 11,087 | 10,494 |
| Ratio (%) (EOF/SCR) | 213% | 210% |

Contract boundaries for individual disability contracts

In 2021, the DNB issued further guidance related to the treatment of contract boundaries for individual disability contracts. NN Group intends to reflect the consequence of this guidance in the solvency calculations of NN Schade in the first half of 2022, which is expected to have an impact of approximately -2%-points on the Solvency II ratio of NN Group.

Impact of long term guarantees and transitional measures

The quantification of the impact of changing the volatility adjustment to zero, the transitional measures on technical provisions and the transitional measures on interest rates on NN Group's Solvency capital ratio - represented by an adjustment on the amount of technical provisions, the SCR, the Basic Own Funds and the Eligible Own Funds, is included in the paragraph 'Matching and volatility adjustment, transitional measures and transitional risk-free interest rate term structure' in Section D.2 of this SFCR and QRT S.22.01.22 'Impact of long term guarantees and transitional measures' in the Appendix.

Valuation for Solvency pur Capital management

Summary continued

Subsequent events

ABN AMRO life insurance subsidiary

In February 2022 NN Group, ABN AMRO Bank and their joint venture ABN AMRO Verzekeringen announced that they have reached an agreement to sell the life insurance subsidiary of ABN AMRO Verzekeringen to Nationale-Nederlanden Levensverzekering Maatschappij N.V. (NN Life). ABN AMRO Verzekeringen is a joint venture between NN Group (51%) and ABN AMRO Bank (49%). The life insurance subsidiary of ABN AMRO Verzekeringen is already consolidated by NN Group and, therefore, this transaction will not have significant impact on NN Group.

Share buyback programmes

In February 2022 NN Group announced that it will execute an open market share buyback programme for an amount of EUR 250 million. The programme will be executed within 12 months and commenced on 1 March 2022. NN Group also announced in February that it will execute an additional open market share buyback programme for an amount of EUR 750 million after completion of the sale of NN IP. This intended additional share buyback programme is expected to be completed before 1 March 2023. Both share buybacks will be deducted in full from Solvency II Own Funds in the first half of 2022 and are estimated to reduce NN Group's Solvency II ratio by approximately 10%-points.

profile

Valuation for Solvency purp Capital nanagement

Business and performance

A. Business and performance

Introduction

This chapter of the SFCR contains general information on NN Group, a simplified organisational structure, the scope of entities in Solvency II reporting and NN Group's financial performance over 2021.

A.1 Business

General Reference is made to the section 'Corporate governance' of the 2021 Annual Report for the legal form of NN Group and its legal structure.

The supervisory authority responsible for financial supervision of NN Group: Dutch Central Bank Spaklerweg 4 1096 BA Amsterdam The Netherlands

The contact details of NN Group's external auditor are: Drs. D. (Dick) Korf RA KPMG Accountants N.V. Laan van Langerhuize 1 1186 DS Amstelveen The Netherlands

Information on the appointment of the external auditor is included in the section 'Other information - External assurance' in the 2021 Annual Report of NN Group.

Qualifying holdings

A 'qualifying' holding is a direct or indirect holding in NN Group which represents 10% or more of the capital or of the voting rights or which makes it possible to exercise a significant influence over the management of that undertaking. As at 31 December 2021, there were no holders of qualifying holdings in NN Group.

Material lines of business and related undertakings

Reference is made to Note 33 'Segments' and Note 34 'Principal subsidiaries and geographical information' in the 2021 Consolidated annual accounts and the Annual Report for more information on the material lines of business and geographical areas of NN Group.

For information on any significant business events or other events that have occurred over the reporting period reference is made to the section 'Our strategy and performance' in the 2021 Annual Report.

Reference is made to Note 34 'Principal subsidiaries and geographical information' in the 2021 Consolidated annual accounts for a list of material related undertakings and a description of the legal structure of NN Group. Reference is made to the section 'Corporate governance' of the 2021 Annual Report for information on the governance and organisational structure of NN Group.

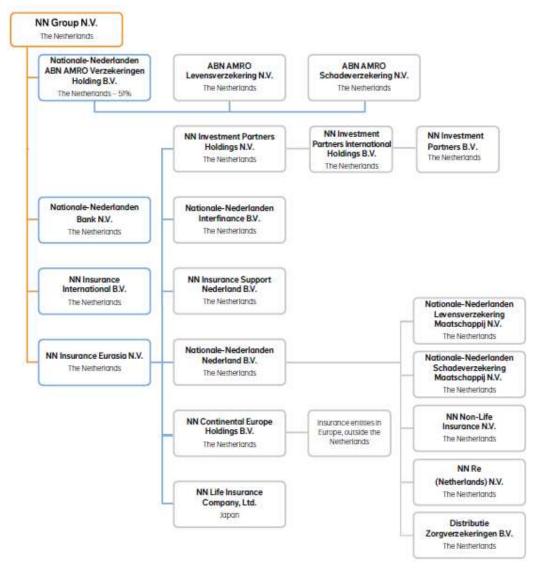
| Business and |
|--------------|
| performance |

Valuation for Solvency purpo Capital nanagement

Business and performance continued

Simplified group structure

The simplified group structure as at 31 December 2021 is as follows:



Reference is made

to QRT S.32.01.22 'Undertakings in the scope of the group' in the Appendix for more details on the undertakings in the scope of the group.

Material differences between the scope of the group used for the consolidated financial statements and the scope for the consolidated data in Solvency II

Basis of consolidation for financial (IFRS) reporting

NN Group comprises NN Group N.V. and all its subsidiaries. The Consolidated annual accounts of NN Group comprise the accounts of NN Group N.V. and all entities over which NN Group has control. NN Group has control over an entity when NN Group is exposed to, or has rights to, variable returns from its involvement with the entity and has the ability to affect those returns through its power over the entity. The assessment of control is based on the substance of the relationship between NN Group and the entity and considers existing and potential voting rights that are substantive. For a right to be substantive, the holder must have the practical ability to exercise that right.

For interests in investment entities, the existence of control is determined taking into account both NN Group's financial interests for own risk and its role as asset manager. Financial interests for risk of policyholders are not taken into account when the policyholders decide on the investment allocations of their insurance policies (i.e. the policyholder has the 'power') and assume all risks and benefits of these investments (i.e. the policyholder assumes the variable returns).

The results of the operations and the net assets of subsidiaries are included in the profit and loss account and the balance sheet from the date control is obtained until the date control is lost. Minority interests are initially measured at their proportionate share of the subsidiaries' identifiable net assets at the date of acquisition. On disposal, the difference between the sales proceeds, net of directly attributable transaction costs, and the net assets is included in net result.

Valuation for Solvency purpo Capital management

Business and performance continued

A subsidiary which NN Group has agreed to sell but is still legally owned by NN Group may still be controlled by NN Group at the balance sheet date and, therefore, still be included in the consolidation. Such a subsidiary may be presented as held for sale if certain conditions are met.

All intercompany transactions, balances and unrealised gains and losses on transactions between group companies are eliminated. Where necessary, the accounting policies used by subsidiaries are changed to ensure consistency with NN Group policies. In general, the reporting dates of subsidiaries are the same as the reporting date of NN Group N.V.

A list of principal subsidiaries is included in Note 34 'Principal subsidiaries and geographical information'.

NN Group owns 51% of the shares of Nationale-Nederlanden ABN AMRO Verzekeringen Holding B.V. (ABN AMRO Verzekeringen). ABN AMRO Verzekeringen is fully consolidated by NN Group, with a minority interest recognised of 49%. At 31 December 2021, the minority interest relating to ABN AMRO Verzekeringen recognised in equity was EUR 245 million (2020: EUR 259 million). Further reference is made to chapter E of this SFCR and Note 14 'Equity' in the 2021 Consolidated annual accounts.

Basis of consolidation for Solvency II reporting

For Solvency II reporting, NN Group makes a distinction in the treatment of the following groups of entities:

- Solvency II entities: These are all life, non-life and reinsurance entities that are located within the European Economic Area ('EEA'). These
 entities are subject to the Solvency II legislation for both solo and Group reporting. The accounting and consolidation-based method, similar
 to the IFRS consolidation method, is used to consolidate Solvency II entities over which NN Group has control. Solvency II entities are
 consolidated line-by-line in the Solvency II balance sheet whereas intra-group transactions between Solvency II entities have been
 eliminated.
- Non-Solvency II entities are entities controlled by NN Group that are other financial sector entities or are (re)insurance entities outside the EEA. These entities are not consolidated in the Solvency II balance sheet, but recognised as participations in the Solvency II balance sheet of NN Group. Intercompany transactions with Non-Solvency II entities are not eliminated. Their participation value and their contribution to the Group capital requirement are based on local sectoral rules. Intercompany transactions which lead to Own Funds creation at Group level are corrected. NN Group recognises the following types of non-Solvency II entities:
- Other financial sector entities, including Institutions for Occupational Retirement Provision: pension funds in Central Europe, asset management activities and NN Bank.
- Non-EEA insurance entities on equivalence basis: NN Group makes use of the deduction and aggregation ('D&A') method for NN Life Japan, following the granting of provisional equivalence of Japan by the European Commission.

NN Group is designated by DNB as a mixed financial holding company, also known as a Financial Conglomerate and, as such, NN Group is required to include NN Bank in the calculation of its Solvency II ratio.

ABN AMRO Verzekeringen, which is 51% owned by NN Group, is fully consolidated in the Solvency II balance sheet and 100% included in both Basic Own Funds and the SCR. The 49% minority interest in the excess of Own Funds over the SCR is excluded from the Eligible Own Funds of NN Group as required by the Delegated Regulation (EU) 2015/35/article 330 (4) and Guideline 14 'Treatment of minority interests for covering the group solvency capital requirement'.

Main difference in consolidation basis for Solvency II and IFRS reporting

For Solvency II reporting, non-Solvency II entities are not consolidated line-by-line while they are for IFRS reporting.

Relevant operations and transactions within the group

In the normal course of business, NN Group entities enter into various transactions with entities within the consolidated Group. These are described in chapter B.7 'Outsourcing'. In addition to the regular funding of the subsidiaries of NN Group, the central cash pooling activities for the Dutch subsidiaries by NN Group and the intra-group outsourcing arrangements, various intra-group transactions occurred in 2021 in the normal course of business.

A.2 Underwriting Performance (see A.3 below)

A.3 Investment Performance

NN Group's operating result is analysed through a margin analysis, which includes the investment margin (investment performance), fees and premium-based revenues and the technical margin (underwriting performance). For information on underwriting and investment performance per material line of business, reference is made to the section 'Our strategy and performance' in the 2021 Annual Report and Note 33 'Segments' in the 2021 Consolidated annual accounts of NN Group. For the underwriting performance of entities in scope of Solvency II, reference is made to QRT S.05.01.02 'Premiums, claims and expenses by line of business' and QRT S.05.02.01 'Premiums, claims and expenses by country' in the Appendix.

Further reference is made to Note 23 'Investment income' in the 2021 Consolidated annual accounts of NN Group for information on income and expenses arising from investments by asset class and the components of such income and expenses.

Gains and losses on investments recognised directly in equity are disclosed in Note 14 'Equity'- revaluation reserve and in the Consolidated statement of comprehensive income in the 2021 Consolidated annual accounts of NN Group.

| Business and | |
|--------------|--|
| performance | |

Valuation for Solvency purp Capital nanagement

Business and performance continued

Information on investment in securitisations is included in Note 47 'Structured entities' in the 2021 Consolidated annual accounts of NN Group. Most of the investments in securitisations issued by third parties relate to debt instruments of structured entities regarding asset-backed securities, classified as loans or available for sale investments. Further reference is made to Note 5 'Available-for-sale investments' in the 2021 Consolidated annual accounts of NN Group for more information on these investments in structured entities.

A.4 Performance of other activities

Other material income and expenses incurred over 2021 are disclosed in notes 22-30 and the section 'Our strategy and performance' in the 2021 Annual Report of NN Group.

A.5 Any other information

Reference is made to the section 'Our strategy and performance' in the 2021 Annual Report of NN Group for any other material information regarding the business and performance of NN Group.

Valuation fo

Capital nanagement

System of governance

B. System of governance

Introduction

This chapter of the SFCR contains information on the system of the governance of NN Group in addition to governance information included in the NN Group 2021 Annual Report. The additional information includes relevant committees of the Executive Board, a description of the main roles and responsibilities of the Key Functions and NN Group's approach to the 'fit and proper' requirements and Own Risk and Solvency Assessment.

B.1 General information on the system of governance

This chapter describes the structure of the committees, and explains the responsibilities, members and interdependencies of each committee. This chapter sets out the governance and control framework effective in 2021.

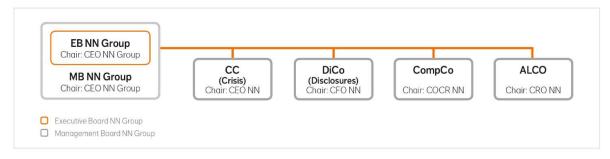
Structure of governance and changes in system of governance

For a description of the structure of NN Group's administrative, management and supervisory body, reference is made to the Corporate Governance section and the Report of the Supervisory Board, both included in the NN Group 2021 Annual Report and to the NN Group website: https://www.nn-group.com/our-company/corporate-governance.htm. These sources also describe the main roles and responsibilities of these bodies, provide a brief description of the segregation of responsibilities within these bodies and describe their relevant committees.

EB committees

The Executive Board ('EB') of NN Group has entrusted the Management Board ('MB') of NN Group with the day-to-day management of NN Group and the overall strategic direction of NN Group. The Executive Board has established four committees: Crisis, Disclosure, Compensation and Asset and Liability Committee.

The respective charters of each committee explain the responsibilities, memberships(s) and interdependencies of each committee.



Crisis Committee

The main scope and responsibility of the Crisis Committee ('CC') is handling financial and non-financial crisis situations as defined by the MB of NN Group. The Crisis Committee meets on an ad-hoc basis, but at least twice per year. The Crisis Committee is chaired by the Chief Executive Officer ('CEO') of NN Group.

Disclosure Committee

Among the Disclosure Committee's ('DiCo') responsibilities is to advise the EB on regular disclosures. Regular disclosures relate to the publication of NN Group's semi- and annual financial results. The Disclosure Committee meets at least twice per year, before the publication of the semi- and annual results of NN Group. The Disclosure Committee can also be convened on an ad-hoc basis in order to decide on issues relating to (the publication of) inside information. The Disclosure Committee is chaired by the Chief Financial Officer ('CFO') of NN Group.

Compensation Committee

The Compensation Committee ('CompCo') is responsible for reviewing and pre-approving remuneration proposals for identified staff and high earners as defined in the NN Group Remuneration Framework and reviewing and approving remuneration proposals in the annual pay review for identified staff and high earners. The CompCo is also responsible for setting, monitoring and reviewing the total spend on discretionary variable remuneration within NN Group and reviewing the design and operation of the Remuneration Framework. The Compensation Committee is chaired by the Chief Organisation & Corporate Relations ('COCR') of NN Group.

Asset and Liability Committee

The NN Group Asset and Liability Committee ('ALCO') oversees the activities and market risks related to investments and the matching of assets and liabilities at NN Group level. The NN Group ALCO has decision making authorities that are delegated from the NN Group Management Board. Investment decisions are taken by the local ALCO / Management Board. For major business units the Strategic Asset Allocation and the interest rate risk policy must be approved by the NN Group ALCO. The local ALCO and/or Management Board remain responsible for these decisions. For this reason, the NN Group ALCO can only approve or decline proposals and request amendments. The local ALCO and/or Management Boards are required to inform the NN Group ALCO about any deviations from the requested amendments including a justification of their decision. The Asset and Liability Committee is chaired by the Chief Risk Officer ('CRO') of NN Group.

System of governance

Valuation fo

Capital nanagement

System of governance continued

Roles and responsibilities of Key Functions

NN Group has organised the Solvency II Key Functions in accordance with the applicable Solvency II regulations. All Solvency II Key Function holders within NN Group have passed the applicable fit and proper test. All the Solvency II Key Functions are able to carry out their duties objectively and free from undue influence, and do not simultaneously perform conflicting activities. They all have been given an appropriate standing in the organisation and can report relevant findings directly to the relevant Board(s).

Risk Management Function

The Risk Management Function is a Solvency II Key Function within NN Group.

Role

Within the Management Board, the CRO is entrusted with the day-to-day execution of the Risk Management Function, while the Legal Function and Compliance Function fall within the responsibility of the General Counsel.

The NN Group CRO steers an independent risk organisation which supports the first line in their decision-making with sufficient countervailing power to prevent excessive risk taking. The NN Group CRO is also responsible for the organisation of Group Risk at Head Office level. Each business unit has its own CRO, who reports hierarchically to the business unit CEO, and has a functional line to the NN Group CRO. The NN Group CRO must ensure that both the Management Board and the Supervisory Board are at all times informed of, and understand the material risks to which NN Group is exposed.

Responsibilities

Within NN Group the Risk Management Function is entrusted with the execution of the following tasks:

- \cdot Setting and monitoring compliance with NN Group's overall risk policies issued by the Risk Management Function
- · Formulating NN Group's risk management strategy and ensuring that it is implemented throughout NN Group
- \cdot Supervising the operation of NN Group's risk management and business control systems
- $\cdot~$ Reporting of NN Group's risks, as well as the processes and internal controls
- Making risk management decisions with regard to matters which may have an impact on the financial results of NN Group or its reputation,
 without limiting the responsibility of each individual member of the Management Poord is relation to rick management.
- without limiting the responsibility of each individual member of the Management Board in relation to risk management
- \cdot Sharing best practices across NN Group

Group Risk supports the NN Group CRO in the execution of his duties and responsibilities. To ensure solid understanding, oversight, and support to the international business units, the NN Group CRO is supported by a dedicated by CRO International and a CRO International Organisation department at Group level. Risk governance and frameworks, as well as internal and external risk reporting, is supported by the Enterprise Risk Management (ERM) team, which team also covers Operational Risk Management and IT Risk Management. The newly established Risk Models & Analytics team takes care of the coordination, implementation and operation of NN Group's Partial Internal Model. A specialised ALM & Investment Risk Management team provides extra emphasis to the management of those risk types.

Compliance Function

The Compliance Function is a Solvency II Key Function within NN Group.

Role

To effectively manage business conduct risk, NN Group has an independent Compliance Function headed by a Chief Compliance Officer who has a direct reporting line to the General Counsel and Management Board member. The Compliance Function is positioned independently from the business it supervises. This independent position is, amongst others, warranted by independent reporting, unrestricted access to senior management as well as structural, periodic meetings of the Chief Compliance Officer with the CEO and the Chairman of the Risk Committee of the Supervisory Board.

Responsibilities

Within NN Group's broader risk framework, the purpose of the Compliance Function is to:

- · Understand and advocate rules, regulations and laws for the effective management of risks in scope of the compliance function
- Proactively work with and advise the business to manage business conduct and product suitability risk throughout NN Group's products' life cycle and the business' activities to meet stakeholder expectations
- Develop and enhance tools to strengthen the three lines of defence to detect, communicate, manage and to report on business conduct risks
- Support NN Group's strategy by establishing clear roles and responsibilities to help embed good compliance practices throughout the business by using a risk-based approach to align business outcomes with NN Group's risk appetite
- Deepen the culture of compliance by partnering with the business to increase the culture of trust, accountability, transparency and integrity in evaluating, managing and in reporting on business conduct risk
- Developing and maintaining a framework to support the first line in adhering to material laws and regulations which is aligned with NN Group's Risk & Control framework
- · Monitor that management and employees act in accordance with NN Group's policies and standards in scope of the function, as well as relevant material laws and regulation

At the business unit level, management establishes and maintains a Compliance Function and appoints a Local Compliance Officer (LCO). The LCO hierarchically reports in principle to the CEO.

The LCOs have a functional reporting line to the Chief Compliance Officer.

Valuation fo

Capital nanagement

System of governance continued

Internal Audit Function

The Internal Audit Function is also a Solvency II Key Function within NN Group. For a description of this function, its role and responsibilities, and implementation in the NN Group structure, reference is made to section B.5.

Actuarial Function

The Actuarial Function is also a Solvency II Key Function within NN Group. For a description of this function, its role and responsibilities, and implementation in the NN Group structure, reference is made to section B.6.

Remuneration

NN Group has an overall remuneration policy described in the NN Group Remuneration Framework, which provides for reward guidelines and principles for all country and business unit remuneration policies within NN Group. NN Group aims to apply a clear and transparent remuneration policy that is adequate to attract and retain expert leaders, senior staff and other highly qualified employees. The remuneration policy is also designed to support NN Group's employees to act with integrity and to carefully balance the interests of NN Group's stakeholders, including the future of NN Group's clients and of the company. Reference is made to the Remuneration report as part of the 2021 Annual Report and Note 28 'Staff expenses' as disclosed in the 2021 Consolidated annual accounts of NN Group for information on the remuneration policy and practices regarding administrative, management and supervisory bodies and employees.

Transactions with related parties

Reference is made to Note 48 'Related parties' and Note 49 'Key management personnel compensation' in the 2021 Consolidated annual accounts of NN Group for information about material transactions during the reporting period. Section B.7 in this SFCR contains more information on intra-group outsourcing arrangements. Transactions with people who exercise a significant influence on NN Group and with members of the Management Board, Executive Board and Supervisory Board are disclosed in Note 49 'Key management personnel compensation' in the 2021 Consolidated annual accounts of NN Group.

Adequacy of system of governance

A description of the main characteristics of the system of governance and risk management and control systems of NN Group and its subsidiaries is disclosed in Note 52 'Risk management' to the Consolidated annual accounts. The sections 'Report of the Supervisory Board' and 'Corporate Governance' in the NN Group Annual Report render account of the main activities and changes that occurred during the financial year. NN Group's risk management and internal control system is aligned with the nature, scale and complexity of the organisation. Elements of both NN Group's system of governance and risk management and control systems are regularly reviewed, and adapted when necessary, to ensure they are appropriate for the organisation.

Consistent use of risk management, internal control systems and reporting procedures

Reference is made to Note 52 'Risk management' in the 2021 Consolidated annual accounts of NN Group for a description of how the risk management and internal control systems and reporting procedures are implemented consistently throughout the Group.

Own Risk and Solvency Assessment (ORSA) at group and entity level

NN Group did not make use of the option provided for in the third subparagraph of Article 246(4) of Directive 2009/138/EC to conduct the Own Risk and Solvency Assessments at the level of the group and at the level of any subsidiary in the group simultaneously. The assessment is done by each regulated insurance entity separately. NN Group performs its own ORSA, taking into account outcomes of local assessments where relevant and necessary.

B.2 Fit and proper requirements

For a description of NN Group's specific requirements concerning skills, knowledge and expertise applicable to the people who manage NN Group, reference is made to the Profile of the Executive Board and Management Board, included in Annex 2 to both the Charter of the Executive Board of NN Group, and the Charter of the Management Board of NN Group, which charters are available on the NN Group website: https://www.nn-group.com/our-company/corporate-governance.htm.

As stated in article 1.3(f) of the Charter of the Nomination and Corporate Governance Committee of the Supervisory Board of NN Group, this Committee shall at least annually review, assess and report its findings to and recommend any actions to be taken by the Supervisory Board regarding the Profile of the Executive Board and Management Board.

Requirements concerning skills, knowledge and expertise applicable to people who have other Key Functions, are included in the respective job profiles.

Various NN Group policies and charters include provisions aiming to ensure that the people who effectively manage NN Group and the people fulfilling Key Functions are fit and proper. During recruitment all candidates must have the professional qualifications, knowledge and experience that are required for sound and prudent management ('fit') and be of good reputation and have integrity ('proper'). In an early stage of the hiring process, an approval request is put forward to the external regulator (DNB or AFM).

For a description of NN Group's process for assessing the fit and proper quality of the people who effectively run NN Group, reference is made to article 1.4 (nn)(vii) and 2.5 of the Charter of the Supervisory Board, which is available on the NN Group website: <u>https://www.nn-group.com/our-company/corporate-governance.htm</u>. As in previous years, permanent education sessions were organised for the Executive Boards, the Management Boards and the Supervisory Boards.

System of governance

Valuation for Solvency purp apital nanagement

System of governance continued

All people holding Key Functions are assessed against their performance objectives, leadership behaviours and any other requirements from their job profiles during the annual performance cycle and specifically during the year-end appraisal.

Furthermore, the Supervisory Board, assisted by its Audit Committee, supervises the functioning and performance of CAS and its General Manager.

B.3 Risk management system including the Own Risk and Solvency Assessment Description of NN Group's risk management system

Reference is made to Note 52 'Risk management' in the 2021 Consolidated annual accounts of NN Group for:

- · a description of the risk management system, which comprises of strategies, processes and reporting procedures,
- · how NN Group is able to effectively identify, assess, monitor, manage and report risks, on a continuous basis, and
- $\cdot\;$ the risks to which NN Group is or could be exposed on an individual and aggregated level.

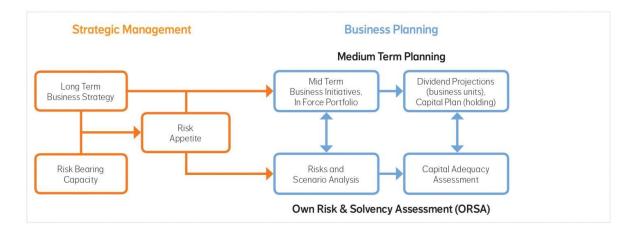
In the same note, a description is included on how the risk management system including the risk management function are implemented and integrated into the organisational structure and decision-making processes of NN Group.

Own Risk and Solvency Assessment

The annual Own Risk and Solvency Assessment (ORSA) is an assessment whether NN Group remains adequality capitalised during the Business Plan under a wide range of scenarios that may impact NN Group's solvency position. In the ORSA, NN Group assesses:

- · scenarios that can have a significant impact on NN Group's solvency position during the Business Plan period, both for risks that are
- modelled as part of NN Group's Internal Model as well as risks that are not modelled explicitly, and
- · the continuous appropriateness of the Internal Model in the context of NN Group's risk profile.

As such, the ORSA is linked to the strategic management process and related decision-making framework as illustrated below:



NN Group (and each of its regulated insurance subsidiaries) prepares an ORSA at least once a year. In the ORSA, NN Group:

- articulates its strategy and risk appetite;
- · describes its key risks and how they are managed;
- · analyses whether or not its risks and capital are appropriately modelled; and
- · evaluates how susceptible the capital position is to shocks through stress testing and scenario analysis.

Stress testing examines the effect of severe but plausible scenarios on the capital position of NN Group. Stress testing can also be initiated outside the ORSA, either internally or by external parties such as DNB and the European Insurance and Occupational Pensions Authority ('EIOPA').

NN Group's banking and investment management operations run an annual internal capital and liquidity adequacy assessment process ('ICLAAP') in conformity with Basel III requirements. ICLAAP tests whether current capital positions are adequate for the financial risks that the relevant NN Group entities bear.

Monitoring between regular ORSAs: possible ad-hoc ORSA

To the extent necessary, outcomes of the ORSA are translated in ad-hoc ORSA triggers (i.e. events that lead to a significant shock in the risk profile and/or capital position), risk metrics and management actions for identified material risks. Monitoring of ad-hoc ORSA triggers and risk metrics is performed as part of the regular Finance & Risk control cycle. Developments are documented in internal Finance & Risk reports and discussed during board and/or delegated committee meetings. CROs within NN Group are responsible for identifying the need of a(n) (partial) ad-hoc ORSA. NN Group will be informed as soon as possible when the decision for a(n) (partial) ad-hoc ORSA is made in a business unit. In such cases, the relevant national supervisory authority is also informed.

Valuation fo

Capital management

System of governance continued

The regular ORSA process as undertaken within NN Group

Capital plan and projections

The strategy is further translated into a Capital Plan. The capital planning process starts with the annual budgeting process in which a capital plan is prepared for NN Group and its operating entities with a time horizon of 5 years. The Capital Plan is based on current expectations including macroeconomic assumptions. The base-case and projected technical provisions are reviewed by the Actuarial Function to assess whether they represent a true and fair view of future liabilities. The Actuarial Function also provides input concerning the risks arising from the calculation of technical provisions.

Capital adequacy is ensured through the capital planning process and further analysed using the 1-in-20 year scenarios and specific stress scenarios that might change from time to time. In the ORSA process, the capital plan is used as the basis to further assess a wide range of scenarios during the business plan period.

Strategy and risk appetite

A thorough (re-)assessment of the strategy is usually done every 3-5 years or when material developments in the external or internal environment require to do so. Yearly assessments are made in the first half of the year whether to adjust the strategy for developments in the past year and/or revised assumptions for the future. Setting (and adjusting) the risk appetite is inextricably part of strategy setting (and adjusting).

Risk Assessment

Key to the ORSA is the identification of potential solvency threatening risks for legal entities by Management Boards, given their strategy and risk appetite. For both modelled and non-modelled risks, NN Group applies stress testing, including scenario analysis, to understand and quantify the impact on the consolidated balance sheet.

Appropriateness test of regulatory capital calculation

The assumptions and models for calculating regulatory solvency requirements are assessed against the actual risk profile. Differences are analysed in terms of future model improvements and/or non-modelled risks. The outcome of the analysis may lead to mitigating actions to overcome model shortcomings. If the deviations or uncertainties are considered material, quantification of the deviation is necessary in order to consider a (temporary) self-imposed capital add-on.

Stress testing and overall assessment of capital adequacy

Based on the Business Plan and the outcomes of the risk assessment, (reverse) stress scenarios and their parameters are developed and documented. The Management Boards are responsible for identifying the key uncertainties and the related scenarios.

Scenario testing, as well as (reverse) stress testing are required for each ORSA. At the same time, the group ORSA will assess any local stress scenarios that may significantly impact NN Group's capital position and perform statistical stress tests on modelled risks. When the outcomes of performed stress tests show Solvency ratios dropping below 100%, realistic strategies for recovering Solvency ratios will be considered and documented in the ORSA report. For business units, a capital downstream can only be considered if there is no other feasible management option left.

Ultimately, after all assessments and considerations (including formulated management actions) the ORSA is to conclude whether, going forward, the entity concerned is adequately capitalised under a wide range of scenarios over the planning horizon.

Governance of NN Group's Partial Internal Model

The responsible departments and committees for NN Group's Partial Internal Model and how they interact with the Executive and Supervisory Board are disclosed in the Corporate Governance section of the 2021 Annual report and in section B.1 'General information on the system of governance' above.

Model Validation

NN Group's Model Validation department aims to ensure that NN Group's models are fit for their intended use. For this purpose, Model Validation carries out validations of risk and valuation models in particular those related to Solvency II. Any changes to models that have an impact larger than certain pre-set materiality thresholds require approval from either the Group CRO and CFO, or the NN Group Management Board.

Model validation is not a one-off assessment of a model, but an ongoing process whereby the reliability of the model is verified at different stages during its lifecycle: at initiation, before approval, when the model has been redeveloped or modified, and on a regular basis, based on a planning discussed and agreed with model developers. It is not only a verification of the mathematics and/or statistics of the model but encompasses both a quantitative and qualitative assessment of the model. Accordingly, the validation process covers a mix of developmental evidence assessment, process verification and outcome analysis.

The validation cycle determines the maximum period between two model validations, which can be up to five years. This means that each model in scope will be independently validated at least once within the validation cycle. In general, the length of the validation cycle relates to the relative materiality of the models in scope. In addition, reference is also made for more detail to Note 52 'Risk management' in the 2021 Consolidated annual accounts of NN Group.

Valuation fo Solvency pu Capital management

System of governance continued

B.4 The Internal control system and Compliance Function

Reference is made to Note 52 'Risk management' of the 2021 Consolidated annual accounts of NN Group for a description of the implementation of the Internal control system and Compliance Function.

B.5 Internal Audit Function

Corporate Audit Services NN Group (CAS), the internal audit department within NN Group, is an independent assurance function and its responsibilities are established by the Executive Board of NN Group, pre-discussed with the Audit Committee and approved by the Supervisory Board of NN Group. CAS independently assesses the effectiveness of the design of the organisation and the quality of procedures and control measures. CAS is an essential part of the corporate governance structure of NN Group.

CAS keeps in close contact with home and local supervisors and regulators as well as with the external auditor via regular meetings in which current (audit) issues are discussed as well as internal and external developments and their impact on NN Group and CAS. CAS also exchanges information like risk assessments and relevant (audit) reports.

The General Manager and staff of CAS are authorised to:

- · Obtain without delay, from General Managers within NN Group, information on any significant incident concerning NN Group's operations including but not limited to security, reputation and/or compliance with regulations and procedures
- Obtain without delay, from responsible managers within NN Group, a copy of all letters and reports received from external review agencies (e.g. external auditor, supervisors, regulators and other agencies providing assurance related services)
- Have free, full, unrestricted and unfettered access at any time deemed appropriate to all NN Group departments, offices, activities, books, accounts, records, files, information. CAS must respect the confidentiality of (personal) information acquired
- Require all NN Group staff and business management to supply such information and explanations, as may be needed for the performance of assessments, within a reasonable period of time
- Allocate resources, set frequencies, select subjects, determine scope of work and apply appropriate techniques required to accomplish the CAS's objectives
- Obtain the necessary assistance of personnel in various departments/offices of NN Group where CAS performs audits, as well as other specialised/professional services where considered necessary from within or outside NN Group. CAS should exercise its authority with the minimum possible disruption to the day-to-day activities of the area being assessed

In compliance with the Dutch Corporate Governance Code, the Executive Board is responsible for the role and functioning of CAS, supervised by the Supervisory Board, supported by the Audit Committee. The General Manager of CAS is accountable to the CEO and functionally to the chair of the Audit Committee. On a day-to-day basis the General Manager of CAS reports to the CEO.

B.6 Actuarial Function

The primary objective of the Actuarial Function, that reports hierarchically to the CRO and has in addition a functional reporting line to the CFO as of June 2021, is to ensure that technical provisions (under Solvency II and IFRS) are reliable and adequate, and as such that NN Group is able to meet its obligations towards policyholders and to protect NN Group from loss or reputational damage.

The Actuarial Function operates within the context of NN Group's broader Risk Management System. Within this system, the role of the Actuarial Function is to:

- Understand and advocate the rules, regulations and laws for effective management of the calculation process of technical provisions, covering elements such as data quality, assumption setting, models and methods, as well as underwriting and reinsurance arrangements; proactively advise the business to manage the risk of unreliable and inadequate technical provisions
- Inform Management and the Supervisory Board on its opinion on the adequacy and the reliability of the technical provisions, the adequacy of reinsurance arrangements and the underwriting policy at least on an annual basis through the Actuarial Function Report
- Develop and enhance tools to strengthen the three lines of defence to detect, communicate, manage and to report on risks related to unreliable or inadequate technical provisions
- Support NN Group's strategy by establishing clear roles and responsibilities to help embed good (actuarial) practices throughout the organisation by using a risk-based approach aligned with NN Group's risk appetite
- · Strengthen the culture of professional risk management by challenging management and experts to increase the culture of trust,
- accountability, transparency and integrity in evaluating, managing of and reporting on risks to unreliable or inadequate technical provisions
 Provide second line opinion when first line business initiatives can materially impact the risk profile of a business unit or NN Group and/or provide additional assurance for presented key first line risk related information

Reference is made to Note 52 'Risk management' of the 2021 Consolidated annual accounts of NN Group for a description of the Actuarial Function.

Valuation f Solvency p apital nanagement

System of governance continued

B.7 Outsourcing

External Outsourcing arrangements

NN Group has outsourced part of its (IT) processes to external service providers.

For these external outsourcing arrangements written service level agreements are in place, setting out:

- \cdot $\,$ The mutual rights and obligations of the parties
- \cdot $\,$ The duties and responsibilities of all parties involved
- The service provider's commitment to comply with applicable local laws and regulatory requirements, applicable to the outsourced function or activity and to cooperate with the Outsourcing Entity's relevant supervisory authority with regard to the outsourced function or activity
- The Service Provider's obligation to disclose any development which may have a material impact on its ability to carry out the outsourced functions and activities effectively and in compliance with applicable laws and regulatory requirements
- · That the Service Provider and the Outsourcing Entity can only terminate the contract with a notice period
- That the Outsourcing Entity is able to terminate the arrangement for outsourcing where necessary without detriment to the continuity and quality of its provision of services to the policyholder and other clients
- That the Outsourcing Entity reserves the right to be informed about the outsourced functions and activities and their performance by the Service Provider as well as a right to issue general guidelines and individual instructions at the address of the Service Provider, as to what has to be taken into account when performing the outsourced functions or activities

Intra-group Outsourcing arrangements

In the normal course of business, NN Group entities enter into various transactions with entities within the consolidated Group. Transactions with entities within the consolidated Group take place on an arm's length basis and include distribution agreements, human resources-related arrangements and rendering and receiving of services.

All intra-group transactions are conducted under market-consistent conditions. Intra-group transactions include:

- · Facility services carried out by group companies for insurance and other entities
- · Various other shared services, including finance and information technology
- Staff of the insurance entities within NN Group in the Netherlands is employed by NN Personeel B.V. The Dutch insurance entities are charged for their staff expenses by NN Personeel B.V. under a service level agreement. Although these costs are not paid out in the form of salaries, they do have the character of staff expenses and they are therefore recognised as such. A staff provision for holiday entitlement and bonuses is recognised at NN Personeel B.V. Actual spending is charged to the Dutch insurance entities as per the contract with NN Personeel B.V.
- Transactions between NN Group and its Dutch subsidiaries concerning the payment of tax, as NN Group heads the fiscal unity in the Netherlands
- NN Re (Netherlands) N.V. carries out reinsurance activities of NN Non-life, NN Life and certain other NN Group entities
- The transactions in financial instruments, such as shares, bonds, loans (excluding mortgage loans) and derivatives, are conducted via a management agreement with NN Investment Partners Holding B.V. NN Investment Partners B.V. makes use of Nationale-Nederlanden Interfinance B.V. for the execution of the transactions involving certain derivatives
- · Zicht B.V. and Volmachtkantoor Nederland B.V. act as mandated brokers for NN Non-life
- · Bemiddelingskantoor Nederland B.V. is a regular intermediair
- · Heinenoord Invest B.V. is a holding company with entities that are mandated brokers or regular intermediairies
- · NN Bank is the servicing and originating partner for mortgage loans held by other group companies within the Netherlands

For material intra-group outsourcing arrangements, a written service level agreement is in place, similar to the one used for external service providers.

B.8 Any other information

Reference is made to the Corporate Governance section and the Report of the Supervisory Board, both included in the NN Group 2021 Annual Report and the NN Group website: <u>https://www.nn-group.com/our-company/corporate-governance.htm</u> for other information regarding the system of governance of NN Group.

Risk profile Valuation for Solvency pur

Risk profile

C. Risk profile

Introduction

This chapter of the SFCR contains information on the risk profile of NN Group and information on the 'prudent person principle' used when investing.

Risk profile per risk category

Reference is made to Note 52 'Risk management' in the 2021 Consolidated annual accounts for quantitative and qualitative information on the risk profile per risk category. The following risk categories have been disclosed:

C.1 Non-market risk (Underwriting risk)

Non-Market risk is disclosed as insurance risk and business risk for the business units applying Internal Model and life risk, health risk and nonlife risk for the business units applying Standard Formula in Note 52 'Risk management' in the 2021 Consolidated annual accounts.

C.2 Market risk

Market risk is disclosed in Note 52 'Risk management' in the 2021 Consolidated annual accounts.

C.3 Counterparty risk (Credit risk)

Counterparty Default risk is disclosed in Note 52 'Risk management' in the 2021 Consolidated annual accounts.

C.4 Liquidity risk

NN Group identifies three related liquidity risks: funding liquidity risk, market liquidity risk and funding risk. These risks are disclosed in Note 52 'Risk management' in the 2021 Consolidated annual accounts.

C.5 Operational risk

For operational risk NN Group has developed a framework governing the process of identifying, assessing, mitigating, monitoring and reporting operational risks. Operational risk is disclosed in Note 52 'Risk management' in the 2021 Consolidated annual accounts.

C.6 Other material risks

Strategic and emerging risks

Strategic risks are risks arising from making incorrect business decisions, implementing decisions poorly, or being unable to adapt to changes in the operating environment. Emerging risks are newly developing risks, or changing risks, that cannot yet be fully assessed or quantified but that could, in the future, affect the viability of NN Group's strategy. Most of these risks have a high degree of uncertainty with regard to how they can impact us, or the size of the impact. Reference is made to the 2021 Annual Report of NN Group, section 'Managing our risks' for any other information on any other material risks.

Business conduct risk

Business conduct risk is the risk related to unethical or irresponsible corporate behaviour, inappropriate employee behaviour and customer suitability of products. For more details reference is made to Note 52 'Risk management' in the 2021 Consolidated annual accounts.

Concentration risks

NN Group does not have an appetite for risk concentration and manages concentration risk with a limit structure. More information on the mitigation of several types of concentration risk is included in Note 52 'Risk Management' in the 2021 Consolidated annual accounts.

Investing assets in accordance with the 'Prudent person principle'

Acceptable investments

NN Group complies with the prudent person principles as set out in Directive 2009/138/EC/article 132: Prudent person principle. NN Group maintains a Global Asset List, which contains all asset classes in which NN Group and its subsidiaries are allowed to invest. Before an asset class is approved for this list, a specific assessment, called 'New Asset Class Assessment' ('NACA') must be followed.

The NACA should describe all relevant considerations on return, risk, Environmental, Social and Governance (ESG) matters and operational consequences that are relevant to the decision whether a business unit of NN Group should invest in the proposed investment class.

The NACA request does not describe a specific transaction, but is a proposal for the potential investment in an investment class. The NACA should nevertheless address the quantitative impact of potential future investments and include proposed portfolio limits for the product. This should always be in line with NN Group internal policies as well as external constraints (such as regulatory limits).

Governance of investments

Within the Three-Lines-of-Defence model, investments are managed in the first line through a dedicated Central Investment Office, reporting directly to the CEO of NN Group, in cooperation with the business units. The Group and entity ALCO's oversee the activities and market risks related to investments and the matching of assets and liabilities. The second line function is performed by ALM & Investment Risk Management, which reports to the CRO of NN Group and local risk teams. The Compliance Function and the Legal Function also perform a second line function for Investment Office. Operational activities regarding investments are performed by NN Group's business unit NN Investment Partners or third parties, which also provide advice on proposed or current investments.

All investments related activities are performed within the boundaries as set by NN Group. These include among others the following:

Risk profile Valuation for Solvency purp

Capital managemen[:]

- · Asset Class Standard (NACA)
- · Asset Liability Management policy
- Concentration Risk Standard
- Financial Regulations Standard
- · Interest Rate Risk Management Standard
- · Investment Management Policy
- Investment Mandate Standard
- Liquidity Risk Management Standard
- Responsible Investment framework policy

Chief Investment Officer

Based on market views, local business unit requirements and input from its assets managers, the Chief Investment Officer will:

- · Propose Investment Strategies for NN Group as well as for the business units
- · Prepare proposals for mandates and for delegated approval levels for the Asset Managers
- · Prepare Performance Measurement Guidelines of all investment decisions taken under the delegated approval authorities

NN Investment Partners prepares a market view, proposes investment ideas based on market developments and Business Unit requirements and makes investment decisions within allocated limits/thresholds. NN Investment Partners executes the Performance Measurement Guidelines as prepared by the Chief Investment Officer. Investment decisions are discussed at and taken by the local ALCO / Management Board.

Solvency II sensitivity analysis

Reference is made to Note 52 'Risk Management' in the 2021 Consolidated annual accounts of NN Group for the outcome of the NN Solvency II sensitivities analysis.

Risk exposure from off-balance sheet positions and transfer of risk to special purpose vehicles

Reference is made to Note 52 'Risk management' in the 2021 Consolidated annual accounts regarding the risk exposure of NN Group, including the exposure arising from off-balance sheet positions and describing the measures used to assess these risks.

As at 31 December 2021, no material risks were transferred to special purpose vehicles outside NN Group. For the risks transferred to consolidated special purpose vehicles, reference is made to Note 47 'Structured entities' in the 2021 Consolidated annual accounts.

C.7 Any other information relevant to the risk profile of NN Group

Techniques used for mitigation of risks

Reference is made to Note 52 'Risk management' of the 2021 Consolidated annual accounts of NN Group for a description of the techniques used for mitigating risks and the processes for monitoring the continued effectiveness of these risk mitigation techniques.

Covid-19 pandemic

NN Group is constantly monitoring the developments and the (potential) impact on NN Group through:

- A dedicated Covid-19 coordination team monitoring regularly developments in different areas, discuss NN Group's response, and set into motion required actions. The Covid-19 coordination team has regular contact with internal and external stakeholders, such as with supervisors DNB and AFM and senior management and employees, to communicate any changes to corporate policies, remedial actions required and provide regular progress reporting.
- Monitoring of financial markets: To make sure financial positions are monitored, and losses are avoided or mitigated, several financial indicators related to volatility and liquidity of markets are monitored, for example interest rates, inflation rates, equity prices, bond spreads, etc.
- Applying stress testing and scenario analysis to assess impact of financial market developments on NN Group's solvency and liquidity
 positions. As part of scenario analysis, NN Group analysed both the impact of a prolonged Covid-19 crisis when vaccine-resistant mutations
 arise, as well as scenarios where Covid-19 will become endemic. In other words the pandemic will not end with the virus disappearing, but
 that enough people will gain immunity protection from vaccination or natural infection, such that there will be less transmission and much
 less Covid-19-related hospitalisation and death, even as the virus continues to circulate.
- Monitoring of impact on customers: Monitoring morbidity and mortality rates (customers passing away due to Covid-19), claim rates from customers getting sick by Covid-19 or longer disability where treatments are postponed, lapse and prepayment behaviour, and whether products still fit customer' needs.
- Monitoring of third parties and business partners: To ensure that services outsourced by NN Group, are delivered according to agreed service levels, and to ensure that NN Group's sales and support networks via tied agents and brokers remain healthy, and extra measures are taken as necessary.
- Monitoring business continuity and IT security: To make sure that customers can be serviced in a normal way using NN Group's digital channels, where necessary via accelerated digital initiatives, to ensure that NN Group's employees could work safely from home and to make sure financial market operations and payments could continue as normally as possible, while potential IT (security) risks are mitigated.

NN Group will continue to monitor further developments related to the Covid-19 pandemic, and adjust the response accordingly. Reference is made to Note 52 'Risk management' in the 2021 Consolidated annual accounts for more detail on the impact of the Covid-19 pandemic on the different risk types.

em of ernance

profile

Valuation for Solvency purposes Capital management

Valuation for Solvency purposes

D. Valuation for Solvency purposes

Introduction

This chapter contains information on the valuation for solvency purposes of consolidated assets, insurance liabilities and other liabilities of NN Group and explains the differences with the valuations in the NN Group 2021 Consolidated annual accounts.

Reconciliation IFRS balance sheet to Solvency II balance sheet

| As at 31 December 2021. In EUR million | IFRS | Consolidation scope | Valuation differences | Presentation differences | Solvency II |
|---|------------------------|------------------------|--------------------------|-----------------------------|------------------|
| Assets | | · · · · | | | |
| Cash and cash equivalents | 6,929 | -3,342 | 0 | -2,674 | 913 |
| Financial assets at fair value through profit or loss and Available-for- | | | | | |
| sale investments | 154,554 | -19,058 | 92 | 6,859 | 142,447 |
| Loans | 68,200 | -20,556 | 3,059 | 997 | 51,700 |
| Reinsurance contracts | 954 | -464 | -765 | 8 | -267 |
| Associates and joint ventures | 6,919 | 3,863 | -1,050 | -210 | 9,522 |
| Real estate investments | 2,719 | 0 | 0 | 0 | 2,719 |
| Property and equipment | 414 | -84 | 0 | -2 | 328 |
| Intangible assets | 1,129 | -41 | -1,257 | 169 | 0 |
| Deferred acquisition costs | 1,893 | -1,001 | -892 | 0 | 0 |
| Assets held for sale | 4,121 | -535 | 0 | -3,586 | 0 |
| Deferred tax assets | 47 | 0 | 806 | 0 | 853 |
| Other assets | 3,706 | -788 | -19 | -1,643 | 1,256 |
| Total assets | 251,585 | -42,006 | -26 | -82 | 209,471 |
| Shareholders' equity (parent) Minority interests Undated subordinated notes | 32,888 266 1.764 | 12 -12 0 | -14,870 0 0 | 254 -254 -1,764 | 18,284 0 0 |
| Total equity/ Excess of assets over liabilities | 34,918 | 0 | -14,870 | -1,764 | 18,284 |
| Liabilities | | | | | |
| Subordinated debt | 2,356 | 0 | 176 | 1,851 | 4,383 |
| Debt securities issued | 2,292 | 0 | 0 | -2,292 | 0 |
| Other borrowed funds | 7,301 | -6,719 | 102 | 8,134 | 8,818 |
| Insurance and investment contracts | 168,812 | -17,565 | 18,429 | 3,101 | 172,777 |
| Customer deposits and other funds on deposit | 15,945 | -15,945 | 0 | 0 | 0 |
| Non-trading derivatives | 1,904 | -15 | 0 | 24 | 1,913 |
| Liabilities held for sale | 3,464 | -311 | 0 | -3,153 | 0 |
| Deferred tax liabilities | 4,817 | -516 | -3,843 | 0 | 458 |
| Other liabilities | 9,776 | -935 | -20 | -5,983 | 2,838 |
| Total liabilities | 216,667 | -42,006 | 14,844 | 1,682 | 191,187 |
| Total equity and liabilities | 251,585 | -42,006 | -26 | -82 | 209,471 |

Reference is made to the 2021 Consolidated annual accounts of NN Group for more detailed information on the IFRS balance sheet ('Consolidated balance sheet'). Reference is made to QRT S.02.01.02 'Balance sheet' in the Appendix for the full Solvency II balance sheet. The values in these tables may differ from those included in Note 52 'Risk Management' in the 2021 Consolidated annual accounts of NN Group due to classification and valuation differences to reflect a risk management view.

For Solvency II reporting, non-Solvency II entities (including pension funds in Central Europe, NN Investment Partners, NN Bank and NN Life Japan) are not consolidated line-by-line while they are for IFRS reporting. Reference is made to section A.1 'Business' for more information on the difference arising from the scope of consolidation. The impact from this difference is reflected above in the column 'Consolidation scope'. The most important differences arising from the scope of consolidation are caused by NN Bank and NN Life Japan.

The valuation and presentation differences between IFRS and Solvency II resulting from differences in accounting principles and methods are explained in the sections below. For items where no valuation difference occurred, reference is made to Note 1 'Accounting policies', Note 36 'Fair value of financial assets and liabilities' and Note 37 'Fair value of non-financial assets' in the 2021 Consolidated annual accounts of NN Group for a description of the bases, methods and main assumptions used for their valuation.

Valuation for Solvency purposes

Capital management

Valuation for Solvency purposes continued

Assets and liabilities held for sale

Disposal groups (and groups of non-current assets) are classified as held for sale if their carrying amount will be recovered principally through a sale transaction rather than through continuing use. This is only the case when the sale is highly probable and the disposal group (or group of assets) is available for immediate sale in its present condition; management must be committed to the sale, which is expected to occur within one year from the date of classification as held for sale.

Upon classification as held for sale, the carrying amount of the disposal group (or group of assets) is compared to their fair value less cost to sell. If the fair value less cost to sell is lower than the carrying value, this expected loss is recognised through a reduction of the carrying value of any goodwill related to the disposal group or the carrying value of certain other non-current non-financial assets to the extent that the carrying value of those assets exceeds their fair value. Any excess of the expected loss over the reduction of the carrying amount of these relevant assets is not recognised upon classification as held for sale, but is recognised as part of the result on disposal if and when a divestment transaction occurs.

As at 31 December 2021 assets and liabilities held for sale relate to NN Group's asset management activities executed by NN Investment Partners and a closed book life insurance portfolio in NN Belgium.

Separate presentation of assets and liabilities as held for sale is not applicable in the Solvency II balance sheet.

Details of valuation, presentation and consolidation differences are included in Section D.1-D.3 below.

D.1 Assets

Accounting principles, methods and main assumptions used

In general, Solvency II valuation requires a market consistent approach to the valuation of assets and liabilities. The default reference framework for valuing assets and liabilities, other than technical provisions, is IFRS as endorsed by the European Union ('IFRS-EU'). The exception is if the IFRS valuation principle does not reflect a market consistent valuation (e.g. amortised cost). For main assumptions used in fair valuing assets, reference is made to Note 36 'Fair value of financial assets and liabilities' and to Note 37 'Fair value of non-financial assets' in the 2021 Consolidated annual accounts of NN Group.

Cash and cash equivalents

In the IFRS balance sheet, cash and cash equivalents are reported at the notional amount. In the Solvency II balance sheet, cash and cash equivalents are reported at market value. There are no significant valuation differences between IFRS and Solvency II for cash and cash equivalents as the market value is not significantly different from the notional value. Total presentation differences of EUR -2,674 million as at 31 December 2021 are caused by the presentation of short term deposits and money market funds as investments in the Solvency II balance sheet. Differences due to a different scope of consolidation amounted to EUR -3,342 million as at 31 December 2021.

Financial assets at fair value through profit or loss and Available-for-sale investments

In the IFRS balance sheet, investments are reported at fair value. In the Solvency II balance sheet, investments are reported at market value. There are no significant valuation differences between IFRS and Solvency II for investments as fair value generally equals market value. Presentation differences of EUR 6,859 million as at 31 December 2021 are caused by:

- · Presentation of money market funds as investments under Solvency II, instead of their inclusion in cash and cash equivalents under IFRS
- Presentation of accrued interest as part of the investments, instead of a separate presentation as accrual under IFRS. Solvency II requires accrued interest to be presented as part of the investments ('dirty market value') and not separately as other assets as in the 2021 Consolidated annual accounts of NN Group ('clean market value')
- Presentation of certain asset backed securities as investments under Solvency II, instead of their presentation as loans in the 2021 Consolidated annual accounts of NN Group
- Presentation of cash collateral paid (deposits) as investments under Solvency II, instead of their presentation as other assets in the 2021 Consolidated annual accounts of NN Group
- · Presentation of financial assets in to be divested entities/portfolios as Assets held for sale under IFRS

Differences due to a different scope of consolidation amounted to EUR -19,058 million as at 31 December 2021.

Certain asset backed securities and loans from associates are presented as investments (at market value) under Solvency II, instead of their presentation as loans (at amortised cost) in the 2021 Consolidated annual accounts of NN Group. This resulted in a valuation difference of EUR 92 million as at 31 December 2021.

Loans

In the IFRS balance sheet, loans are reported at amortised cost. In the Solvency II balance sheet, loans are reported at market value. For loans that are repriced frequently and have had no significant changes in credit risk, the carrying values in the 2021 Consolidated annual accounts of NN Group represent a reasonable estimate of the market value for Solvency II. For other loans the market value is estimated by discounting expected future cash flows using a discount rate that reflects credit risk, liquidity and other current market conditions. The market value of mortgage loans is estimated by taking into account prepayment behaviour. Loans with similar characteristics are aggregated for calculation purposes.

Valuation for Solvency purposes Capital management

Valuation for Solvency purposes continued

Valuation differences between IFRS and Solvency II for loans represents the difference between amortised cost and market value of EUR 3,059 million as at 31 December 2021.

Presentation differences of EUR 997 million as at 31 December 2021 are caused by:

- The different presentation of accrued interest. Solvency II requires accrued interest to be presented as part of the loans ('dirty market value')
 and not separately as other assets as in the 2021 Consolidated annual accounts of NN Group ('clean market value')
- Presentation of short term deposits as investments under Solvency II, instead of their inclusion in cash and cash equivalents under IFRS
- The presentation of certain asset backed securities as investments under Solvency II, instead of their presentation as loans in the 2021 Consolidated annual accounts of NN Group

Differences in loans recognised in the IFRS and the Solvency II balance sheets due to a different scope of consolidation amounted to EUR -20,556 million as at 31 December 2021.

Reinsurance contracts

Reference is made to section D.2 'Insurance and investment contracts' of this SFCR.

Associates and joint ventures (Holdings in related undertakings)

In the IFRS balance sheet, associates and joint ventures are reported at net asset value (equity accounting).

In the Solvency II balance sheet, non-Solvency II entities are recognised as associates and measured at the local regulatory capital in accordance with the local (sectoral) rules instead of consolidating all balance sheet items line-by-line. Differences in associates and joint ventures recognised in the IFRS and the Solvency II balance sheets due to a different scope of consolidation amounted to EUR 3,863 million as at 31 December 2021 (IFRS values). Valuation differences of EUR -1,050 million as at 31 December 2021 represents the difference between the value of the consolidated line items under IFRS and the local regulatory capital of these entities. The presentation difference of EUR -210 million as at 31 December 2021 consists of receivables from associates that are presented as part of the other assets in the Solvency II balance sheet.

All holdings in related undertakings were either valued using quoted market prices in active markets or by using the adjusted equity method (when a quoted market price was not available).

Real estate investments

In the IFRS balance sheet, real estate investments are reported at fair value. In the Solvency II balance sheet, real estate investments are reported at market value. There are no significant valuation differences between IFRS and Solvency II for real estate investments as fair value generally equals market value. There are no differences in real estate investments due to a different scope of consolidation.

Property and equipment

In the IFRS balance sheet, property in own use is reported at fair value. In the Solvency II balance sheet, property in own use is reported at market value. There are no significant valuation differences between IFRS and Solvency II for property in own use as fair value generally equals market value. In the IFRS balance sheet, equipment is reported at cost less depreciation. In the Solvency II balance sheet, equipment is reported at market value. There are no significant valuation differences between IFRS and Solvency II balance sheet, equipment is reported at market value. There are no significant valuation differences between IFRS and Solvency II for equipment, as market value is generally not significantly different from depreciated cost. Differences in property and equipment recognised in the IFRS and the Solvency II balance sheets due to a different scope of consolidation amounted to EUR -84 million as at 31 December 2021.

Intangible assets

Goodwill and Value of Business Acquired ('VOBA') are not recognised for Solvency II purposes. Other intangibles including software can be recognised and measured at a value other than nil if they can be sold separately and if there is a quoted market price in an active market for the same or similar intangible assets. As there is no quoted market price for NN Group's other intangible assets, it is valued at nil for Solvency II purposes.

Deferred acquisition costs

Deferred acquisition costs are not recognised for Solvency II purposes.

Deferred taxes

Under IFRS, deferred tax assets are part of the other assets. In the IFRS balance sheet, deferred taxes, other than deferred tax assets arising from the carry forward of unused tax credits and the carry forward of unused tax losses, are valued on the basis of the difference between the tax bases of assets and liabilities and their carrying values. A positive value to deferred taxes is only attributed where it is probable that future taxable profit will be available against which the deferred tax asset can be used, taking into account any legal or regulatory requirements on the time limits relating to the carry forward of unused tax losses or credits.

Reference is made to Note 35 'Taxation' of the 2021 Consolidated annual accounts of NN Group for more information on the origin of the recognition of deferred tax assets and the amount and expiry date of deductible temporary differences, unused tax losses and unused tax credits for which no deferred tax asset is recognised in the IFRS balance sheet.

In the Solvency II balance sheet, deferred tax assets and liabilities are recognised and valued in conformity with IFRS. Differences in deferred tax assets due to differences in valuation of the underlying assets and liabilities amounted to EUR 806 million as at 31 December 2021. Further information regarding the recoverability testing of deferred taxes is provided in section E.6 'Any other information' of this SFCR.

Valuation for Solvency purposes

Capital management

Valuation for Solvency purposes continued

Other assets

In the IFRS balance sheet, other assets are reported at their notional amounts. In the Solvency II balance sheet, other assets (with the exclusion of deferred taxes) are reported at market value.

Presentation differences of EUR -1,643 million as at 31 December 2021 consist of the different presentation of accrued interest and cash collateral amounts paid. Solvency II requires accrued interest to be presented as part of the interest bearing investments ('dirty market value') and not separately as other assets as in the 2021 Consolidated annual accounts of NN Group ('clean market value'). The cash collateral amounts paid is part of the investments (deposits) under Solvency II and no part of the other assets as in the 2021 Consolidated annual accounts of NN Group.

Differences in other assets recognised in the IFRS and the Solvency II balance sheets due to a different scope of consolidation amounted to EUR -788 million as at 31 December 2021. Differences in valuation of other assets amounted to EUR -19 million as at 31 December 2021.

Changes in valuation bases

During 2021, no material changes were made to the recognition and valuation bases, or estimations used, in the measurement of assets on the Solvency II balance sheet.

D.2 Insurance and investment contracts ('Technical provisions')

Value of the technical provisions

The value of technical provisions, including the amount of the best estimate of liabilities and the risk margin, is disclosed below separately for each material line of business as at 31 December 2021:

Value of technical provisions by Solvency II Business Line

| As at 31 December 2021. In EUR million | Best Estimate Liabilities | Risk margin | Technical provisions |
|---|------------------------------|-------------|-------------------------|
| Technical provision per line of Business: | | | |
| 1. Non-Life | 2,603 | 104 | 2,707 |
| 2. Health similar to Non-Life | 312 | 18 | 330 |
| 3. Life | 121,587 | 5,611 | 127,198 |
| 4. Health similar to Life | 3,740 | 451 | 4,191 |
| 5. Index-linked and Unit-linked | 37,822 | 529 | 38,351 |
| Total | 166,064 | 6,713 | 172,777 |

Bases, methods and main assumptions used for solvency valuation

Technical provisions are measured for Solvency II purposes as the sum of the best estimate of liabilities and risk margin. The best estimate of liabilities are equal to the probability-weighted average of the present value of the future liability cash flows. The risk margin is defined as the amount that an empty (re)insurance entity is expected to require in excess of the best estimate of liabilities in order to take over and meet the (re-)insurance obligations.

Best estimate of liabilities

NN Group uses cash flow models and best estimate assumptions to determine the best estimate of liabilities under Solvency II. Premiums, benefits, expenses and other relevant cash flows are projected for the policy term – subject to contract boundaries – and discounted at the currency specific risk-free interest rate term structure, including the Ultimate Forward Rate ('UFR'), to allow for financial risk with the currency specific credit risk adjustments ('CRA') and country specific volatility adjustment ('VOLA'). This is the full cash flow approach and is typical for traditional business. For index-linked and unit-linked business, only margins are projected (expenses and charges) as investment risks are borne by the policyholder. Cash flows are either projected on a per policy basis or individual policies are grouped into representative model points.

For 2021, the UFR for EUR under Solvency II was set at 3.60%. In April 2017, EIOPA published an updated methodology to derive the UFR and in line with this updated methodology, the calculated value of the UFR for EUR is 3.45%, but annual changes to the UFR will not be higher than 15 basis points. Therefore, the UFR for EUR decreased from 3.60% to 3.45% on 1 January 2022.

Cash flows are projected along a sufficiently large number of future risk-free interest rate scenarios to allow for one-sided financial options and guarantees. This is typical for traditional business with profit sharing on top of a fixed interest rate guarantee and unit-linked products with a guaranteed return. The best estimate risk-free interest rate term structure (with CRA and VOLA, if applicable) is used in those instances where there are no embedded options or guarantees.

The cash flow projections consider future management actions that can be taken to mitigate the loss to NN Group, management policy covering the distribution of future discretionary benefits and the predictability and profit sharing of liability cash flows. The cash flow projections used in the calculation of the best estimate of liabilities are based on the best estimate assumptions. The cash flow projection reflects the expected realistic future demographic, legal, medical, technological, social, environmental and economic developments that have a material impact on the best estimate of liabilities.

Assumptions underlying the best estimate of liabilities are portfolio-specific rather than entity-specific. Entity-specific assumptions are used only insofar as those assumptions enable the entity to better reflect the characteristics of the portfolio or where the calculation of the best estimate of liabilities in a realistic, reliable and objective manner without those assumptions is not possible.

Valuation for Solvency purposes Capital management

Valuation for Solvency purposes continued

For each material line of business, a quantitative and qualitative explanation of material differences between the bases, methods and main assumptions used for the valuation for solvency purposes and those used for their valuation in financial statements are included in the local Actuarial Function Reports prepared by the local Actuarial Function Holders ('AFHs').

For unmodelled business, technical provisions are estimated either by scaling of modelled business or by setting Solvency II technical provisions equal to IFRS insurance liabilities. The AFH considers the application of these approaches to estimating technical provisions of unmodelled business when providing his/her opinion.

Reinsurance and other recoverables

The best estimate of liabilities are estimated gross, without deduction of the amounts recoverable from reinsurance contracts. The amounts recoverable from reinsurance contracts and expected losses due to counterparty default are calculated separately. The principles used to calculate the amounts recoverable are consistent with those underlying the calculation of the gross best estimate of liabilities.

Risk margin

In addition to the best estimate of liabilities, a risk margin is held to allow for non-hedgeable market and non-market risks. The calculation of the risk margin is performed by either explicitly calculating the SCR for each future year or by using a driver approach. Long term guarantee ('LTG') measures are excluded from the calculation of the SCRs and in the discounting, when calculating the risk margin.

With the driver approach, the relevant sub-risk SCRs - either Internal Model or Standard Formula - are projected using appropriate risk drivers, multiplied by the cost of capital of 6%, then discounted at the relevant risk-free rate term structure. The sub-risk margins are aggregated using the relevant diversification factors. This calculation is performed by main products for the material Business Units. Note that this is a simplification as Solvency II requires the individual SCRs to be diversified at each future point in time. NN Group's simplification does not lead to a material misestimation of the risk margin.

Assumptions

Non-financial assumptions

Best estimate assumptions are set for expenses, mortality, morbidity and other relevant insurance risks using historical experience of the insurance portfolio. Assumptions are reviewed by each entity at least annually and submitted to the Chief Actuary Office ('CAO') for review and submitted to the Group Model Committee ('MoC') for information or, depending on materiality, for the MoC to advise the Chief Risk Officer and Chief Financial Officer or the NN Group Management Board, following NN Group's model governance.

Policyholder behaviour regarding lapses, partial and full surrenders and paid-ups are taken into account for individual life business for traditional and unit-linked portfolios subject to the boundaries of the contracts. Policyholder behaviour is typically not considered for non-life and group life business.

Management actions are reflected in the cash flow projections. Future management actions are assumed for portfolios including discretionary benefits and expense reserving.

Boundaries of insurance contracts are set by the Business Units based on a detailed investigation of terms and conditions of their portfolios. These assessments were reviewed and acknowledged at Head Office without comparing the different practices.

Financial assumptions

NN Group follows EIOPA requirements in determining the basic risk-free rates and the VOLA to determine the relevant currency specific risk-free rate term structure for valuation of technical provisions. Because EIOPA curves are not available in time for NN Group's entities to start their valuations, NN Group follows the EIOPA methodology to independently produce the curves. These are then compared to the published EIOPA curves when these are made available to ensure consistency between the EIOPA and the NN Group manufactured curves. At year-end 2021, the EIOPA and NN Group curves were consistent.

Changes in assumptions

During 2021, all Business Units reviewed their best estimate assumptions as part of the regular process and updated them where necessary to reflect new insights.

Options and guarantees

When establishing technical provisions at NN Group, all material financial guarantees and contractual options included within the boundary of insurance and reinsurance policies are taken into account. In doing so, factors which may affect the likelihood that policyholders will exercise contractual options or realise the value of financial guarantees are analysed.

The intrinsic value of financial options and guarantees is reflected in the single (deterministic) cash flow projection of technical provisions. These include the interest rate guarantees implicit in traditional products found throughout NN Group as well as policyholder options such as paid-up, guaranteed insurability options, and automatic inflation protection, if material.

Valuation for Solvency purposes Capital management

Valuation for Solvency purposes continued

A stochastic model is required to determine the time value of options and guarantees ('TVoG') where cash flows vary asymmetrically with market returns. The stochastic model uses a number of Monte Carlo simulations (typically, 1,000 to 3,500) to project future cash flows under various economic scenarios. The number of scenarios is set in order to reduce the simulation error to within the tolerance level. Currently, such error should be less than 1% of the best estimate liabilities, as determined by taking the 80% confidence interval of the mean standard error of the simulations. NN Group's Business Units perform a test to ensure the simulation error is within the established limits and increase the number of scenarios used if the test does not satisfy the requirements. Nearly the entire TVoG for NN Group is from Japan Closed Block VA and the Dutch group pension business.

Dynamic policyholder behaviour has been reflected where it is deemed material to the valuation under the different economic environments reflected in the stochastic scenarios. Where future profit sharing is dependent on economic conditions, the variability is taken into account in the TVoG. Where management actions have been taken into account, these are consistent with policies signed-off by the respective boards.

Actuarial Function Holders throughout the reporting entities of NN Group have assessed the allowances made in respect of options and guarantees in the technical provisions and the underlying assumptions, and came to the conclusion that such allowances are appropriate.

Level of Uncertainty

For the level of uncertainty associated with the value of the technical provision, reference is made to Note 52 'Risk Management' in the 2021 Consolidated annual accounts of NN Group.

Main differences between IFRS and Solvency II valuation of technical provisions

| | | Consolidation | Valuation and presentation | |
|---|---------|---------------|-------------------------------|-------------|
| As at 31 December 2021. In EUR million | IFRS | scope | differences | Solvency II |
| Technical provision per line of Business: | | | | |
| 1. Non-Life | 3,113 | 0 | -406 | 2,707 |
| 2. Health similar to Non-Life | 368 | 0 | -38 | 330 |
| 3. Life | 122,580 | -15,826 | 20,444 | 127,198 |
| 4. Health similar to Life | 4,256 | 0 | -65 | 4,191 |
| 5. Index-linked and Unit-linked | 38,495 | -1,739 | 1,595 | 38,351 |
| Total | 168,812 | -17,565 | 21,530 | 172,777 |

Summary of main differences between IFRS and Solvency II as at 31 December 2021

At 31 December 2021, the valuation and presentation differences between the insurance and investment contracts recognised in the IFRS balance sheet and the technical provisions recognised in the Solvency II balance sheet of NN Group amounted to EUR 21,530 million. For presentation differences regarding held for sale, reference is made to section D 'Assets - Assets and Liabilities held for sale' of this SFCR. Methods and models used in calculating the Solvency II technical provisions and IFRS insurance liabilities differ substantially. The main valuation differences between IFRS and Solvency II are outlined below:

- Insurance liabilities in the IFRS balance sheet are established in accordance with IFRS 4 'Insurance Contracts'. Under IFRS 4, an insurer may continue its existing pre-IFRS accounting policies for insurance contracts, provided that certain minimum requirements are met. Upon adoption of IFRS-EU in 2005, NN Group decided to continue the then existing accounting principles for insurance contracts under IFRS-EU. NN Group operates in many different countries and the accounting principles for insurance contracts follow local practice in these countries. NN Group's businesses in the Netherlands, for example apply accounting standards generally accepted in the Netherlands ('Dutch GAAP') for their provisions for liabilities under insurance contracts
- The best estimate liability in Solvency II is calculated for all entities as the expected present value of future liability cash flows using best estimate assumptions
- A risk margin for non-hedgeable market and non-market risks is added to the best estimate of liabilities to establish the Solvency II technical provisions
- Different interest rates are used for calculation of insurance and investment contracts under IFRS and Solvency II. For Solvency II a risk-free
 interest rate curve with credit risk, VOLA and UFR where applicable is used. None of the entities within NN Group apply a matching
 adjustment. For IFRS a fixed interest rate/guaranteed technical interest rate is used and for certain non-life insurance contracts discounting
 is not applied
- · The present value of future profits is recognised in Solvency II technical provisions but not in IFRS insurance liabilities
- The difference between IFRS and Solvency II provisions is primarily reflected in the Life line of Business, where IFRS insurance liabilities largely reflect assumptions - interest, mortality, morbidity, expense, etc. - locked-in at policy issue, which can depart significantly from the best estimate assumptions reflected in the Solvency II provisioning
- For index-linked and unit-linked insurance, the IFRS insurance liabilities are equal to the fund value of these contracts. For Solvency II technical provisions, the present value of the margins is deducted from the fund value
- · Insurance liabilities related to divested entities/portfolios are presented separately as Liabilities held for sale under IFRS

Differences in technical provisions recognised in the IFRS and the Solvency II balance sheets due to a different scope of consolidation caused by NN Life Japan amounted to EUR -17,565 million as at 31 December 2021.

| Business and | System of | Risk | Valuation for | Capital |
|--------------|------------|---------|-------------------|---------|
| performance | governance | profile | Solvency purposes | manag |

Valuation for Solvency purposes continued

Matching and volatility adjustment, transitional measures and transitional risk-free interest rate-term structure

QRT S.22.01.22 'Impact of long term guarantees and transitional measures' in the Appendix provides the quantitative impact of excluding the so-called long term guarantee ('LTG') measures and Transitional measures from Own Funds and the SCR. QRT S.22.01.22 mandates disclosure of the quantitative impact of excluding:

- · Transitional measures on technical provisions
- Transitional measures on interest rates
- · Volatility adjustment
- · Matching Adjustment

on:

- Technical provisions
- Basic Own funds
- · Eligible Own funds to meet Solvency Capital Requirement
- · Solvency Capital Requirement

All the elements of which the impact is excluded in this QRT are an integral part of the Solvency II framework. The resulting Own Funds and SCR should therefore not be seen as a replacement of, or alternative for, the Own Funds and SCR as determined in accordance with Solvency II. For NN Group, the volatility adjustment ('VOLA') is of significant relevance given its long-dated liability profile and its approach to match cash-flows of these liabilities with corresponding fixed income instruments. Transitional measures in respect of technical provisions and interest rates are applied by NN Group, but the impact thereof is less significant. NN Group does not apply the Matching Adjustment.

Transitional on technical provisions

NN Group applies the transitional measures on technical provisions for its insurance businesses in Belgium and Spain. These transitional measures resulted in a reduction of EUR 627 million in technical provisions, contributing EUR 470 million (after tax) to Basic Own Funds before deductions as at 31 December 2021. The impact on Basic Own Funds after deductions and on Eligible Group Own Funds is partly mitigated because of the deduction of the excess non available Own Funds. Therefore, the net impact on Eligible Own Funds is EUR 362 million. These transitional measures had no impact on the SCR as at 31 December 2021.

Transitional on the risk-free interest rates

NN Group applies the transitional measures on the risk-free interest rates for its insurance business in Greece. These transitional measures resulted in a reduction of EUR 147 million in technical provisions as at 31 December 2021. The impact on Basic Own Funds after deductions and on Eligible Group Own Funds is partly mitigated because of higher excess non available Own Funds. Therefore, the net impact on Eligible Own Funds is EUR 115 million. These transitional measures had no impact on the SCR as at 31 December 2021.

Volatility adjustment

NN Group applies the yield curve as published by EIOPA for the calculation of the technical provisions under Solvency II. In line with Solvency II regulations, this yield curve includes a volatility adjustment component. As at 31 December 2021, the level of the VOLA for the Euro currency was 3 bps (31 December 2020: 7 bps). The application of the VOLA resulted in a reduction of EUR 495 million in technical provisions, contributing EUR 366 million (after tax) to Basic Own Funds after deductions and Eligible Own Funds as at 31 December 2021.

In the calculation of the SCR for the Partial Internal Model entities, NN Group assumes no change to the VOLA after a shock-event, but reflects the illiquidity of liabilities in the asset shocks to ensure appropriate solvency capital requirements. This approach is approved by DNB, in particular to ensure appropriate risk incentives on asset allocation decisions. NN Group also shocks all government bonds and its mortgage portfolio in the calculation of spread risk capital requirements for the Partial Internal Model entities. Under the Standard Formula no capital is required to be held against spread risk arising from these assets, whereas under the Partial Internal Model substantial capital is held against these risks.

If the VOLA would be excluded from the SCR calculation for Partial Internal Model entities, the spread risk on government bonds and mortgages would, in the opinion of NN Group, need to be adjusted accordingly. However, for the completion of QRT S.22.01.22 'Impact of long term guarantees and transitional measures' in the Appendix, NN Group is required to reflect only the impact of excluding the VOLA from Eligible Own Funds and the SCR, without adjusting for the spread risk on government bonds and mortgages.

D.3 Other liabilities

Subordinated debt, Debt securities issued and Other borrowed funds

In the IFRS balance sheet, subordinated debt, debt securities issued and other borrowed funds are reported at amortised cost. In the Solvency II balance sheet, these borrowings are reported at market value, excluding an adjustment for the change in NN Group's own credit risk after initial recognition. In the Solvency II value, the change in the own credit risk is not taken into account. The Solvency II value of subordinated debt is calculated using discounted cash flows based on current interest rates and credit spreads at issue date. The Solvency II value of other borrowed funds, is calculated by discounting expected future cash flows using a current market interest rate and credit spreads at issue date.

Valuation differences between IFRS and Solvency II for Subordinated debt of EUR 176 million and other borrowed funds of EUR 102 million represent the difference between amortised cost and market value, excluding an own credit element.

Valuation for Solvency purposes Capital management

Valuation for Solvency purposes continued

Presentation differences include the different presentation of accrued interest. Solvency II requires accrued interest to be presented as part of the interest-bearing liabilities ('dirty market value') and not separately as other liabilities as in the 2021 Consolidated annual accounts of NN Group ('clean market value'). In addition to this presentation difference, subordinated debt presented as equity under IFRS is presented as liability under Solvency II. Total presentation differences for subordinated debt amounted to EUR 1,851 million as at 31 December 2021.

Debt securities issued in IFRS are presented as other borrowed funds in Solvency II, causing a presentation difference of EUR -2,292 million.

The presentation differences in the other borrowed funds of EUR 8,134 million is for EUR 2,292 million transferred from Debt securities issued. The remaining part is mainly the cash collateral amounts received for derivatives.

Differences due to a different scope of consolidation amounted to EUR -6,719 million for the other borrowed funds as at 31 December 2021.

Customer deposits and other funds on deposit

NN Bank is the only group entity carrying customer deposits. As NN Bank is reported as Other Financial Sector entity and thus not consolidated for Solvency II purposes, no customer deposits and other funds on deposit are recognised in the Solvency II balance sheet. This results in a consolidation difference amounted to EUR -15,945 million as at 31 December 2021.

Non-trading derivatives

Main difference is due to different scope of consolidation and amounted to EUR -15 million which is related to NN Bank and NN Life Japan. Total presentation differences for Non-trading derivatives amounted to EUR 24 million as at 31 December 2021.

Liabilities for employee benefits

No significant liability for employee benefits exists in NN Group.

Deferred tax liabilities

In the Solvency II balance sheet, deferred tax assets and liabilities are recognised and valued in conformity with IFRS (reference is made to section D.1 'Assets' - Other assets). However, due to the differences in valuation of assets and liabilities as set out in sections D.1 'Assets', D.2 'Insurance and investment contracts' and D.3 'Other liabilities', EUR -3,843 million lower deferred tax liabilities are recognised in the Solvency II balance sheet as at 31 December 2021. Differences due to a different scope of consolidation amounted to EUR -516 million as at 31 December 2021.

Other liabilities

In the IFRS balance sheet, other liabilities are reported at the notional amount. In the Solvency II balance sheet, other liabilities are reported at market value.

Presentation differences amounted to EUR -5,983 million as at 31 December 2021 of which the main part (the cash collateral received) is transferred to Other borrowed funds. Presentation differences also include the different presentation of accrued interest. Solvency II requires accrued interest to be presented as part of the interest bearing liability ('dirty market value') and not separately as other liabilities as in the 2021 Consolidated annual accounts of NN Group ('clean market value'). Differences in valuation of other liabilities amounted to EUR -20 million as at 31 December 2021.

Differences due to a different scope of consolidation amounted to EUR -935 million as at 31 December 2021.

Contingent liabilities and provisions

Part of the other liabilities are the contingent liabilities and provisions. In the IFRS balance sheet, provisions are recognised when:

- · An entity has a present obligation (legal or constructive) as a result of a past event
- · It is probable that an outflow of resources embodying economic benefits will be required to settle the obligation
- · A reliable estimate can be made of the amount of the obligation

In the IFRS balance sheet, provisions are recognised for the amount representing the best estimate of the expenditure required to settle the present obligation at the end of the reporting period. Contingent liabilities are not recognised in the IFRS balance sheet. These are disclosed, unless the possibility of an outflow of resources embodying economic benefits is remote.

In the Solvency II balance sheet, all material contingent liabilities are recognised as liabilities for the expected present value of future cash flows required to settle the contingent liability over the lifetime of that contingent liability, using the basic risk-free interest rate term structure.

Valuation differences between IFRS and Solvency II for contingent liabilities and provisions represent:

- A recognition difference: contingent liabilities are not recognised in the IFRS balance sheet, but are recognised in the Solvency II balance sheet if the exposure can be reliably estimated
- A measurement difference: provisions are measured in the IFRS balance sheet using the best estimate outcome (i.e. the full amount that may be incurred), while Solvency II requires a provision for the probability weighted outcome (i.e. the probability multiplied by the impact of the differences as at 31 December 2021)

| В | u | S | ir | le | S | 5 6 | a | n | d |
|---|---|---|----|----|---|-----|---|---|---|
| p | | r | | n | m | | n | С | e |

Valuation for Solvency purposes Capital management

Valuation for Solvency purposes continued

For more details on other provisions and contingent liabilities, reference is made to Note 44 'Contingent liabilities and commitments' and Note 45 'Legal proceedings' in the 2021 Consolidated annual accounts of NN Group.

The valuation difference between IFRS and Solvency II for provisions and contingent liabilities had no material impact at 31 December 2021.

Expected profits in future premiums

For existing business, expected profits included in future premiums are reflected in the technical provisions and therefore contribute to the Own Funds. For more information on the expected profits in future premiums, reference is made to QRT S.23.01.22 'Own Funds' as included in the Appendix.

Outflow of economic benefits

For the expected timing of the outflows of economic benefits reference is made to Note 40 'Liabilities by maturity' in the 2021 Consolidated annual accounts of NN Group. Uncertainties surrounding the amount or timing of the outflows of economic benefits is described in the Liquidity Risk paragraph in Note 52 'Risk management' in the 2021 Consolidated annual accounts of NN Group. The uncertainties in amount or timing of other liability cash flows are low. Deviation risk was not taken into account in the valuation of the other liabilities.

Changes during 2021

No significant changes were made to the recognition and valuation bases nor on estimations of the other liabilities during the reporting period.

D.4 Alternative methods for valuation

Differences within NN Group

The bases, methods and main assumptions used at NN Group level for the valuation for Solvency II purposes does not differ materially from those used by any of its subsidiaries.

Alternative valuation methods used

Alternative valuation methods are used by NN Group to determine the fair value of assets and liabilities if quoted market prices in active markets are unavailable. Reference is made to Note 36 'Fair value of financial assets and liabilities' and Note 37 'Fair value of non-financial assets' in the 2021 Consolidated annual accounts of NN Group for more information on the valuation approaches used.

D.5 Any other information

Active markets

Information on the criteria used to assess whether markets are active is included in Note 1 'Accounting policies' in the 2021 Consolidated annual accounts of NN Group. The valuation methods used if the markets are inactive are described in Note 36 'Fair value of financial assets and liabilities'.

Estimation uncertainties

Reference is made to 'Strategy and value creation' in the 2021 Annual Report of NN Group for assumptions and judgments used including those about the future. For the major sources of estimation uncertainty, reference is made to Note 52 'Risk Management' in the 2021 Consolidated annual accounts of NN Group.

em of ernance Valuation for Solvency purpo Capital management

Capital management

E. Capital management

Introduction

This chapter of the SFCR contains information on the capital management of NN Group, including the reconciliation of IFRS equity to Solvency II Own Funds, NN Group's Minimum Capital Requirement ('MCR') and detailed information on NN Group's Partial Internal Model.

E.1 Own funds

Reference is made to Note 53 'Capital and liquidity management' in the 2021 Consolidated annual accounts of NN Group for:

- The objectives, policies and processes employed by NN Group for managing its Own Funds, including information on the time horizon used for business planning and on any material changes over the reporting period
- The structure, amount and quality of Own Funds, including the extent to which each material Own Fund item is available and subordinated, as well as its duration and any other features that are relevant for assessing its quality
- $\cdot~$ The amount of Eligible Own Funds to cover the SCR, classified by tiers and eligibility restrictions

Solvency II Basic Own Funds represent the excess of assets over liabilities in the Solvency II balance sheet and subordinated liabilities. It comprises the following items:

- · Paid-in ordinary share capital and the related share premium account
- · Paid-in preference shares and related share premium account
- · The amount equal to the value of net deferred tax assets
- A reconciliation reserve. The purpose of the reconciliation reserve is to reconcile the value of the above items to the total amount of the excess of assets over liabilities
- · Paid-in subordinated liabilities

NN Group did not have Ancillary Own Funds during 2021 or as at 31 December 2021.

Impact of long term guarantees and transitional measures

The quantification of the impact of changing the volatility adjustment to zero, the transitional on technical provisions and the transitional on interest rates on NN Group's financial position - represented by an adjustment on the amount of technical provisions, the SCR, the Basic Own Funds and the Eligible Own Funds - is included in Section D.2 and QRT S.22.01.22 'Impact of long term guarantees and transitional measures' in the Appendix.

Items deducted from Own Funds

Under Solvency II, Own Funds are reduced by 'foreseeable dividends, distributions and charges'. This requirement is different from reporting under IFRS where dividends are deducted from equity (and a corresponding liability is recognised) when they are declared and share buy-backs are deducted from equity (through 'treasury shares held') when these are executed.

| Βı | us | ine | ess | an | d |
|----|-----|-----|-----|----|---|
| pe | eri | for | ma | nc | e |

Valuation for Solvency purpo Capital management

Capital management continued

Recognition of 'foreseeable dividends, distributions and charges' under Solvency II are relevant in four different circumstances:

· Dividends (interim and final)

Under IFRS and Solvency II, dividends are deducted from equity when these are declared. Dividends are declared when these are approved. Interim dividends are approved when decided by the Executive Board. Final dividends are to be approved by the General meeting of Shareholders.

In addition, under Solvency II, proposed dividends that are not yet finally approved but form part of the appropriation of the net result for the year are foreseeable dividends as from the date the decision to distribute has been made by the Executive Board. If such decision is made after the balance sheet date but before the publication date, these are reflected as foreseeable dividends. Dividends that are approved after the balance sheet date and relate to the new period/year (i.e. are not part of the appropriation of the result for the period), are not reflected as foreseeable dividends at the reporting date.

· Coupons on undated notes

Certain funding transactions through undated perpetual notes with discretionary interest payments qualify as equity under IFRS. Under IFRS, the coupons on these notes are deducted from equity when these become irrevocably due. This implies that coupons are deducted from equity at the earlier of the following dates:

- On the date of payment
- On the date on which the otherwise discretionary payment becomes contractually required; this may be the case when the contract specifies triggers for mandatory coupon payment, such as the declaration/payment of dividend on ordinary shares and/or a purchase of own shares within a certain period
- Under Solvency II, certain undated perpetual notes are recognised as Solvency capital. Coupon payments on such instruments are
 considered to be distributions and fall under the requirements for 'foreseeable dividends, distributions and charges'. Whilst a coupon may
 be discretionary (and, as such, there is no contractual requirement to pay), in normal circumstances it is expected that these will be paid. As
 such, these must be recognised as a foreseeable distribution on an accrual basis. If and when a trigger occurred under IFRS and the full
 annual coupon is already recognised under IFRS, the same amount is recognised under Solvency II. Consequently, the deduction from
 Solvency II Own Funds is the higher of the accrued amount (if no liability is recognised under IFRS) and the full annual coupon (if recognised
 under IFRS).
- · Coupons on funding liabilities

Under IFRS, coupons on funding classified as liabilities are recognised on an accrual basis. Under Solvency II, certain funding liabilities are recognised as capital (Tier 1 or Tier 2). Coupons payable on these instruments are in scope of 'foreseeable dividends, distributions and charges'. Coupons are deducted from Own Funds on an accrual basis.

· Purchase of own shares

Under IFRS, (re)purchased own shares ('share buy-backs') are deducted from equity upon execution of the repurchase (the so-called 'trade date'). In case of a share purchase programme that is executed over time, execution takes place at different points in time and, therefore, deduction from equity occurs at every specific execution date.

Under Solvency II, when own shares are (re)purchased, these are considered to be distributions to shareholders. As such, they fall under the requirements for 'foreseeable dividends, distributions and charges'. Purchases of own shares become foreseeable when the Executive Board has decided on a purchase. In case of a share purchase programme that is executed over time, but is decided upon as one programme, the full (maximum) repurchase under the programme is deducted from Own Funds at the date the Executive Board approves the programme.

Foreseeable dividends, distributions and charges amount to EUR 646 million at 31 December 2021 and include the proposed final 2021 dividend of EUR 476 million, the remainder of the ongoing share buyback programme of EUR 44 million and the accrued coupons on the eligible subordinated debt of EUR 126 million.

Additional ratios

No additional ratios are disclosed in the Solvency and Financial Condition Report other than the ratios included in QRT S.23.01.22 'Own Funds' as included in the Appendix plus those that are included by reference into this report.

Analysis of significant changes in Own Funds

Reference is made to Note 53 'Capital and liquidity management' of the 2021 Consolidated annual accounts of NN Group for an analysis of significant changes in Own Funds.

Deferred tax under Solvency II

Reference is made to section E.6 'Any other information' of this SFCR.

The principal loss-absorbency mechanism

During 2021, subordinated liabilities issued by NN Group and recognised as Tier 1 solvency capital had no principal loss-absorbency mechanism in place.

System of governance

Valuation for Solvency purp

Capital management

Capital management continued

Reconciliation reserve

The reconciliation reserve - as presented in QRT S.23.01.22 'Own Funds' in the Appendix to this report - equals the total excess of assets over liabilities reduced by the following key elements:

- \cdot $\,$ Paid-in ordinary share capital and related share premium account
- \cdot $\,$ Paid-in preference shares and related share premium account
- \cdot The number of own shares held by NN Group
- \cdot $\,$ The amount equal to the value of net deferred tax assets
- · Foreseeable dividends, distributions and charges

Reconciliation IFRS equity to Own Funds

Reconciliation IFRS equity to Solvency II Basic Own Funds

| In EUR million | 2021 | 2020 |
|--|---------|---------|
| IFRS Shareholders' Equity | 32,888 | 36,731 |
| Minority interest | 266 | 277 |
| Elimination of deferred acquisition costs and intangible assets | -2,149 | -1,669 |
| Valuation differences on assets | 2,268 | 2,611 |
| Valuation differences on liabilities, including insurance and investment contracts | -18,687 | -25,582 |
| Deferred tax effect on valuation differences | 4,649 | 6,039 |
| Difference in treatment of non-Solvency II regulated entities | -951 | -1,082 |
| Excess of assets over liabilities | 18,284 | 17,325 |
| Subordinated loans | 4,383 | 4,498 |
| Foreseeable dividends and distributions | -646 | -595 |
| Basic Own Funds | 22,021 | 21,228 |

The differences between IFRS Shareholders' Equity in NN Group's 2021 Consolidated annual accounts and Solvency II Basic Own Funds of NN Group as at 31 December 2021 are mainly caused by:

- Consolidation differences: Other Financial Sector entities, including Institutions for Occupational Retirement Provision and insurance entities outside the European Economic Area (non-EEA) on equivalence basis (NN Life Japan) controlled by NN Group are not consolidated, but rather recognised as associate in the Solvency II balance sheet and measured based on local/relevant (sectoral) rules. The Own Funds of these entities are added separately to the Own Funds of NN Group
- The minority interest mainly relates to ABN AMRO Verzekeringen

· Valuation differences:

- Intangible assets are not recognised or recognised at nil under Solvency II
- Deferred acquisition costs are not recognised for Solvency II purposes
- Different measurement of:
- $\ensuremath{\circ}$ Loans and advances
- o Reinsurance contracts
- \circ Subordinated loans
- o Insurance and investment contract liabilities
- The other valuation differences mainly consist of the change in net Deferred Tax Assets or Deferred Tax Liabilities caused by using
- different valuations for some Solvency II balance sheet items whilst the tax base of these items remained the same
- · Other differences:
 - Subordinated loans which are recognised as Solvency II capital are included
 - Foreseeable dividends and distributions are recognised for Solvency II purposes when determining the Basic Own Funds

Reference is made to section D 'Valuation for Solvency Purposes' for more information on the valuation and consolidation differences between IFRS and Solvency II.

Own Funds issued by other group entities

Reference is made to Note 53 'Capital and liquidity management' of the 2021 Consolidated annual accounts of NN Group for the Own Funds issued by NN Group entities.

Intra-group transactions

NN Group Own Funds have been calculated net of any intra-group transactions with other Solvency II entities within the group, but including intra-group transactions with non-Solvency II entities are not eliminated.

Eligibility, transferability and fungibility of Own Funds

For the legal and supervisory limits on freely distributable capital, reference is made to Note 14 'Equity' of the NN Group 2021 Consolidated annual accounts. Reference is made to Note 53 'Capital and liquidity management' of the NN Group 2021 Consolidated annual accounts for the restrictions affecting eligibility, transferability and fungibility of Own Funds of NN Group and related undertakings.

E.2 Solvency Capital Requirement and Minimum Capital Requirement SCR

em of ernance Valuation for Solvency purpo

Capital management

Capital management continued

Reference is made to QRT S.25.02.22 in the Appendix and Note 52 'Risk management' of the 2021 Consolidated annual accounts of NN Group for the amount of the SCR split by risk categories.

NN Group determined the SCR including:

- Loss-absorbing capacity of technical provisions ('LAC TP'). LAC TP is the part of the technical provisions that can be used to absorb some of the SCR shock losses, as the expected future profit sharing to policyholders will be reduced if actual losses would arise. LAC TP is applicable to insurance policies with discretionary profit sharing
- Loss-absorbing capacity of deferred taxes ('LAC DT'). NN Group's total loss in a 1-in-200 adverse event would be offset by tax recoveries and these are recognised to the extent they are expected to be recoverable. The determination of LAC DT is significantly dependent on various assumptions and local regulatory requirements, such as capitalisation assumptions, the assumed investment returns and the projection period

Minimum Capital Requirement

| In EUR million | 2021 | 2020 |
|---|--------|--------|
| Eligible Own Funds to cover MCR | 16,093 | 15,230 |
| of which Tier 1 unrestricted | 13,378 | 12,484 |
| of which Tier 1 Restricted | 1,875 | 1,927 |
| of which Tier 2 | 840 | 819 |
| MCR (or the sum of the MCR of the related undertakings) | 4,204 | 4,096 |

The MCR for the group is calculated as the sum of the MCRs of the participating insurance and reinsurance undertakings.

Method of consolidation

Reference is also made to section D.1 'Assets' in this report for the methods used to consolidate entities within NN Group for Solvency II reporting purposes.

Deferred tax under Solvency II

Reference is made to section E.6 'Any other information' of this SFCR.

E.3 Use of the duration-based equity risk sub-module in the calculation of the Solvency Capital Requirement NN Group has not used the duration-based equity risk sub-module during the reporting period.

E.4 Differences between the Standard Formula and any Internal Model used Internal Model vs Standard Formula

NN Group applies a Partial Internal Model as it better reflects the risk profile of the Dutch insurance entities (namely NN Life, NN Non-life and NN Re) and facilitates better risk management purposes, whilst the Standard Formula adequately captures the risk profile of the international businesses and the ABN AMRO insurance entities. Vivat Non-life is included based on Standard Formula and NN Non-life is in the process of expanding the PIM to include former VIVAT Non-life business.

In particular:

- An Internal Model approach better reflects the specific assets and therefore the market risk in the portfolio of NN Life, NN Non-life and NN Re e.g. Real Estate risk, government bond risk and other credit spread risks
- The approach to the most significant non-market risks within NN Life such as longevity (trend uncertainty) and expense risk (closed block treatment) is better tailored to the specific portfolio characteristics and statutory reserves set up according to local company law
- An Internal Model approach better reflects the reinsured risks of NN Re (Netherlands) N.V. A significant proportion of the NN Re risks are a share of the NN Non-life risks where an Internal Model approach is applied. Variable Annuity risks are not adequately addressed by the Standard Formula. The Internal Model captures the combined market risks and the dynamics of the hedging programmes more accurately
- In the case of Disability/Morbidity Risks, the product features and experience in the Dutch market are different from those in the wider European market, e.g. greater emphasis is placed on claimants returning to work in the Netherlands
- In the case of the non-life catastrophe windstorm risk in P&C products, the Internal Model better reflects the risk profile in the NN Non-life portfolio which differs due to the type of property
- The Standard Formula diversification assumptions do not recognise all the diversification of risks that exist in the NN Life, NN Non-life and NN Re portfolios
- The Internal Model accounts for the volatility adjustment by means of an approach recognising the illiquidity of liabilities in the asset shocks.
 Reference is made to section D.2 (in paragraph 'Matching and volatility adjustment, transitional measures and transitional risk-free interest rate term structure') for further information on NN Group's volatility adjustment

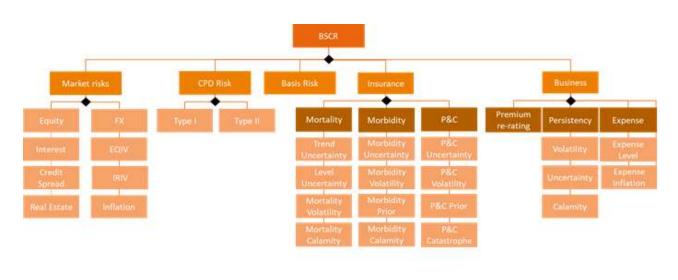
There are no differences between the Internal Models used at individual undertaking level and the Internal Model used to calculate the Group SCR.

| B | usiness and | System of | Risk | Valuation for | Capital |
|---|-------------|------------|---------|-------------------|------------|
| p | erformance | governance | profile | Solvency purposes | management |
| | | | | | |

Capital management continued

Risks covered by the Internal Model which are not - or differently - covered in the Standard Formula

Risk arises from the possibility that actual experience will adversely deviate from expectations, which results in economic losses for NN Group. In this respect, NN Group identified the following risk factors, and developed probability distributions for these various risk factors, as part of its Internal Model, which leads to the Basic Solvency Capital requirement ('BSCR'):



= Correlation matrix or diversifaciton factor

In addition to the risks covered in the Standard Formula, the Internal Model includes the following risks:

- · Inflation risk is defined as the risk associated with adverse changes in both realised and future expected inflation rates
- Equity implied volatility risk is defined as the possibility of adverse changes in Solvency II Own Funds due to adverse changes in the level of equity implied volatilities
- Interest rate risk is defined as implied volatility that refers to the possibility of adverse changes in Solvency II Own Funds due to adverse changes in the level of interest rate implied volatilities
- Foreign exchange risk is defined as implied volatility that refers to the possibility of adverse changes in Solvency II Own Funds due to adverse changes in the level of FX implied volatilities
- · Basis risk is the risk that occurs if the underlying asset or liability behaves differently than the underlying of the hedge instrument

em of ernance Valuation for Solvency purpo

Capital management

Capital management continued

The most important differences between Internal Model and Standard Formula in covered risk factors are:

· Interest Rate Risk:

- The Internal Model incorporates non-parallel shocks to the curve as well, instead of only two parallel shocks used in the Standard Formula
- The Internal Model allows for shocking negative interest rates, whereas the Standard Formula does not
- In the Internal Model, first, the shock is applied to the interest rates and then the resulting rates are extrapolated to the Ultimate Forward
 rate. Under the Standard Formula the interest rates are first extrapolated to the Ultimate Forward rate and afterwards the shock is
 applied
- The Internal Model takes into account the change of the risk margin in the interest rate shock scenarios, whereas the Standard Formula
 calculation assumes that the amount of risk margin does not change in the shock scenarios
- · Equity Risk:
- Level of shocks differs mainly because of the higher granularity in the Internal Model and calibration to the equity portfolio of NN Group
 Credit Spread Risk:
 - The Internal Model applies shocks to all fixed income assets, whereas the Standard Formula does not apply shocks to the government bonds issued by members of the European Union in their own currency
 - In the Internal Model mortgages are treated under Credit Spread Risk, whereas in the Standard Formula these are shocked as part of Counterparty Default Risk
 - In contrast to the Standard Formula, the Internal Model recognises that volatility of credit spreads on NN Group's assets is mitigated by the illiquid nature of the liabilities through the Aligned Reference Portfolio (ARP) approach
- Real Estate Risk:
- Shock applied in the Standard Formula is calibrated to historical prices observed in the UK property market, which is less representative for NN Group's portfolio, while the shocks in the Internal Model are calibrated to historical prices observed in the property markets for actual exposures of NN Group
- · Counterparty Default Risk:
- Counterparty Default Risk module in the Standard Formula includes shocks applied to mortgage exposure, which are included under the Credit Spread module in the Internal Model
- · Diversification within the Market Risk module:
 - Risk aggregation within the Internal Model is performed on different levels than in the Standard Formula: Internal Model captures the dependency between risk drivers, while Standard Formula correlates losses
- · Life Risk:
 - Under the Internal Model, longevity risk (i.e. longevity trend uncertainty) is based on a multiyear model, whereas under the Standard Formula the longevity risk is estimated by permanently decreasing all mortality rates by the same fixed percentage

Structure of the Partial Internal Model

The BSCR in the Partial Internal Model is calculated as follows: the aggregate total BSCR of Internal Model entities (namely NN Life, NN Non-life and NN Re) is combined with the aggregate total BSCR of the Standard Formula entities (international businesses, ABN AMRO insurance entities and Vivat Non-life) using a correlated sum, recognising a Solvency II regulation-based diversification between the Internal Model entities and the Standard Formula entities. At a lower level, diversification between the Internal Model entities is based on Internal Model, and between the Standard Formula entities is based on the Standard Formula.

Capital requirements for Operational Risk are calculated for all NN Group's modelled entities based on the Standard Formula and added to the combined BSCR. Next, loss absorption effects from technical provisions and taxes are included. Furthermore, capital requirements for non-modelled entities are added to come to the SCR for Solvency II Entities. Finally, non-Solvency II entities are added to come to the total SCR.

NN Non-life is in the process of expanding its Partial Internal Model (NN PIM) to include the former VIVAT Non-life business. Prior to the formal completion thereof, NN Schade calculates the SCR for the merged entity using the NN PIM including a TCLI. The TCLI amounts to EUR 116 million and resembles the impact of reporting the former VIVAT Non-life business on the Solvency II standard formula versus the NN PIM. Once the inclusion of the former Vivat Non-life business in the NN PIM is formally approved, the TCLI will cease to exist.

Valuation for Solvency purpos

Capital management continued

The table below shows the results for the steps described above.

| SCR | | |
|---|--------|--------|
| In EUR million | 2021 | 2020 |
| Internal Model entities | 8,499 | 8,156 |
| Standard Formula entities | 1,671 | 1,816 |
| Diversification | -273 | -333 |
| Partial Internal Model BSCR | 9,897 | 9,639 |
| | | |
| Operational Risk | 711 | 758 |
| Loss-Absorbing Capacity of Technical Provisions | -66 | -68 |
| Loss-Absorbing Capacity of Deferred Taxes | -2,225 | -2,225 |
| Transitional Capital Lock-In | 116 | 0 |
| Non-modelled Solvency II Entities | 73 | 62 |
| Solvency II entities | 8,506 | 8,166 |
| | | |
| Non-Solvency II entities | 1,334 | 1,368 |
| Total SCR | 9,840 | 9,534 |

The nature and appropriateness of the data used in the Internal Model

Market data is collected from pre-defined external data sources. All relevant market data must be used when it is available and is of sufficient quality for most of the market risk models NN Group uses standard well established market data sources, e.g. Refinitiv. The data is analysed for correctness as part of the calibration process.

Qualitative and quantitative information on the material sources of group diversification effects

The material group diversification effects arise from different sources:

- For diversification within market risks, reference is made to the 'Market risk capital requirements' table in Note 52 'Risk management' of the 2021 Consolidated annual accounts of NN Group
- · For other diversifications, reference is made to Note 52 'Risk management' of the 2021 Consolidated annual accounts of NN Group

Differences between Internal Model used at individual undertaking level and at the Group level

There are no differences between the Internal Model methodology used locally and at the Group level. The Group uses centrally developed models for market risk and counterparty default risk and for aggregation, which are also applied by all entities using Internal Models.

Entities in the scope of the Internal Model have their specific models for non-market risk, which are then aggregated at the Group level for the Group SCR calculation.

The use of the Internal Model

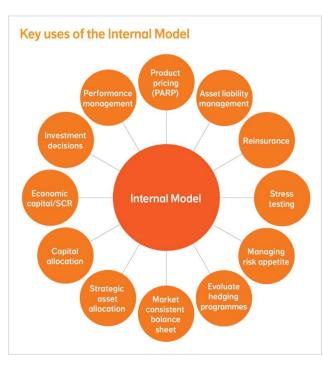
The Internal Model allows NN Group to treat different risk management activities in a consistent way:

- The model provides a framework which is consistent across risk types, businesses and the key uses such as market valuation, capitalisation, product pricing, investments, monitoring of risk appetite and risk mitigation/transfer
- The model facilitates adequate risk management at all levels of the organisation and provides a framework to measure, monitor and manage risks versus NN Group's risk appetite
- \cdot The model allows NN Group to manage risk in many different ways, e.g.:
- Manage individual risk types at a much more granular approach, i.e. a stochastic (loss distribution) approach
- Manage volatility in a stochastic rather than deterministic approach
- Supports valuation, scenario and stress analysis by running scenarios in a simple way using replicating portfolios
- The model allows NN Group to proactively define its risk measurement and management approach rather than awaiting (generic) industry changes to the Standard Formula

The Internal Model is used for different purposes (for instance NN Group uses the Internal Model to measure the Own Funds at Risk (or Regulatory Capital at Risk) across its entities). The Internal Model is used to measure and manage the risks at all levels within the company, thus covering the entire loss distribution. This information is not only used to determine the SCR to cover tail risks. It is also used for, amongst others, wider risk management, capital management and business decisions such as product pricing and asset allocation.

em of ernance aluation for olvency purpose Capital management

Capital management continued



The following diagram provides an overview of the key uses of the Internal Model.

The methods used in the Internal Model for determining the probability distribution for risks and the Solvency Capital Requirement

For the market risk models the Normal Inverse Gaussian ('NIG') distribution is mostly used. NIG distributions are a flexible set of distributions that allows modelling of fat-tailed and skewed distributions. For some market risk models, where fewer data points are available, the Normal distribution is used.

Where there is lack of annual data, higher frequency data is used for the calibration of the distribution parameters. The distribution is then annualised for the calculation of the SCR.

To assess the quality of the calibration, goodness-of-fit tests and back testing are applied.

Reference is made to Note 53 'Capital and liquidity management' in the 2021 Consolidated annual accounts of NN Group for more information on the entities in scope of NN Group's Internal Model.

E.5 Non-compliance with the Minimum Capital Requirement and non-compliance with the Solvency Capital Requirement

NN Group complied with the MCR and the SCR during the reporting period.

E.6 Any other information

Reference is made to Note 53 'Capital and liquidity management' in 2021 Consolidated annual accounts of NN Group for any other material information regarding the capital management of NN Group, including the cash capital position at the holding company, financial leverage and credit ratings of NN Group.

Deferred tax under Solvency II

The total deferred tax amount in Solvency II arises from:

- Taxable or deductible temporary differences because the carrying amount of assets or liabilities in the balance sheet differs from the tax base of those assets or liabilities. These differences multiplied by the tax rate are recognised as a net deferred tax liability or a net deferred tax asset (per legal entity or tax group) in the balance sheet. Reference is made to section D.1 'Assets' for the deferred tax asset recognised in the Solvency II balance sheet
- · Unused tax losses that are available for carry forward for tax purposes
- The Loss Absorbing Capacity of deferred taxes on the Solvency Capital Requirement ('LAC DT' on the SCR)

Not all valuation differences between the tax basis and Solvency II and SCR shocks will lead to deferred tax as certain elements are exempt for tax. For example: valuation differences on certain equity securities and the equity shock in the SCR on these securities do not result in a deferred tax effect when equity returns are exempt from tax. Therefore, these are excluded from the valuation differences and SCR amounts in order to arrive at the deferred tax balances for Solvency II.

| Bu | sines | ss an | d |
|----|-------|-------|---|
| pe | rforr | nanc | e |

tem of ernance Valuation for Solvency purpo

Capital management

Capital management continued

The total deferred tax amount for Solvency II is therefore built up in a number of steps:

deferred tax assets on unused tax losses

- +/- deferred tax assets/liabilities from valuation differences between IFRS and tax basis (except for non-taxable items)
 deferred tax asset/liability in the IFRS balance sheet (deferred tax for IFRS)
- +/- deferred tax assets/liabilities from valuation differences between Solvency II and IFRS (except for non-taxable items)
- = deferred tax asset/liability in the Solvency II balance sheet (deferred tax for Own Funds)
- + deferred tax on SCR (LAC DT on the SCR) (except for non-taxable items)
- = total deferred tax amount for Solvency II

The 'total deferred tax amount for Solvency II' represents the deferred tax position that would be reflected in a Solvency II balance sheet that is fully shocked in line with the SCR shock. Any net deferred tax asset/benefit - whether for IFRS, Own Funds or SCR - must be tested for recoverability. The general guidance on assessing recoverability is summarised as follows:

- Tax assets can only be recognised when it is concluded that their recoverability is probable. This applies to both deferred tax assets from timing differences, deferred tax assets from unused tax losses carried forward and the LAC DT on the SCR.
- · Deferred tax assets are recoverable when:
 - There are sufficient deferred tax liabilities relating to the same taxation authority and the same taxable entity. These deferred tax
 liabilities must be expected to reverse either in the same period as the tax asset or in periods into which a tax loss can be carried back or
 forward
 - It is probable that the entity will have sufficient taxable profit relating to the same taxation authority and the same taxable entity in the same period as the reversal of the deductible temporary difference (or in the periods into which a tax loss arising from the deferred tax asset can be carried back or forward)
 - Tax planning opportunities are available

Deferred taxes in the IFRS and Solvency II balance sheet are nominal, undiscounted, amounts. Therefore, recoverability testing also only considers nominal, undiscounted, amounts.

Specific Solvency II guidance applies to 'Sufficient taxable profit' as, different from IFRS, this refers to Solvency II based profits (before and after a shock event) and not to regular (IFRS-based) profits.

In order to assess the recoverability of deferred tax, the total deferred tax amount for Solvency II (i.e. deferred tax in the Solvency II balance sheet plus the LAC DT on the SCR) must be equal to or lower than the total recoverable deferred tax amount in a Solvency II environment.

The recoverable amount must be assessed at the legal entity level and may not include amounts from other entities in the Group, independent of existing fiscal unities or tax groups. While from a legal, tax and economic perspective the recoverability would benefit from the existence of a fiscal unity, and therefore the benefit from a fiscal unity is 'real', the Solvency II requirements prohibits reflecting the benefit of a fiscal unity in supporting the LAC DT on the SCR. The fiscal unity may be reflected in supporting the deferred tax asset in the Solvency II balance sheet.

The deferred tax asset and deferred tax liability in the IFRS balance sheet at 31 December 2021 amount to EUR 47 million and EUR 4,817 million respectively. A detailed breakdown of the deferred tax per underlying items is provided in Note 35 'Taxation' in the 2021 Consolidated annual accounts. The net position of EUR 4.8 billion relates mainly to invested assets (EUR 7.6 billion) and to net insurance liabilities (EUR 2.8 billion). Deferred taxes are recognised in the Solvency II balance sheet as a net amount for deferred tax asset or deferred tax liability to the extent that the amounts relate to the same tax and the same tax authority. Deferred tax on the consolidated NN Group Solvency II balance sheet consists of the sum of the deferred tax positions of all Solvency II entities within NN Group, including that of NN Group itself. The deferred tax asset and deferred tax liability in the Solvency II balance sheet at 31 December 2021 amount to EUR 853 million and EUR 458 million respectively. The net position of EUR 0.4 billion relates mainly to invested assets (EUR 6.6 billion) and to net insurance liabilities (EUR 7.0 billion).

From the deferred tax asset in the Solvency II balance sheet of EUR 853 million, an amount of EUR 458 million is supported by the reversion of the deferred tax liability. The remainder is supported by estimated future taxable profits.

Unused tax losses at 31 December 2021 amounted to EUR 511 million. From this amount, EUR 327 million is expected to be offset against future taxable profits, whereas EUR 184 million is not. Therefore, a deferred tax asset of EUR 81 million for unused tax losses is recognised at 31 December 2021 representing the EUR 327 million tax losses at the relevant tax rates. There are no significant unrecognised deferred tax assets on temporary valuation differences.

As the total deferred tax amount for Solvency II (i.e. the deferred tax asset that exists in a fully shocked SCR balance sheet) is the highest amount, it acts as starting point for the recoverability test. This total amount reflects the differences between the tax values and the Solvency II values for all assets and liabilities and the tax benefit on the SCR. Only if the total deferred tax is non-recoverable, the recoverability of the deferred tax in Own Funds becomes separately relevant.

It is reasonable to assume that NN Group can continue as a going concern after the shock. The tax recoverability test of NN Group is performed on this basis.

tem of ernance Valuation for Solvency purpo

Capital management

Capital management continued

The total recoverable deferred tax amount in a Solvency II environment may come from various sources and includes both recoverability from items that never impact taxable profits and reverse over time as well as sources of profits and losses that would emerge in a Solvency II environment or a Solvency II environment after a SCR-type shock would have occurred. The recoverability is therefore based on an estimation of the total taxable results (including both income and expenses) that can be expected in a Solvency II environment after the shock. The sources of recoverability include all components of the estimated future taxable results, irrespective whether these are income ('profit') or expense ('loss'). In this calculation the Dutch corporate income tax rate of 25.8% as of 2022, that was enacted in December 2021, is used.

The following items are included in determining the total recoverable deferred tax amount:

- · The amount of the risk margin in the technical provision
- · Taxable return on capital after the shock and net of expected dividends
- Taxable part of investment spread in excess of interest accretion on liabilities and funding costs over their (expected average) remaining duration.
- · Profits from estimated new business
- · Other taxable items

The most important assumption in determining estimated future taxable profits to support the DTA and LAC DT is the investment spread that is used both to determine the taxable return on capital after the shock and the taxable part of investment spread in excess of interest accretion on liabilities and funding costs. This investment spread after shock is assumed to be similar to the investment spread before shock (i.e. the positive impact on spreads from the recovery after shock is not taken into account) and the spreads are set at the same level as used for other purposes (including strategic asset allocation and business and capital planning).

In determining the total recoverable deferred tax amount, the uncertainty around future taxable profits and the increasing degree of uncertainty in future taxable profits as the projection horizon becomes longer, are taken into account. This is done by excluding certain profit sources, setting conservative assumptions and/or calculating various alternative scenarios to assess the (potential) impact of these scenarios on the LAC DT. Scenarios that are used to reflect uncertainty are based on the business and risk profile of the business units and could include scenarios of higher/lower technical results (impacting the release of the risk margin), higher/lower investment spreads (impacting the investment return in excess of interest accretion on liabilities) and higher/lower new business profits. By applying multiple scenarios in which the relevant uncertainties occur, the quantification of the uncertainties and the LAC DT impact are calculated with a weighted average of the outcomes of those scenarios and reflected in the recognised LAC DT.

The LAC DT recognised as at 31 December 2021 was EUR 2,225 million. This LAC DT was supported by expected taxable profits for the current year and future years. NN Group has sufficient expected taxable profits to support the total LAC DT recognised. The LAC DT in the consolidated SCR of NN Group consists of the sum of the LAC DT of all Solvency II entities within NN Group, adjusted for the group diversification effects.

The net deferred tax asset is classified as Tier 3 capital. Tier 3 capital cannot exceed 15% of the Group Consolidated SCR.

| | Available | Eligibility | Available | Eligibility Eligibility restriction |
|------------------------------------|-----------|-------------|-----------|---|
| | Own Funds | Own Funds | Own Funds | Own Funds |
| | 2021 | 2021 | 2020 | 2020 |
| Tier 1 | 15,252 | 15,252 | 14,411 | 14,411 More than one third of total EOF |
| Of which: | | | | |
| – Unrestricted Tier 1 | 13,377 | 13,377 | 12,484 | 12,484 Not applicable |
| – Restricted Tier 1 | 1,875 | 1,875 | 1,927 | 1,927 Less than 20% of Tier 1 |
| | | | | |
| Tier 2 + Tier 3 | 3,270 | 3,270 | 3,217 | 3,217 Less than 50% of SCR |
| Tier 2 | 2,422 | 2,422 | 2,484 | 2,484 |
| Tier 3 | 848 | 848 | 733 | 733 Less than 15% of SCR; |
| | | | | Less than one third of total EOF |
| | | | | |
| Non-Solvency II regulated entities | 2,404 | 2,404 | 2,400 | 2,400 |
| Total Own Funds | 20,927 | 20,927 | 20,028 | 20,028 |

Eligible Own Funds to cover the Solvency Capital Requirement

As at 31 December 2021, the total net DTA was EUR 853 million. From this amount, EUR 848 million was recognised as Tier 3 basic own funds and Tier 3 eligible own funds capital following the relevant limits. Further information on Tiering is included in Note 53 'Capital and liquidity management' in the 2021 Consolidated annual accounts of NN Group.

Valuation for Solvency purp Capital management

Capital management continued

Subsequent events

ABN AMRO life insurance subsidiary

In February 2022 NN Group, ABN AMRO Bank and their joint venture ABN AMRO Verzekeringen announced that they have reached an agreement to sell the life insurance subsidiary of ABN AMRO Verzekeringen to Nationale-Nederlanden Levensverzekering Maatschappij N.V. (NN Life & Pensions). ABN AMRO Verzekeringen is a joint venture between NN Group (51%) and ABN AMRO Bank (49%). The life insurance subsidiary of ABN AMRO Verzekeringen is already consolidated by NN Group and, therefore, this transaction will not have significant impact on NN Group.

Share buyback programmes

In February 2022 NN Group announced that it will execute an open market share buyback programme for an amount of EUR 250 million. The programme will be executed within 12 months and commenced on 1 March 2022. NN Group also announced in February that it will execute an additional open market share buyback programme for an amount of EUR 750 million after completion of the sale of NN IP. This intended additional share buyback programme is expected to be completed before 1 March 2023. Both share buybacks will be deducted in full from Solvency II Own Funds in the first half of 2022 and are estimated to reduce NN Group's Solvency II ratio by approximately 10%-points.

System of governance

Risk

profile

Valuation for Solvency purposes Capital management

Appendix

Appendix: Quantitative Reporting Templates that form part of the Solvency and Financial Condition Report

This appendix includes certain Quantitative Reporting Templates ('QRTs') of NN Group, required to be reported to DNB and to be publicly disclosed:

| Reference number | Title | Description |
|------------------|--|--|
| | | Balance sheet information using Solvency II |
| S.02.01.02 | Balance sheet | valuation methodology |
| | | Information on premiums, claims and |
| | | expenses using the valuation and recognition |
| | Premiums, claims and expenses by line of | principles used in NN Group's Consolidated |
| S.05.01.02 | business | annual accounts |
| | | Information on premiums, claims and |
| | | expenses by country using the valuation and |
| | | recognition principles used NN Group's |
| S.05.02.01 | Premiums, claims and expenses by country | Consolidated annual accounts |
| | Impact of long term guarantees and | Information on the impact of the long term |
| S.22.01.22 | transitional measures | guarantee and transitional measures |
| | | Information on Own Funds, including basic |
| S.23.01.22 | Own Funds | Own Funds |
| | | Information on the Solvency Capital |
| | | Requirement calculated using the Standard |
| S.25.02.22 | Solvency Capital Requirement | Formula and a Partial Internal Model |
| | | Information on the undertakings in the scope |
| S.32.01.22 | Undertakings in the scope of the Group | of the Group |

All amounts in this appendix are recorded in EUR 1,000.

System of governance

Risk

profile

Valuation for Solvency purposes Capital management

Appendix continued

S.02.01.02 Balance sheet

| S.UZ.UI.UZ Balance sneet | | Solvency II value |
|--|-------|-------------------|
| | - | C0010 |
| Assets | | |
| Goodwill | R0010 | |
| Deferred acquisition costs | R0020 | |
| Intangible assets | R0030 | |
| Deferred tax assets | R0040 | 852,845 |
| Pension benefit surplus | R0050 | |
| Property, plant & equipment held for own use | R0060 | 328,215 |
| Investments (other than assets held for index-linked and unit-linked contracts) | R0070 | 118,759,502 |
| Property (other than for own use) | R0080 | 2,719,326 |
| Holdings in related undertakings, including participations | R0090 | 9,522,277 |
| Equities | R0100 | 5,537,268 |
| Equities - listed | R0110 | 5,245,325 |
| Equities - unlisted | R0120 | 291,944 |
| Bonds | R0130 | 83,115,111 |
| Government Bonds | R0140 | 54,371,726 |
| Corporate Bonds | R0150 | 26,187,829 |
| Structured notes | R0160 | 507,659 |
| Collateralised securities | R0170 | 2,047,898 |
| Collective Investments Undertakings | R0180 | 9,278,218 |
| Derivatives | R0190 | 6,747,697 |
| Deposits other than cash equivalents | R0200 | 1,605,820 |
| Other investments | R0210 | 233,785 |
| Assets held for index-linked and unit-linked contracts | R0220 | 37,535,156 |
| Loans and mortgages | R0230 | 50,086,888 |
| Loans on policies | R0240 | 536,972 |
| Loans and mortgages to individuals | R0250 | 34,077,385 |
| Other loans and mortgages | R0260 | 15.472.531 |
| Reinsurance recoverables from: | R0270 | -267,133 |
| Non-life and health similar to non-life | R0280 | 219,958 |
| Non-life excluding health | R0290 | 211,908 |
| Health similar to non-life | R0300 | 8,050 |
| Life and health similar to life, excluding health and index-linked and unit-linked | R0310 | -458,745 |
| Health similar to life | R0320 | 53.189 |
| Life excluding health and index-linked and unit-linked | R0330 | -511,934 |
| Life index-linked and unit-linked | R0340 | -28,346 |
| Deposits to cedants | R0350 | 6,756 |
| Insurance and intermediaries receivables | R0360 | 497,819 |
| Reinsurance receivables | R0370 | 140,488 |
| Receivables (trade, not insurance) | R0380 | 395,617 |
| Own shares (held directly) | R0390 | 555,017 |
| Amounts due in respect of own fund items or initial fund called up but not yet paid in | R0400 | |
| Cash and cash equivalents | R0400 | 913,302 |
| Any other assets, not elsewhere shown | R0410 | 221,475 |
| Total assets | R0420 | 209,470,929 |
| | K0300 | 209,470,929 |

| Bu | sin | ess | and |
|----|-----|-----|-----|
| pe | rfo | rma | nce |

Appendix continued

System of governance

Risk

profile

Valuation for Solvency purposes Capital management

| | Solvency II value |
|---|-------------------|
| | C0010 |
| Liabilities | 2 0 2 0 2 0 0 |
| Technical provisions – non-life R0510 | |
| Technical provisions – non-life (excluding health) R0520 | , - , |
| Technical provisions calculated as a whole R0530 | |
| Best Estimate R054 | // |
| Risk margin R0550 | - / |
| Technical provisions - health (similar to non-life) R056 | , |
| Technical provisions calculated as a whole R057 | |
| Best Estimate R058 | - / |
| R059 | -, - |
| | 131,388,933 |
| Technical provisions - health (similar to life) R0610 | ,, |
| Technical provisions calculated as a whole R062 |) |
| Best Estimate R0630 | 3,739,813 |
| Risk margin R064 | 450,818 |
| Technical provisions – life (excluding health and index-linked and unit-linked) R0650 | 127,198,301 |
| Technical provisions calculated as a whole R066 | 1 |
| Best Estimate R067 | 121,587,377 |
| Risk margin R068 | 5,610,924 |
| Technical provisions – index-linked and unit-linked R0690 | 38,350,534 |
| Technical provisions calculated as a whole R0700 | 1 |
| Best Estimate R071 | 37,821,872 |
| Risk margin R072 | 528,662 |
| Other technical provisions R073 | 1 |
| Contingent liabilities R074 | 1,138 |
| Provisions other than technical provisions R0750 | 103,391 |
| Pension benefit obligations R076 | 105,975 |
| Deposits from reinsurers R077 | 63,309 |
| Deferred tax liabilities R078 | 457,746 |
| Derivatives R079 | 1,912,521 |
| Debts owed to credit institutions R080 | 5,757,740 |
| Financial liabilities other than debts owed to credit institutions R081(| 3,059,943 |
| Insurance & intermediaries payables R0820 | 1,184,300 |
| Reinsurance payables R083 | 112,196 |
| Payables (trade, not insurance) R084 | 1,075,793 |
| Subordinated liabilities R085 | |
| Subordinated liabilities not in Basic Own Funds R086 |) |
| Subordinated liabilities in Basic Own Funds R0870 | |
| Any other liabilities, not elsewhere shown R088 | // |
| | 191,187,323 |
| Excess of assets over liabilities R100 | 18,283,607 |

| | _ | | c | | | | | _ |
|---|---|---|----|--|---|----|---|---|
| n | | r | F. | | m | ır | c | |

Risk

profile

Valuation for Solvency purposes Capital management

Appendix continued

S.05.01.02 Premiums, claims and expenses by line of business

| S.05.01.02 Premiums, claims a | Line of Business for: non-life insurance and reinsurance obligations (direct | | | | | | | | | |
|---|--|---------------------------------|-----------------------------------|--|--|--------------------|---|---|-----------------------------------|---------------------------------------|
| - | business and accepted proportional reinsurance) | | | | | | Fire and | | | |
| | | Medical expense insurance | Income protection insurance | Workers' compen- sation insurance | Motor vehicle liability insurance | motor insurance | Marine, aviation and transport insurance | other damage to property insurance | General liability insurance | Credit and suretyship insurance |
| Premiums written | | C0010 | C0020 | C0030 | C0040 | C0050 | C0060 | C0070 | C0080 | C0090 |
| | | | | | | | | 1,188,19 | | |
| Gross - Direct Business | R0110 | 329 | 522,678 | | 513,582 | 387,507 | 102,952 | 1,100,19 | 299,593 | |
| Gross - Proportional reinsurance | NOTIO | 525 | 522,070 | | 515,502 | 307,307 | 102,552 | 1 | 233,333 | |
| accepted | R0120 | | | | | | 23 | 3,541 | 720 | |
| Gross - Non-proportional | 10120 | | | | | | | 3,341 | 720 | |
| reinsurance accepted | R0130 | | | | | | | | | |
| Reinsurers' share | R0140 | | 11,739 | | 767 | 27 | 141 | 73,555 | 363 | |
| | 10140 | | 11,755 | | 707 | 27 | 141 | 1,118,17 | 505 | |
| Net | R0200 | 329 | 510,938 | | 512,815 | 387,480 | 102,835 | 1,110,17 7 | 299,949 | |
| Premiums earned | R0200 | 529 | 510,958 | | 512,015 | 307,400 | 102,855 | / | 299,949 | |
| | | | | | | | | 1,204,11 | | |
| Gross - Direct Business | R0210 | 84 | 522,705 | | 516,615 | 392,948 | 103,411 | 1,204,11 | 302,446 | |
| | RUZIU | 04 | 522,705 | | 510,015 | 592,940 | 105,411 | 0 | 502,440 | |
| Gross - Proportional reinsurance accepted | R0220 | | | | 27 | | 23 | 3,541 | 314 | |
| Gross - Non-proportional | RUZZU | | | | 27 | | 25 | 5,541 | 514 | |
| reinsurance accepted | R0230 | | | | | | | | | |
| Reinsurers' share | R0230 | | 11,733 | | 752 | 27 | 225 | 70,947 | 361 | |
| | KUZ4U | | 11,755 | | 732 | 27 | 225 | 1,136,70 | 501 | |
| Net | R0300 | 84 | 510,971 | | 515,889 | 392,920 | 103,210 | 1,130,70 | 302,398 | |
| Claims incurred | KU300 | 04 | 510,971 | | 515,005 | 392,920 | 105,210 | 4 | 302,390 | |
| Gross - Direct Business | R0310 | 3 | 298,815 | | 402,788 | 172,278 | 35,767 | 540,364 | 184,548 | |
| Gross - Proportional reinsurance | K0310 | 5 | 290,015 | | 402,700 | 1/2,2/0 | 55,707 | 540,504 | 104,540 | |
| accepted | R0320 | | -395 | | -91 | | -1.533 | -2,076 | -4,554 | |
| • | R0320 | | -393 | | -91 | | -1,555 | -2,070 | -4,554 | |
| Gross - Non-proportional reinsurance accepted | R0330 | | | | | | | | | |
| Reinsurers' share | R0340 | | 3,632 | | 8,457 | -282 | -4,150 | 26,542 | 452 | |
| Net | R0400 | 3 | 294,788 | | 394,240 | 172,560 | 38,385 | 511,746 | 179,542 | |
| | K0400 | 5 | 294,700 | | 594,240 | 172,500 | 30,303 | 511,740 | 179,542 | |
| Changes in other technical provisions | | | | | | | | | | |
| <u>!</u> | D0410 | | 1,286 | | | | | | | |
| Gross - Direct Business | R0410 | | 1,280 | | | | | | | |
| Gross - Proportional reinsurance | R0420 | | | | | | | | | |
| accepted Gross Non proportional | NU42U | | | | | | | | | |
| Gross - Non- proportional reinsurance accepted | R0430 | | | | | | | | | |
| Reinsurers' share | | | | | | | | | | |
| | R0440 | | 1 200 | | | | | | | |
| Net Exponence incurred | R0500 | 607 | 1,286 | | 101 572 | 122 720 | 22.450 | 100 007 | 140 104 | |
| Expenses incurred | R0550 | 683 | 151,191 | | 191,573 | 133,736 | 33,456 | 468,837 | 148,194 | |
| Other expenses | R1200 | | | | | | | | | |
| Total expenses | R1300 | | | | | | | | | |

| Bu | Isin | ess | an | d |
|----|------|-----|----|---|
| pe | rfo | rma | | е |

Risk

profile

Valuation for Solvency purposes Capital management

| | Line of Busine reinsurance ob | | insurance and t business and | | | | | |
|------------------------------|----------------------------------|---------------|---------------------------------|------------------|-------------------|------------------------|-------------|-----------|
| | accept | ed proportion | al reinsurance) | Line of Business | for: accepted n | on-proportional | reinsurance | Total |
| | Legal | | Miscella- | | | Marine, | | |
| | expenses insurance | Accistanco | neous financial loss | Health | Casualty | aviation, transport | Property | |
| | C0100 | C0110 | C0120 | C0130 | Costanty CO140 | C0150 | C0160 | C0200 |
| Premiums written | | | | | | | | |
| Gross - Direct Business R011 | 127,666 | 32,065 | 76,750 | | | | | 3,251,314 |
| Gross - Proportional | | | | | | | | |
| reinsurance accepted R012 | 0 | | | | | | | 4,284 |
| Gross - Non-proportional | | | | | | | | |
| reinsurance accepted R013 | כ | | | | | | | |
| Reinsurers' share R014 | 122,319 | 82 | 81 | | | | | 209,075 |
| Net R020 | 5,347 | 31,983 | 76,669 | | | | | 3,046,523 |
| Premiums earned | | | | | | | | |
| Gross - Direct Business R021 | 127,932 | 33,749 | 76,139 | | | | | 3,280,139 |
| Gross - Proportional | | | | | | | | |
| reinsurance accepted R022 | 0 | | | | | | | 3,905 |
| Gross - Non-proportional | | | | | | | | |
| reinsurance accepted R023 | כ | | | | | | | |
| Reinsurers' share R024 | 122,182 | 80 | 80 | | | | | 206,388 |
| Net R030 | 5,751 | 33,669 | 76,059 | | | | | 3,077,656 |
| Claims incurred | | | | | | | | |
| Gross - Direct Business R031 | 39,629 | 5,266 | 56,857 | | | | | 1,736,316 |
| Gross - Proportional | | | | | | | | |
| reinsurance accepted R032 | 0 | | 862 | | | | | -7,787 |
| Gross - Non-proportional | | | | | | | | |
| reinsurance accepted R033 | כ | | | | | | | |
| Reinsurers' share R034 | 35,212 | 160 | -53 | | | | | 69,969 |
| Net R040 | 0 4,417 | 5,106 | 57,772 | | | | | 1,658,559 |
| Changes in other technical | | | | | | | | |
| provisions | | | | | | | | |
| Gross - Direct Business R041 |) | | | | | | | 1,287 |
| Gross - Proportional | | | | | | | | |
| reinsurance accepted R042 | כ | | | | | | | |
| Gross - Non- proportional | | | | | | | | |
| reinsurance accepted R043 | 0 | | | | | | | |
| Reinsurers' share R044 | 0 | | | | | | | |
| Net R050 | 0 | | | | | | | 1,287 |
| Expenses incurred R055 | -4,581 | 10,504 | 16,366 | | | | | 1,149,960 |
| Other expenses R120 | 0 | | | | | | | 7,093 |
| Total expenses R130 |) | | | | | | | 1,157,053 |

| В | us | in | ess | and | |
|---|----|----|-----|------|--|
| n | | | rma | ince | |

Risk

profile

Valuation for Solvency purposes Capital management

| Appendix | continued |
|----------|-----------|
|----------|-----------|

| | | Life reinsurance | | | | | | | | |
|--|-------|--------------------|-------------------------|-------------------------------------|--------------------|--|--|-------------------|--------------|------------|
| | | | | Line | e of Business fo | or: life insuran | | | obligation | s Total |
| | | Health | with profit partici- | Index-linked and unit- linked | Other life | insurance contracts and relating to health insurance | Annuities stemming from non- life insurance contracts and relating to insurance obligations other than health insurance | Health reinsu- | Life reinsu- | |
| | | insurance C0210 | pation C0220 | insurance | insurance C0240 | obligations | - | rance | rance | |
| Premiums written | | 0210 | 0220 | C0230 | 0240 | C0250 | C0260 | C0270 | C0280 | C0300 |
| | | 1,117,04 | | | | | | | | |
| Gross | R1410 | 1,117,04 | 800 409 | 3,038,226 | 6 068 252 | | | | 32 311 | 11,056,240 |
| Reinsurers' share | R1420 | 27,656 | 47,882 | , , | 1,232,746 | | | | - | 1,315,863 |
| | | 1,089,38 | | 2,002 | | | | | 0,000 | |
| Net | R1500 | _,,5 | 752.527 | 3,036,345 | 4.835.506 | | | | 26,613 | 9,740,376 |
| Premiums earned | | | - /- | | ,, | | | | | -, -, |
| | | 1,116,84 | | | | | | | | |
| Gross | R1510 | 0 | 801,145 | 3,038,152 | 6,066,743 | | | | 32,311 | 11,055,191 |
| Reinsurers' share | R1520 | 27,656 | 47,770 | 1,881 | 1,232,626 | | | | 5,698 | 1,315,632 |
| | | 1,089,18 | | | | | | | | |
| Net | R1600 | 4 | 753,374 | 3,036,271 | 4,834,117 | | | | 26,613 | 9,739,559 |
| Claims incurred | | | | | | | | | | |
| | | | 1,841,91 | | | | | | | |
| Gross | R1610 | 789,410 | | 2,714,772 | 6,260,346 | | | 354 | 37,064 | 11,643,859 |
| Reinsurers' share | R1620 | 5,721 | 36,636 | 560 | 952,028 | | | | 4,341 | 999,286 |
| | | | 1,805,27 | | | | | | | |
| Net | R1700 | 783,689 | 8 | 2,714,212 | 5,308,317 | | | 354 | 32,723 | 10,644,573 |
| Changes in other technical provisions | | | | | | | | | | |
| Gross | R1710 | -111,723 | 538,505 | -4,129,100 | -389,772 | | | | | -4,091,786 |
| Reinsurers' share | R1720 | 447 | 5 | 8,087 | -272,316 | | | | -1,670 | -265,446 |
| Net | R1800 | -112,170 | 538,500 | -4,137,187 | -117,456 | | | | 1,974 | -3,826,339 |
| Expenses incurred | R1900 | 307,121 | 224,688 | 356,092 | 1,047,117 | | | 73 | 17,958 | 1,953,049 |
| Other expenses | R2500 | | | | | | | | | 5,508 |
| Total expenses | R2600 | | | | | | | | | 1,958,557 |

Risk

profile

Valuation for Solvency purposes Capital management

Appendix continued

S.05.02.01 Premiums, claims and expenses by country

| | | Total for top 5 countries and home country (by amount o Home country | | | | | ross premiums written) | Total |
|---|-------|---|---------------------|-------------------|-----------------------|-------------------|---------------------------|-----------|
| | | | C0020 | C0030 | C0040 | C0050 | C0060 | |
| | | | BE - Kingdom | 0 | DO Demenie | SK - Slovak | • | |
| | | C0080 | of Belgium C0090 | of Spain C0100 | RO - Romania C0110 | Republic C0120 | of Poland C0130 | C0140 |
| Premiums written | | | 60050 | 0100 | | 0110 | 60150 | 0140 |
| Gross - Direct Business | R0110 | 3,017,190 | 125,418 | 48,609 | 17,362 | 24,245 | 17,248 | 3,250,072 |
| Gross - Proportional reinsurance accepted | R0120 | 3,967 | i | -45 | · · · | | i | 3,922 |
| Gross - Non-proportional reinsurance | | | | | | | | |
| accepted | R0130 | -46 | | | | | | -46 |
| Reinsurers' share | R0140 | 186,677 | 2,351 | 11,811 | 7,543 | 534 | 159 | 209,075 |
| Net | R0200 | 2,834,433 | 123,067 | 36,753 | 9,819 | 23,711 | 17,089 | 3,044,872 |
| Premiums earned | | | | | | | | |
| Gross - Direct Business | R0210 | 3,054,649 | 125,210 | 46,622 | 16,781 | 24,018 | 11,801 | 3,279,081 |
| Gross - Proportional reinsurance accepted | R0220 | 3,587 | | -45 | | | | 3,542 |
| Gross - Non-proportional reinsurance | | | | | | | | |
| accepted | R0230 | -46 | | | | | | -46 |
| Reinsurers' share | R0240 | 184,565 | 2,351 | 11,227 | 7,543 | 534 | 168 | 206,388 |
| Net | R0300 | 2,873,626 | 122,858 | 35,350 | 9,239 | 23,484 | 11,633 | 3,076,190 |
| Claims incurred | | | | | | | | |
| Gross - Direct Business | R0310 | 1,637,034 | 61,758 | 28,476 | 2,567 | 5,027 | 3,394 | 1,738,256 |
| Gross - Proportional reinsurance accepted | R0320 | -5,946 | -191 | -235 | | | | -6,372 |
| Gross - Non-proportional reinsurance | | | | | | | | |
| accepted | R0330 | 3,664 | -3,461 | | | | 8 | 211 |
| Reinsurers' share | R0340 | 55,102 | 6,424 | 6,933 | 1,195 | 210 | 305 | 70,169 |
| Net | R0400 | 1,579,649 | 51,682 | 21,308 | 1,372 | 4,817 | 3,097 | 1,661,925 |
| Changes in other technical provisions | | | | | | | | |
| Gross - Direct Business | R0410 | | 1,330 | | | -44 | | 1,286 |
| Gross - Proportional reinsurance accepted | R0420 | | | | | | | |
| Gross - Non-proportional reinsurance | | | | | | | | |
| accepted | R0430 | | | | | | | |
| Reinsurers' share | R0440 | | | | | | | |
| Net | R0500 | | 1,330 | | | -44 | | 1,286 |
| Expenses incurred | R0550 | 1,041,481 | 67,343 | 13,573 | 7,030 | 12,741 | 6,430 | 1,148,598 |
| Other expenses | R1200 | | | | | | | 6,922 |
| Total expenses | R1300 | | | | | | | 1,155,520 |

System of governance

Risk

profile

Valuation for Solvency purposes Capital management

| | | Home country | Total for top 5 | countries and | home country (| by amount of g | ross premiums written) | Total |
|---------------------------------------|-------|--------------|-----------------|---------------|----------------|------------------|---------------------------|------------|
| | | - country | C0020 | C0030 | C0040 | C0050 | C0060 | |
| | | | | BE - Kingdom | HE - Hellenic | ES - Kingdom | | |
| | | | JP - Japan | of Belgium | Republic | of Spain | of Poland | |
| | | C0080 | C0090 | C0100 | C0110 | C0120 | C0130 | C0140 |
| Premiums written | | | | | | | | |
| Gross | R1410 | 4,638,728 | 3,389,629 | 769,156 | 530,700 | 559 <i>,</i> 847 | 368,183 | 10,256,243 |
| Reinsurers' share | R1420 | 913,629 | 317,634 | 14,894 | 5,164 | 44,954 | 3,075 | 1,299,350 |
| Net | R1500 | 3,725,099 | 3,071,996 | 754,262 | 525,535 | 514,894 | 365,108 | 8,956,894 |
| Premiums earned | | | | | | | | |
| Gross | R1510 | 4,639,735 | 3,389,629 | 769,156 | 530,700 | 558,486 | 368,183 | 10,255,889 |
| Reinsurers' share | R1520 | 913,629 | 317,634 | 14,894 | 5,164 | 44,723 | 3,075 | 1,299,119 |
| Net | R1600 | 3,726,106 | 3,071,996 | 754,262 | 525,535 | 513,763 | 365,108 | 8,956,770 |
| Claims incurred | | | | | | | | |
| Gross | R1610 | 6,796,071 | 2,309,525 | 960,538 | 316,589 | 495,928 | 237,911 | 11,116,562 |
| Reinsurers' share | R1620 | 874,469 | 62,309 | 10,466 | 3,114 | 40,465 | 1,984 | 992,807 |
| Net | R1700 | 5,921,603 | 2,247,216 | 950,072 | 313,475 | 455,463 | 235,928 | 10,123,756 |
| Changes in other technical provisions | | | | | | | | |
| Gross | R1710 | -2,607,147 | -695,657 | 20,578 | -179,657 | -236,787 | -71,464 | -3,770,134 |
| Reinsurers' share | R1720 | -70,582 | -203,054 | 3,580 | 187 | 3,147 | 267 | -266,455 |
| Net | R1800 | -2,536,565 | -492,604 | 16,999 | -179,845 | -239,933 | -71,731 | -3,503,679 |
| Expenses incurred | R1900 | 758,916 | 391,659 | 225,418 | 96,827 | 112,962 | 130,627 | 1,716,409 |
| Other expenses | R2500 | | | | | | | 1,888 |
| Total expenses | R2600 | | | | | | | 1,718,297 |

Risk

profile

Valuation for Solvency purposes

management

Appendix continued

S.22.01.22 Impact of long term guarantees and transitional measures

| | | Amount with Long Term Guarantee measures and transitionals | Impact of transitional on technical provisions | Impact of transitional on interest rate | Impact of volatility adjustment set to zero | Impact of matching adjustment set to zero |
|---|-------|--|---|---|--|--|
| | | C0010 | C0030 | C0050 | C0070 | C0090 |
| Technical provisions | R0010 | 172,777,766 | 626,705 | 147,417 | 495,144 | |
| Basic own funds | R0020 | 18,522,223 | -361,613 | -114,985 | -365,846 | |
| Eligible own funds to meet Solvency Capital | | | | | | |
| Requirement | R0050 | 20,926,628 | -361,613 | -114,985 | -365,846 | |
| Solvency Capital Requirement ¹ | R0090 | 9,840,015 | | | 10,993,212 | |

¹ This reflects the impact to set the volatility adjustment to zero; it does not reflect second order impacts, such as changes to LAC DT (which is kept constant).

Reference is made to Section D.2. (paragraph 'Matching and volatility adjustment, transitional measures and transitional risk-free interest rate term structure') for more information on the impact of long term guarantees and transitional measures.

| Bu | sin | ess | and |
|----|-----|-----|------|
| pe | rfo | rma | ance |

Risk

profile

Valuation for Solvency purposes Capital management

Appendix continued

S.23.01.22 Own Funds

| | | Total | Tier 1 - | ier 1 - restricted | Tier 2 | Tier 3 |
|---|--------|------------|-------------|--------------------|------------------|---------|
| | | C0010 | C0020 | C0030 | C0040 | C0050 |
| Basic own funds before deduction for participations in | | | | | | |
| other financial sector | | | | | | |
| Ordinary share capital (gross of own shares) | R0010 | 38,145 | 38,145 | | | |
| Non-available called but not paid in ordinary share | 10010 | 30,113 | 56,115 | | | |
| capital at group level | R0020 | | | | | |
| Share premium account related to ordinary share | 110020 | | | | | |
| capital | R0030 | 12,574,886 | 12,574,886 | | | |
| Initial funds, members' contributions or the equivalent | 10050 | 12,374,000 | 12,37 4,000 | | | |
| basic own - fund item for mutual and mutual-type | | | | | | |
| undertakings | R0040 | | | | | |
| Subordinated mutual member accounts | R0040 | | | | | |
| Non-available subordinated mutual member accounts | K0030 | | | | | |
| | R0060 | | | | | |
| at group level | | | | | | |
| Surplus funds | R0070 | | | | | |
| Non-available surplus funds at group level | R0080 | | | | | |
| Preference shares | R0090 | | | | | |
| Non-available preference shares at group level | R0100 | | | | | |
| Share premium account related to preference shares | R0110 | | | | | |
| Non-available share premium account related to | | | | | | |
| preference shares at group level | R0120 | | | | | |
| Reconciliation reserve | R0130 | 4,171,939 | 4,171,939 | | | |
| Subordinated liabilities | R0140 | 4,383,001 | | 1,875,031 | 2,507,970 | |
| Non-available subordinated liabilities at group level | R0150 | | | | | |
| An amount equal to the value of net deferred tax | | | | | | |
| assets | R0160 | 852,845 | | | | 852,845 |
| The amount equal to the value of net deferred tax | | | | | | |
| assets not available at the group level | R0170 | | | | | |
| Other items approved by supervisory authority as | | | | | | |
| basic own funds not specified above | R0180 | | | | | |
| Non available own funds related to other own funds | | | | | | |
| items approved by supervisory authority | R0190 | 912,533 | 821,452 | | 86,093 | 4,987 |
| Minority interests (if not reported as part of a specific | | | | | | |
| own fund item) | R0200 | | | | | |
| Non-available minority interests at group level | R0210 | 115,167 | 115,167 | | | |
| Own funds from the financial statements that should | | | | | | |
| not be represented by the reconciliation reserve and | | | | | | |
| do not meet the criteria to be classified as Solvency II | | | | | | |
| own funds | | | | | | |
| Own funds from the financial statements that shall not | | | | | | |
| be represented by the reconciliation reserve and do | | | | | | |
| not meet the criteria to be classified as Solvency II own | | | | | | |
| funds | R0220 | | | | | |
| Deductions | | | | | | |
| Deductions for participations in financial and credit | | | | | | |
| institutions | R0230 | 1,628,293 | 1,628,293 | | | |
| whereof deducted according to Article 228 of the | | . , | | | | |
| Directive 2009/138/EC | R0240 | | | | | |
| Deductions for participations where there is non- | | | | | | |
| availability of information (Article 229) | R0250 | | | | | |
| Deduction for participations included by using D&A | | | | | | |
| when a combination of methods is used | R0260 | 842,599 | 842,599 | | | |
| Total of non-available own fund items | R0200 | 1,027,700 | 936,619 | | 86,093 | 4,987 |
| Total deductions | R0270 | 3,498,592 | 3,407,511 | | 86,093 86,093 | 4,987 |
| Total basic own funds after deductions | | | | 1 975 021 | | |
| | R0290 | 18,522,223 | 13,377,459 | 1,875,031 | 2,421,877 | 847,85 |

Risk

Capital management

| | | | Tier 1 - | | | |
|--|-------|------------|----------------|--------------------|-----------|---------|
| | - | Total | unrestricted T | ier 1 - restricted | Tier 2 | Tier 3 |
| | | C0010 | C0020 | C0030 | C0040 | C0050 |
| Ancillary own funds | | | | | | |
| Unpaid and uncalled ordinary share capital callable on | | | | | | |
| demand | R0300 | | | | | |
| Unpaid and uncalled initial funds, members' | | | | | | |
| contributions or the equivalent basic own fund item | | | | | | |
| for mutual and mutual - type undertakings, callable on | | | | | | |
| demand | R0310 | | | | | |
| Unpaid and uncalled preference shares callable on | | | | | | |
| demand | R0320 | | | | | |
| A legally binding commitment to subscribe and pay for | | | | | | |
| subordinated liabilities on demand | R0330 | | | | | |
| Letters of credit and guarantees under Article 96(2) of | | | | | | |
| the Directive 2009/138/EC | R0340 | | | | | |
| Letters of credit and guarantees other than under | | | | | | |
| Article 96(2) of the Directive 2009/138/EC | R0350 | | | | | |
| Supplementary members calls under first | | | | | | |
| subparagraph of Article 96(3) of the Directive | | | | | | |
| 2009/138/EC | R0360 | | | | | |
| Supplementary members calls - other than under first | | | | | | |
| subparagraph of Article 96(3) of the Directive | | | | | | |
| 2009/138/EC | R0370 | | | | | |
| Non available ancillary own funds at group level | R0380 | | | | | |
| Other ancillary own funds | R0390 | | | | | |
| Total ancillary own funds | R0400 | | | | | |
| Own funds of other financial sectors | | | | | | |
| Credit institutions, investment firms, financial | | | | | | |
| institutions, alternative investments fund managers, | | | | | | |
| UCITS management companies | R0410 | 1,254,441 | 1,169,441 | | 85,000 | |
| Institutions for occupational retirement provision | R0420 | 307,364 | 307,364 | | | |
| Non regulated entities carrying out financial activities | R0430 | | | | | |
| Total own funds of other financial sectors | R0440 | 1,561,805 | 1,476,805 | | 85,000 | |
| Own funds when using the D&A, exclusively or in | | | | | | |
| combination of method 1 | | | | | | |
| Own funds aggregated when using the D&A and | | | | | | |
| combination of method | R0450 | 842,599 | 842,599 | | | |
| Own funds aggregated when using the D&A and | | | | | | |
| combination of method net of IGT | R0460 | 842,599 | 842,599 | | | |
| Total available own funds to meet the consolidated | | | | | | |
| group SCR (excluding own funds from other financial | | | | | | |
| sector and from the undertakings included via D&A) | R0520 | 18,522,223 | 13,377,459 | 1,875,031 | 2,421,877 | 847,857 |
| Total available own funds to meet the minimum | | | | | | |
| consolidated group SCR | R0530 | 17,674,366 | 13,377,459 | 1,875,031 | 2,421,877 | |
| Total eligible own funds to meet the consolidated | | | | | | |
| group SCR (excluding own funds from other financial | | | | | | |
| sector and from the undertakings included via D&A) | R0560 | 18,522,223 | 13,377,459 | 1,875,031 | 2,421,877 | 847,857 |
| Total eligible own funds to meet the minimum | | | | | | |
| consolidated group SCR | R0570 | 16,093,354 | 13,377,459 | 1,875,031 | 840,864 | |

| Bu | sine | ss a | nd |
|----|------|------|-----|
| pe | rfor | man | ice |

Risk

profile

Valuation for Solvency purposes Capital management

Appendix continued

| - | C0010 | C0020 | C0030 | C0040 | C0050 |
|-------|--|---|---|---|---|
| R0590 | 9,552,350 | | | | |
| R0610 | 4,204,321 | | | | |
| | | | | | |
| | | | | | |
| R0630 | 2.18 | | | | |
| | | | | | |
| R0650 | 3.83 | | | | |
| | | | | | |
| | | | | | |
| R0660 | 20,926,628 | 15,696,863 | 1,875,031 | 2,506,877 | 847,857 |
| R0670 | 287,665 | | | | |
| R0680 | 9,840,015 | | | | |
| | | | | | |
| | | | | | |
| R0690 | 2.13 | | | | |
| | R0610 R0630 R0650 R0660 R0670 R0680 | R0590 9,552,350 R0610 4,204,321 R0630 2.18 R0650 3.83 R0650 3.83 R0660 20,926,628 R0670 287,665 R0680 9,840,015 | R0590 9,552,350 R0610 4,204,321 R0630 2.18 R0650 3.83 R0660 20,926,628 15,696,863 R0670 287,665 R0680 9,840,015 | R0590 9,552,350 R0610 4,204,321 R0630 2.18 R0650 3.83 R0660 20,926,628 15,696,863 1,875,031 R0670 287,665 1 1 R0680 9,840,015 1 1 | R0590 9,552,350 R0610 4,204,321 R0630 2.18 R0650 3.83 R0660 20,926,628 15,696,863 1,875,031 2,506,877 R0670 287,665 R0680 9,840,015 4 |

Reconciliation reserve

| | | C0060 |
|---|-------|------------|
| Reconciliation reserve | | Amount |
| Excess of assets over liabilities | R0700 | 18,283,607 |
| Own shares (held directly and indirectly) | R0710 | |
| Foreseeable dividends, distributions and charges | R0720 | 645,792 |
| Other basic own fund items | R0730 | 13,465,876 |
| Adjustment for restricted own fund items in respect of matching adjustment portfolios and ring fenced funds | R0740 | |
| Other non available own funds | R0750 | |
| Reconciliation reserve | R0760 | 4,171,939 |
| Expected profits | | |
| Expected profits included in future premiums (EPIFP) - Life business | R0770 | 2,557,821 |
| Expected profits included in future premiums (EPIFP) - Non-life business | R0780 | 119,748 |
| Total Expected profits included in future premiums (EPIFP) | R0790 | 2,677,569 |

| Bu | sin | ess | and | |
|----|-----|-----|------|--|
| pe | rfo | rma | ince | |

Risk

profile

Valuation for Solvency purposes

Capital management

Appendix continued

S.25.02.22 Solvency Capital Requirement – for groups using the Standard Formula and Partial Internal Model

| | | | Consideration of the future | |
|--|----------------|-------------------------------|--------------------------------|------------|
| | | | management | |
| | | Allocation from | actions | |
| | Calculation of | adjustments due to RFF and | regarding technical | |
| | the Solvency | Matching | provisions | |
| | Capital | • | and/or deferred | Amount |
| Unique number of component/ Components description | Requirement | portfolios | taxes | modelled |
| C0010/ C0020 | C0030 | C0050 | C0060 | C0070 |
| Market Risk (SF) | 950,333 | | | 950,333 |
| Market Risk (PIM) | 6,446,619 | | | 6,446,619 |
| Counterparty Default Risk (SF) | 133,992 | | | 133,992 |
| Counterparty Default Risk (PIM) | 66,178 | | | 66,178 |
| Life Underwriting Risk (SF) | 957,091 | | | 957,091 |
| Life Underwriting Risk (PIM) | 4,592,183 | | | 4,592,183 |
| Health Underwriting Risk (SF) | 236,439 | | | 236,439 |
| Health Underwriting Risk (PIM) | 785,029 | | | 785,029 |
| Non-life Underwriting Risk (SF) | 112,896 | | | 112,896 |
| Non-life Underwriting Risk (PIM) | 703,731 | | | 703,731 |
| Transitional Capital Lock In Group | 115,902 | | | 115,902 |
| Intangible Asset Risk (SF) | | | | |
| Operational Risk (SF) | 115,584 | | | 115,584 |
| Operational Risk (PIM) | 595,903 | | | 595,903 |
| Operational Risk (non-modelled SII entities) | 68,901 | | | |
| LAC TP (SF) | -14,184 | | | -14,184 |
| LAC TP (PIM) | -51,851 | | | -51,851 |
| LAC DT (SF) | -207,526 | | | -207,526 |
| LAC DT (PIM) | -2,017,236 | | | -2,017,236 |

NN Group did not use undertaking specific parameters or simplifications in determining the components of the Standard Formula as set out above to ensure alignment, SCR for Non-Modelled Solvency II entities has been linked in C0100 to the category Operational Risk.

The diversification in this QRT is across the main risk categories for Internal Model and Standard Formula entities.

System of governance

Risk

profile

Valuation for Solvency purposes Capital management

Appendix continued

Calculation of Solvency Capital Requirement

| | | C0100 |
|--|-------|------------|
| Total undiversified components | R0110 | 13,589,984 |
| Diversification | R0060 | -5,087,467 |
| Adjustment due to RFF/MAP nSCR aggregation | R0120 | |
| Capital requirement for business operated in accordance with Art. 4 of Directive 2003/41/EC | R0160 | |
| Solvency capital requirement excluding capital add-on | R0200 | 8,502,517 |
| Capital add-ons already set | R0210 | 3,700 |
| Solvency capital requirement for undertakings under consolidated method | R0220 | 9,552,350 |
| Other information on SCR | | |
| Amount/estimate of the overall loss-absorbing capacity of technical provisions | R0300 | -66,036 |
| Amount/estimate of the overall loss-absorbing capacity of deferred taxes | R0310 | -2,224,763 |
| Capital requirement for duration-based equity risk sub-module | R0400 | |
| Total amount of Notional Solvency Capital Requirements for remaining part | R0410 | |
| Total amount of Notional Solvency Capital Requirement for ring fenced funds | R0420 | |
| Total amount of Notional Solvency Capital Requirement for matching adjustment portfolios | R0430 | |
| Diversification effects due to RFF nSCR aggregation for article 304 | R0440 | |
| Minimum consolidated group solvency capital requirement | R0470 | 4,204,321 |
| Information on other entities | | |
| Capital requirement for other financial sectors (Non-insurance capital requirements) | R0500 | 1,046,133 |
| Capital requirement for other financial sectors (Non-insurance capital requirements) - Credit institutions, | | |
| investment firms and financial institutions, alternative investment funds managers, UCITS management | | |
| companies | R0510 | 899,461 |
| Capital requirement for other financial sectors (Non-insurance capital requirements) - Institutions for | | |
| occupational retirement provisions | R0520 | 146,672 |
| Capital requirement for other financial sectors (Non-insurance capital requirements) - Capital requirement for | | |
| non- regulated entities carrying out financial activities | R0530 | |
| Capital requirement for non-controlled participation requirements | R0540 | |
| Capital requirement for residual undertakings | R0550 | |
| Overall SCR | | |
| SCR for undertakings included via D and A | R0560 | 287,665 |
| Solvency capital requirement | R0570 | 9,840,015 |

Risk

profile

Valuation for Solvency purposes Capital management

S.32.01.22 Undertakings in the scope of the group

| Country | Identification code of entity | Type of code of the ID of the Undertaking | Legal Name of the undertaking | Type of undertaking | Legal form | Category (mutual/non mutual) | Supervisory Authority |
|-------------|----------------------------------|---|-----------------------------------|---------------------------------|-------------|------------------------------------|-----------------------------|
| C0010 | C0020 | C0030 | C0040 | C0050 | C0060 | C0070 | C0080 |
| | 549300P1862T | | NN Insurance | | | | National Bank of Belgium |
| Belgium | XM0YEB58 | LEI | Belgium NV | Life insurer Ancillary | N.V. | Non-mutual | (NBB) |
| | | | | services undertaking | | | |
| | | | | as defined in Article 1 (53) | | | |
| | | | NN Insurance | of Delegated | | | |
| | 549300GVZDN | | Services | Regulation | | | |
| Belgium | BP9CS7220 | LEI | Belgium NV | (EU) 2015/35 | N.V. | Non-mutual | |
| | | | NN Hellenic Life Insurance Co. | | | | |
| | 21380015K5GP | | Single Member | | Single | | |
| Greece | XUGHWP21 | LEI | Single Member S.A. | Life insurer | Member S.A. | Non-mutual | Bank of Greece |
| | | | NN Biztosító | 2.10 1.104.01 | | | |
| | | | Zártkörûen | | | | |
| | | | Mûködõ | | | | |
| | 213800LJXKNQ | | Részvénytársas | | Részvény- | | National Bank |
| Hungary | GWI7T748 | LEI | ág | Life insurer | társaság | Non-mutual | • • |
| | 724500001101/ | | | Nam life | | | De |
| Netherlands | 72450089HOK NKBXZW470 | LEI | NN Non-Life insurance N.V. | Non-life insurer | N.V. | Non mutual | Nederlandsche |
| Nethenanus | INKDAZVV470 | LEI | NN Re | insurer | IN.V. | Non-mutual | Bank (DNB) De |
| | 54930050LBZU | | (Netherlands) | Reinsurance | | | Nederlandsche |
| Netherlands | R4138I72 | LEI | N.V. | undertaking | N.V. | Non-mutual | |
| | | | Nationale- | 0 | | | |
| | | | Nederlanden | | | | |
| | | | Schadeverzeker | | | | |
| | | | ing | | | | De |
| | 7245000CR0LN | | Maatschappij | Non-life | | | Nederlandsche |
| Netherlands | YKWUS634 | LEI | N.V. | insurer | N.V. | Non-mutual | Bank (DNB) |
| | | | Nationale- Nederlanden | | | | |
| | | | Levensverzeker | | | | |
| | | | ing | | | | De |
| | 724500L7T6JR7 | | Maatschappij | | | | Nederlandsche |
| Netherlands | V9S1O28 | LEI | N.V. | Life insurer | N.V. | Non-mutual | Bank (DNB) |
| | | | Nationale- | | | | |
| | | | Nederlanden | | | | Financial |
| | 250400072022 | | Towarzystwo | | | | Supervisory |
| Deland | 259400RZ3933 F108K604 | 151 | Ubezpieczeń na | Life incurer | 5.4 | Non mutual | Authority |
| Poland | F108K004 | LEI | Życie S.A. | Life insurer | S.A. | Non-mutual | Poland Financial |
| | | | | | | | Supervisory |
| | 549300GK7Z9R | | NN Asigurari de | | | | Authority |
| Romania | SNNVFB27 | LEI | Viata S.A. | Life insurer | S.A. | Non-mutual | Romania |
| | 3157008IZ14ZP | | NN Životná | | | | National Bank |
| Slovakia | 307A433 | LEI | poisťovňa, a.s. | Life insurer | A.S. | Non-mutual | of Slovakia |
| | | | Nationale | | | | |
| | | | Nederlanden | | | | |
| | | | Generales, | | | | Conoral |
| | | | Compania de Seguros y | | | | General Directorate of |
| | 9598008SSVGK | | Reaseguros, | Non-life | | | Insurance and |
| Spain | RKJMWW92 | LEI | S.A. | insurer | S.A. | Non-mutual | Pensions |
| - · | | Type of code of | | | | Category | |
| Country | Identification code of entity | the ID of the Undertaking | Legal Name of the undertaking | Type of undertaking | Legal form | (mutual/non mutual) | Supervisory Authority |
| country | orentity | ondertaking | undertaking | undertaking | Legal IOIM | mutual) | Authority |

Risk

profile

System of

governance

Valuation for

Solvency purposes

Capital

management

| C0010 | C0020 | C0030 | C0040 | C0050 | C0060 | C0070 | C0080 |
|----------------|-----------------|-------|--------------------------------|----------------------------|------------|--------------|------------------------------|
| | | | Nationale | | | | |
| | | | Nederlanden | | | | a 1 |
| | | | Vida, Compania | | | | General |
| | 050000001400 | | de Seguros y | | | | Directorate of |
| Caralia | 959800201400 | | Reaseguros. | 1:6- : | C A | New weeks al | Insurance and |
| Spain | 05328872 | LEI | S.A. | Life insurer | S.A. | Non-mutual | Pensions |
| | F 402007070 4FL | | NN Life | | | | Einen siel |
| le se se se | 549300Z97MFL | | Insurance | 1:6- : | 1.4.1 | New weeks al | Financial |
| Japan | U58LWK39 | LEI | Company, Ltd. | Life insurer | Ltd | Non-mutual | Service Agency |
| Turkey | 7890009ADIAS | | NN Hayat ve | Life incomen | A C | | Undersecretari |
| Turkey | 7YEZE449 | LEI | Emeklilik A.Ş. | Life insurer | A.S. | Non-mutual | at of Treasury |
| | | | | Institutions | | | Financial |
| | | | NINI Qual as illa a | for | | | Financial |
| | | | NN 3rd pillar | occupational | | | Supervisory |
| Demonia | 140/475/4007 2 | | pension | retirement | C A | New weeks al | Authority |
| Romania | J40/475/1997.2 | SC | Romania | provision | S.A. | Non-mutual | Romania |
| | | | NN | Institutions | | | |
| | | | | for | | | |
| | 3157007FMSO | | dôchodková | occupational | | | National Bank |
| Claughia | | | správcovská | retirement | A C | | of Slovakia |
| Slovakia | 22KKV9Z88 | LEI | spoločnosť, a.s. | provision | A.S. | Non-mutual | of Slovakia |
| | | | NN Pensii | | | | |
| | | | Societate de | Institutions | | | |
| | | | Administrare a | Institutions | | | Financial |
| | | | unui Fond de | for | | | Financial |
| | | | Pensii | occupational | | | Supervisory |
| Romania | 549300LNXCN1 | LEI | Administrat | retirement | 5 4 | Non mutual | Authority |
| Romania | D7UGDE75 | LCI | Privat S.A. | provision | S.A. | Non-mutual | Romania |
| | | | | Institutions | | | |
| | | | | for | | | Control Double of |
| | 315700R2GWH | | | occupational retirement | | | Central Bank of the Czech |
| Croch Bopublic | | 1.51 | NN Penzijní | | A C | Non mutual | |
| Czech Republic | JJLOF7381 | LCI | společnost, a.s. Nationale- | provision Institutions | A.S. | Non-mutual | Republic (CNB) |
| | | | Nederlanden | for | | | Financial |
| | | | Powszechne | occupational | | | Supervisory |
| | 259400ETK4Q7 | | Towarzystwo | retirement | | | Authority |
| Poland | BA75MU17 | I EI | Emerytalne S.A. | provision | S.A. | Non-mutual | Poland |
| Foland | DA75WI017 | LLI | Lifter ytame 5.A. | Institutions | J.A. | Non-mutual | Foldriu |
| | | | | for | | | |
| | | | NN Tatry - | occupational | | | |
| | 315700AXFV87 | | Sympatia, | retirement | | | National Bank |
| Slovakia | 538HCZ30 | LEI | d.d.s., a.s. | provision | A.S. | Non-mutual | of Slovakia |
| | 550116250 | | 0.0.5., 0.5. | Ancillary | A.S. | Non matual | OT STOVARIA |
| | | | | services | | | |
| | | | NN Szolgáltató | undertaking | | | |
| | | | és Tanácsadó | as defined in | | | |
| | | | Zártkörűen | Article 1 (53) | | | |
| | | | Működõ | of Delegated | | | |
| | | | Részvénytársas | Regulation | Részvény- | | |
| Hungary | 01-10-043980 | SC | ág | (EU) 2015/35 | társaság | Non-mutual | |
| i ungui y | 01 10 040000 | 50 | dg | Credit | tursusug | Non mutual | |
| | | | | institutions, | | | |
| | | | | investment | | | |
| | | | Nationale- | firms and | | | De |
| | 724500BICUQ0 | | Nederlanden | financial | | | Nederlandsche |
| Netherlands | LF1AH770 | LEI | Bank N.V. | institutions | N.V. | Non-mutual | Bank (DNB) |
| recilentitus | | LÜI | Dalik N.V. | institutions | IN.V. | Non-mutual | |

| Business and | System of | Risk | Valuation for | Capital |
|--------------|------------|---------|-------------------|------------|
| performance | governance | profile | Solvency purposes | management |

| country of entity Undertaking undertaking uegal form mutual) c0010 c0020 c0030 c0040 c0050 c | Authority C0080 |
|---|--------------------|
| Netherlands 27093787 SC Zicht B.V. (EU) 2015/35 B.V. Non-mutual Netherlands 27093787 SC Zicht B.V. (EU) 2015/35 B.V. Non-mutual Netherlands 27093787 SC Zicht B.V. (EU) 2015/35 B.V. Non-mutual Netherlands 27093787 SC Zicht B.V. (EU) 2015/35 B.V. Non-mutual Netherlands 27093787 SC Zicht B.V. (EU) 2015/35 B.V. Non-mutual Netherlands 27093787 SC Spolka z Article 1 (53) Spolka z Article 1 (53) Poland KRS 27325 SC osciq (sp. z o. o) (EU) 2015/35 S.A. Non-mutual Netherlands 33002043 SC Intertrust B.V. (EU) 2015/35 B.V. Non-mutual Netherlands 33002043 SC Intertrust B.V. (EU) 2015/35 B.V. Non-mutual Netherlands 33002043 SC Intertrust B.V. (EU) 2015/35 B.V. Non-mutual Netherlands 33002043 SC Intertrust B.V. (EU) 201 | |
| Netherlands27093787SCZicht B.V.(EU) 2015/35B.V.Non-mutualNetherlands27093787SCZicht B.V.(EU) 2015/35B.V.Non-mutualNationaleAncillaryNationaleAncillaryNationaleAncillaryValueValueValueValueValueValuePolandKRS 27325SCof DelegatedAncillaryPolandKRS 27325SCocicl (Si, z.o. o)(EU) 2015/35S.A.Non-mutualAncillaryValueValueAncillaryValueValuePolandKRS 27325SCocicl (Si, z.o. o)(EU) 2015/35S.A.Non-mutualPolandKRS 27325SCocicl (Si, z.o. o)(EU) 2015/35S.A.Non-mutualNetherlands33002043SCIntertrust B.V.(EU) 2015/35B.V.Non-mutualNetherlands33002043SCIntertrust B.V.(EU) 2015/35B.V.Non-mutualPrivate Equityof Delegated </td <td></td> | |
| Netherlands27093787SCZicht B.V.(EU) 2015/35B.V.Non-mutualNetherlands27093787SCZicht B.V.(EU) 2015/35B.V.Non-mutualNationaleAncillaryNationaleAncillaryNederlandemservicesUslugiundertakingSpółka zArticle 1 (53)SA.Non-mutualOplandKRS 27325SCociq (sp. z o. o)(EU) 2015/35S.A.Netherlands33002043SCIntertust B.V.(EU) 2015/35B.V.Netherlands33002043SCIntertust B.V.Non-mutualNetherlands33017623SCB.V.Non-mutual | |
| Netherlands27093787SCArticle 1 (53) of Delegated RegulationB.V.Non-mutualNetherlands27093787SCZicht B.V.(EU) 2015/35B.V.Non-mutualNationaleAncillaryServicesServicesServicesServicesServicesVederlandenservicesSofkazArticle 1 (53)ServicesServicesServicesSofkazArticle 1 (53)ServicesServicesServicesServicesServicesPolandKRS 27325SCscici (sp. z o. o)(EU) 2015/35S.A.Non-mutualPolandKRS 27325SCscici (sp. z o. o)(EU) 2015/35S.A.Non-mutualPolandKRS 27325SCscici (sp. z o. o)(EU) 2015/35S.A.Non-mutualNetherlands33002043SCIntertrust B.V.(EU) 2015/35B.V.Non-mutualNetherlands33002043SCIntertrust B.V.(EU) 2015/35B.V.Non-mutualNetherlands33002043SCIntertrust B.V.(EU) 2015/35B.V.Non-mutualNetherlands33002043SCIntertrust B.V.(EU) 2015/35B.V.Non-mutualNetherlands33002043SCIntertrust B.V.(EU) 2015/35B.V.Non-mutualNetherlands33002043SCIntertrust B.V.(EU) 2015/35B.V.Non-mutualNetherlands33002043SCB.V.ScienterlandenArticle 1 (53)Netherlands30107623SC </td <td></td> | |
| Netherlands27093787SCSCSC toth B.V.RegulationNetherlands27093787SCZicht B.V.(EU) 2015/35B.V.Non-mutualNationaleAncillarySofdka zAncillarySofdka zSofdka zSofdka zAncillaryPolandKRS 27325SCSci zSofdka zAncillarySofdka zAncillaryPolandKRS 27325SCSci zSofdka zSofdka zNon-mutualSpółka zKRS 27325SCSci zSci zNon-mutualSpółka zKRS 27325SCSci zNon-mutualSci zSpółka zKRS 27325SCSci zNon-mutualSpółka zKRS 27325SCSci zNon-mutualSpółka zKRS 27325SCSci zNon-mutualSpółka zSci zSci zSci zNon-mutualSpółka zSci zSci zSci zSci zNetherlands33002043SCIntertrust B.V.(EU) 2015/35B.V.NetherlandsSci zSci zSci zSci zSci zNetherlandsS0107623SCB.V.Non-mutual | |
| Netherlands 27093787 SC Zicht B.V. (EU) 2015/35 B.V. Non-mutual Nationale Ancillary Ancillary Services Services <t< td=""><td></td></t<> | |
| Netherlands27093787SCZicht B.V.(EU) 2015/35B.V.Non-mutualNationale- NederlandenNationale- servicesAncillary undertakingServicesServicesPolandKRS 27325SCością (sp. z o. o)(EU) 2015/35S.A.Non-mutualPolandKRS 27325SCséciaindertaking as defined in Article 1 (53)Non-mutualNetherlands33002043SCIntertrust B.V.(EU) 2015/35B.V.Non-mutualNetherlands33002043SCSCB.V.Non-mutualNetherlands33002043SCNationale- a defined in Article 1 (53)SCNon-mutualNetherlands33002043SCB.V.Non-mutualNon-mutualNetherlands33007623SCB.V.Non-m | |
| Nationale- Ancillary Nederlanden services Usługi undertaking Finansowe as defined in Spółka z Article 1 (53) ograniczong of Delegated odpowiedzialn Regulation Poland KRS 27325 SC ością (sp. z o. o) KRS 27325 SC ością (sp. z o. o) (EU) 2015/35 S.A. Nationale- Ancillary services undertaking as defined in Article 1 (53) Nationale- of Delegated Nationale- Netherlands 33002043 SC Intertrust B.V. Kthiel 1 (53) Nationale- Gelegated Netherlands 33002043 SC Intertrust B.V. Regulation Article 1 (53) Article 1 (53) Private Equity of Delegated Article 1 (53) Privat | |
| NederlandenservicesUslugiundertakingUslugiundertakingFinansoweas defined inograniczonaof DelegatedodpowiedzialnRegulationPolandKRS 27325SCSCSciq (sp. z. o. o)(EU) 2015/35S.A.Non-mutualNetherlands33002043SCIntertrust B.V.(EU) 2015/35B.V.Netherlands330107623SCNetherlands30107623SCNetherlands30107623SCNetherlands30107623SCNetherlands30107623SCNetherlands30107623SCNetherlands30107623SCNetherlands30107623SCStatisticStatisticNetherlands30107623StatisticStatisticStatisticStatisticNetherlands30107623Statistic <td></td> | |
| UsingundertakingFinansoweas defined inSpółka zArticle 1 (53)OdpowiedzialnRegulationPolandKRS 27325SC ością (sp. z o. o)KRS 27325SC ością (sp. z o. o)(EU) 2015/35S.A.Non-mutualAncillaryservicesundertakingas defined inArticle 1 (53)Nationaleof DelegatedNetherlands33002043SCInvestments IIRegulationPrivate Equityof DelegatedRegulationRegulationRegulationServicesServi | |
| Finansoweas defined inSpółka zArticle 1 (53)ograniczonąof DelegatedOpowiedzialnRegulationPolandKRS 27325SCSCością (sp. z o. o)(EU) 2015/35S.A.Non-mutualAncillaryservicesservicesundertakingas defined inas defined inArticle 1 (53)Article 1 (53)Netherlands33002043SCIntertrust B.V.(EU) 2015/35B.V.Non-mutualAncillaryservicesNetherlands33002043SCIntertrust B.V.(EU) 2015/35B.V.Non-mutualArticle 1 (53)servicesNetherlands33002043SCInvestments IIRegulationNetherlands30107623SCNetherlands30107623SCB.V.Non-mutualNetherlands30107623SCB.V.Non-mutual | |
| PolandKRS 27325SCograniczoną odpowiedzialnof Delegated RegulationPolandKRS 27325SCością (sp. z o. o)(EU) 2015/35S.A.Non-mutualAncillary servicesVetherlands33002043SCIntertrust B.VNetherlands33002043SCIntertrust B.V.Eurotaking as defined in Article 1 (53)B.V.Non-mutualNetherlands33002043SCIntertrust B.V.Eurotaking as defined in Article 1 (53)B.V.Non-mutualNetherlands30107623SCB.V.Non-mutualNetherlands30107623SCB.V.Non-mutual | |
| PolandKRS 27325SC ością (sp. z o. o)RegulationPolandKRS 27325SC ością (sp. z o. o)(EU) 2015/35S.A. Non-mutualAncillary servicesundertaking as defined in Article 1 (53)servicesundertaking as defined in Article 1 (53)Netherlands33002043SCIntertrust B.V.(EU) 2015/35B.V.Netherlands33002043SCIntertrust B.V.(EU) 2015/35B.V.Netherlands33002043SCIntertrust B.V.(EU) 2015/35B.V.Netherlands33002043SCIntertrust B.V.(EU) 2015/35B.V.Netherlands33002043SCIntertrust B.V.(EU) 2015/35B.V.Netherlands33002043SCB.V.Non-mutualNetherlands33002043SCB.V.Non-mutualNetherlands33002043SCB.V.Non-mutualNetherlandsSCB.V.Non-mutualSCNetherlandsSCB.V.Non-mutualNetherlandsSCB.V.Non-mutual | |
| PolandKRS 27325SC ością (sp. z o. o)(EU) 2015/35S.A.Non-mutualKRS 27325SC ością (sp. z o. o)(EU) 2015/35S.A.Non-mutualServicesservicesundertaking as defined in Article 1 (53)servicesindertaking as defined in Article 1 (53)Netherlands33002043SCIntertrust B.V.(EU) 2015/35B.V.Non-mutualNetherlands33002043SCIntertrust B.V.(EU) 2015/35B.V.Non-mutualPrivate Equityof Delegated as defined in Article 1 (53)Servicesindertaking as defined in Article 1 (53)Servicesindertaking as defined in Article 1 (53)ServicesNetherlands30107623SCB.V.(EU) 2015/35B.V.Non-mutual | |
| Ancillary servicesundertaking as defined in Article 1 (53)Nationale- Netherlands33002043SCIntertrust B.V.Ancillary servicesUndertaking as defined in Article 1 (53)Netherlands33002043SCIntertrust B.V.Intertrust B.V.Intertrust B.V.Ancillary servicesUndertaking as defined in Article 1 (53)Private Equity Investments IINetherlands30107623SCB.V.Investments IIRegulationStructure | |
| Netherlands33002043SCIntertrust B.V.ServicesVetherlands33002043SCIntertrust B.V.(EU) 2015/35B.V.Non-mutualNetherlands33002043SCIntertrust B.V.(EU) 2015/35B.V.Netherlands33002043SCIntertrust B.V.(EU) 2015/35B.V.Netherlands33002043SCIntertrust B.V.(EU) 2015/35B.V.Netherlands33002043SCIntertrust B.V.(EU) 2015/35B.V.Netherlands30107623SCB.V.(EU) 2015/35B.V.Netherlands30107623SCB.V.(EU) 2015/35B.V.Netherlands30107623SCB.V.(EU) 2015/35B.V. | |
| Netherlands33002043SCIntertrust B.V.undertaking as defined in Article 1 (53)Netherlands33002043SCIntertrust B.V.(EU) 2015/35B.V.Non-mutualNetherlands33002043SCIntertrust B.V.(EU) 2015/35B.V.Non-mutualNetherlands33002043SCIntertrust B.V.Von-mutualAncillaryServices | |
| Netherlands33002043SCIntertrust B.V.sedefined in Article 1 (53)Netherlands33002043SCIntertrust B.V.(EU) 2015/35B.V.Non-mutualNetherlands33002043SCIntertrust B.V.(EU) 2015/35B.V.Non-mutualNetherlands33002043SCIntertrust B.V.(EU) 2015/35B.V.Non-mutualNetherlands3002043SCIntertrust B.V.(EU) 2015/35B.V.Non-mutualNetherlands30107623SCB.V.(EU) 2015/35B.V.Non-mutualNetherlands30107623SCB.V.(EU) 2015/35B.V. | |
| Netherlands33002043SCArticle 1 (53)Netherlands33002043SCIntertrust B.V.(EU) 2015/35B.V.Non-mutualNetherlands33002043SCIntertrust B.V.(EU) 2015/35B.V.Non-mutualNetherlands33002043SCIntertrust B.V.undertakingservicesservicesServicesservicesservicesservicesservicesservicesNetherlandsPrivate Equityof DelegatedsegulationservicesNetherlands30107623SCB.V.(EU) 2015/35B.V.Non-mutual | |
| Nationale- of Delegated Netherlands 33002043 SC Intertrust B.V. (EU) 2015/35 B.V. Non-mutual Netherlands 33002043 SC Intertrust B.V. (EU) 2015/35 B.V. Non-mutual Ancillary services undertaking services services services Vertice 1 (53) Private Equity of Delegated nrustents II Regulation Netherlands 30107623 SC B.V. (EU) 2015/35 B.V. Non-mutual | |
| NetherlandsNederlandenRegulationNetherlands33002043SCIntertrust B.V.(EU) 2015/35B.V.Non-mutualAncillary servicesAncillary services-ServicesAncillary servicesAncillary servicesAncillary servicesAncillary servicesAncillary servicesAncillary servicesAncillary servicesAncillary servicesAncillary servicesAncillary servicesAncillary servicesAncillary servicesAncillary servicesAncillary servicesAncillary servicesAncillary servicesAncillary servicesAncillary servicesAncillary services | |
| Netherlands 33002043 SC Intertrust B.V. (EU) 2015/35 B.V. Non-mutual Ancillary services undertaking services undertaking as defined in Article 1 (53) Article 1 (53) Frivate Equity of Delegated Netherlands 30107623 SC B.V. (EU) 2015/35 B.V. Non-mutual | |
| Ancillary services undertaking as defined in Article 1 (53) Private Equity of Delegated Investments II Regulation Netherlands 30107623 SC B.V. (EU) 2015/35 B.V. Non-mutual | |
| services undertaking undertaking as defined in Article 1 (53) Article 1 (53) Private Equity of Delegated Investments II Regulation Netherlands 30107623 SC B.V. (EU) 2015/35 B.V. Non-mutual | |
| as defined in Article 1 (53) Private Equity of Delegated Investments II Regulation Netherlands 30107623 SC B.V. (EU) 2015/35 B.V. Non-mutual | |
| Article 1 (53) Private Equity of Delegated Investments II Regulation Netherlands 30107623 SC B.V. (EU) 2015/35 B.V. Non-mutual | |
| Private Equity of Delegated Investments II Regulation Netherlands 30107623 SC B.V. (EU) 2015/35 B.V. Non-mutual | |
| Investments II Regulation Netherlands 30107623 SC B.V. (EU) 2015/35 B.V. Non-mutual | |
| Netherlands 30107623 SC B.V. (EU) 2015/35 B.V. Non-mutual | |
| | |
| Anaillan | |
| Ancillary | |
| services | |
| undertaking as defined in | |
| Article 1 (53) | |
| of Delegated | |
| Wijkertunnel Regulation | |
| Netherlands 27068646 SC Beheer I B.V. (EU) 2015/35 B.V. Non-mutual | |
| Ancillary | |
| services | |
| undertaking | |
| as defined in | |
| Article 1 (53) | |
| of Delegated | |
| 7245002XM4Y0 REI Investment Regulation | |
| Netherlands LBZ60634 LEI I B.V. (EU) 2015/35 B.V. Non-mutual | |
| Ancillary | |
| services | |
| undertaking as defined in | |
| Article 1 (53) | |
| Private Equity of Delegated | |
| Investments Regulation | |
| Netherlands 56522525 SC B.V. (EU) 2015/35 B.V. Non-mutual | |

| | | Type of code of | | | | Category | |
|---------|---------------------|-----------------|-------------------|-------------|------------|-------------|-------------|
| | Identification code | the ID of the | Legal Name of the | Type of | | (mutual/non | Supervisory |
| Country | of entity | Undertaking | undertaking | undertaking | Legal form | mutual) | Authority |
| C0010 | C0020 | C0030 | C0040 | C0050 | C0060 | C0070 | C0080 |

System of governance Risk

profile

Valuation for Solvency purposes Capital

| | | | | Ancillary | | |
|--------------|--------------|------|-----------------|-----------------|------|------------|
| | | | | services | | |
| | | | | undertaking | | |
| | | | | as defined in | | |
| | | | | Article 1 (53) | | |
| | | | NN Investment | • • | | |
| | | | | • | | |
| | 549300N0HHG | | Partners | Regulation | •••• | |
| Netherlands | LT70MM602 | LEI | Holdings N.V. | (EU) 2015/35 | N.V. | Non-mutual |
| | | | | Ancillary | | |
| | | | | services | | |
| | | | | undertaking | | |
| | | | | as defined in | | |
| | | | | Article 1 (53) | | |
| | | | Private Debt | of Delegated | | |
| | | | Investments | Regulation | | |
| Netherlands | 62094114 | SC | B.V. | | B.V. | Non-mutual |
| | | | | Ancillary | | |
| | | | | services | | |
| | | | | undertaking | | |
| | | | | | | |
| | | | | as defined in | | |
| | | | Nationale- | Article 1 (53) | | |
| | | | Nederlanden | of Delegated | | |
| | 549300NC3SZT | | Interfinance | Regulation | | |
| Netherlands | ETC10349 | LEI | B.V. | (EU) 2015/35 | B.V. | Non-mutual |
| | | | | Ancillary | | |
| | | | | services | | |
| | | | | undertaking | | |
| | | | | as defined in | | |
| | | | | Article 1 (53) | | |
| | | | NN Insurance | of Delegated | | |
| | | | | | | |
| | | ~~ | Support | Regulation | | |
| Netherlands | 27193850 | SC | Nederland B.V. | | B.V. | Non-mutual |
| | | | | Ancillary | | |
| | | | | services | | |
| | | | | undertaking | | |
| | | | | as defined in | | |
| | | | | Article 1 (53) | | |
| | | | Nationale- | of Delegated | | |
| | | | Nederlanden | Regulation | | |
| Netherlands | 33262127 | SC | Holdinvest B.V. | - | B.V. | Non-mutual |
| | 0010111/ | | | Mixed | | |
| | | | | financial | | |
| | | | | | | |
| | | | | holding | | |
| | | | | company as | | |
| | | | | defined in Art. | | |
| | | | | 212§1 [h] of | | |
| | 7245000HYND | | | Directive | | |
| Netherlands | T90Y6Q215 | LEI | NN Group N.V. | 2009/138/EC | N.V. | Non-mutual |
| | | | | Ancillary | | |
| | | | | services | | |
| | | | | undertaking | | |
| | | | | as defined in | | |
| | | | | Article 1 (53) | | |
| | | | NN Insurance | of Delegated | | |
| | 724500LSEYWJ | | International | Regulation | | |
| Netherlands | HXZ58E54 | 1.51 | | | D.)/ | Non mutual |
| INCLICIATION | TIALJOL 34 | LEI | D.V. | (EU) 2015/35 | D.V. | Non-mutual |

| | | Type of code of | | | | Category | |
|--------------|---------------------|-----------------|-------------------|-------------|------------|-------------|-------------|
| | Identification code | the ID of the | Legal Name of the | Type of | | (mutual/non | Supervisory |
| Country | of entity | Undertaking | undertaking | undertaking | Legal form | mutual) | Authority |
| <u>C0010</u> | C0020 | C0030 | C0040 | C0050 | C0060 | C0070 | C0080 |

System of governance Risk

profile

Valuation for Solvency purposes Capital

management

| | | | | Insurance | | |
|----------------|-------------|-----|---|---|--------------|-------------|
| | | | | holding | | |
| | | | | company as | | |
| | | | | defined in Art. | | |
| | | | | 212§ [f] of | | |
| | 724500G2BUP | | NN Insurance | Directive | | |
| Netherlands | AFMEITB30 | LEI | Eurasia N.V. | 2009/138/EC | N.V. | Non-mutual |
| | | | 2010010 1111 | Insurance | | |
| | | | | holding | | |
| | | | | company as | | |
| | | | | defined in Art. | | |
| | | | Nationale- | | | |
| | | | | 212§ [f] of | | |
| | 0000/700 | | Nederlanden | Directive | | |
| Netherlands | 33231790 | SC | Nederland B.V. | 2009/138/EC | B.V. | Non-mutual |
| | | | | Ancillary | | |
| | | | | services | | |
| | | | Nationale- | undertaking | | |
| | | | Nederlanden | as defined in | | |
| | | | Overseas | Article 1 (53) | | |
| | | | Finance and | of Delegated | | |
| | | | Investment | Regulation | | |
| United Kingdom | 02634701 | SC | Company | (EU) 2015/35 | Ltd | Non-mutual |
| Ŭ | | | · · · | Insurance | | |
| | | | | holding | | |
| | | | | company as | | |
| | | | | defined in Art. | | |
| | | | NN Continental | 212§ [f] of | | |
| | 724500MXAVU | | Europe | Directive | | |
| Netherlands | OTVWT2A46 | | | | | New weithed |
| | | | | | | |
| | 010012A40 | LEI | Holdings B.V. | | B.V. | Non-mutual |
| | 0100012A46 | LEI | Holdings B.V. | Ancillary | B.V. | Non-mutual |
| | 010012A40 | LEI | | Ancillary services | B.V. | Non-mutual |
| | 010012A46 | LEI | | Ancillary services undertaking | B.V. | Non-mutuai |
| | 010012A46 | LEI | | Ancillary services undertaking as defined in | B.V. | Non-mutuai |
| | 010012440 | LEI | Infrastructure | Ancillary services undertaking as defined in Article 1 (53) | B.V. | Non-mutuai |
| | 010012440 | LEI | Infrastructure Equity | Ancillary services undertaking as defined in Article 1 (53) of Delegated | B.v. | Non-mutuai |
| | | | Infrastructure Equity Investments | Ancillary services undertaking as defined in Article 1 (53) of Delegated Regulation | | |
| Netherlands | 57489408 | LEI | Infrastructure Equity | Ancillary services undertaking as defined in Article 1 (53) of Delegated | B.V. B.V. | Non-mutual |
| | | | Infrastructure Equity Investments | Ancillary services undertaking as defined in Article 1 (53) of Delegated Regulation (EU) 2015/35 Ancillary | | |
| | | | Infrastructure Equity Investments | Ancillary services undertaking as defined in Article 1 (53) of Delegated Regulation (EU) 2015/35 | | |
| | | | Infrastructure Equity Investments | Ancillary services undertaking as defined in Article 1 (53) of Delegated Regulation (EU) 2015/35 Ancillary | | |
| | | | Infrastructure Equity Investments | Ancillary services undertaking as defined in Article 1 (53) of Delegated Regulation (EU) 2015/35 Ancillary services | | |
| | | | Infrastructure Equity Investments | Ancillary services undertaking as defined in Article 1 (53) of Delegated Regulation (EU) 2015/35 Ancillary services undertaking | | |
| | | | Infrastructure Equity Investments | Ancillary services undertaking as defined in Article 1 (53) of Delegated Regulation (EU) 2015/35 Ancillary services undertaking as defined in Article 1 (53) | | |
| | | | Infrastructure Equity Investments | Ancillary services undertaking as defined in Article 1 (53) of Delegated Regulation (EU) 2015/35 Ancillary services undertaking as defined in Article 1 (53) of Delegated | | |
| Netherlands | 57489408 | SC | Infrastructure Equity Investments B.V. | Ancillary services undertaking as defined in Article 1 (53) of Delegated Regulation (EU) 2015/35 Ancillary services undertaking as defined in Article 1 (53) of Delegated Regulation | B.V. | Non-mutual |
| | | | Infrastructure Equity Investments B.V. | Ancillary services undertaking as defined in Article 1 (53) of Delegated Regulation (EU) 2015/35 Ancillary services undertaking as defined in Article 1 (53) of Delegated Regulation (EU) 2015/35 | | Non-mutual |
| Netherlands | 57489408 | SC | Infrastructure Equity Investments B.V. | Ancillary services undertaking as defined in Article 1 (53) of Delegated Regulation (EU) 2015/35 Ancillary services undertaking as defined in Article 1 (53) of Delegated Regulation (EU) 2015/35 Ancillary | B.V. | Non-mutual |
| Netherlands | 57489408 | SC | Infrastructure Equity Investments B.V. | Ancillary services undertaking as defined in Article 1 (53) of Delegated Regulation (EU) 2015/35 Ancillary services undertaking as defined in Article 1 (53) of Delegated Regulation (EU) 2015/35 Ancillary services | B.V. | Non-mutual |
| Netherlands | 57489408 | SC | Infrastructure Equity Investments B.V. | Ancillary services undertaking as defined in Article 1 (53) of Delegated Regulation (EU) 2015/35 Ancillary services undertaking as defined in Article 1 (53) of Delegated Regulation (EU) 2015/35 Ancillary services undertaking | B.V. | Non-mutual |
| Netherlands | 57489408 | SC | Infrastructure Equity Investments B.V. | Ancillary services undertaking as defined in Article 1 (53) of Delegated Regulation (EU) 2015/35 Ancillary services undertaking as defined in Article 1 (53) of Delegated Regulation (EU) 2015/35 Ancillary services undertaking as defined in | B.V. | Non-mutual |
| Netherlands | 57489408 | SC | Infrastructure Equity Investments B.V. | Ancillary services undertaking as defined in Article 1 (53) of Delegated Regulation (EU) 2015/35 Ancillary services undertaking as defined in Article 1 (53) of Delegated Regulation (EU) 2015/35 Ancillary services undertaking as defined in Article 1 (53) | B.V. | Non-mutual |
| Netherlands | 57489408 | SC | Infrastructure Equity Investments B.V. AZL N.V. | Ancillary services undertaking as defined in Article 1 (53) of Delegated Regulation (EU) 2015/35 Ancillary services undertaking as defined in Article 1 (53) of Delegated Regulation (EU) 2015/35 Ancillary services undertaking as defined in Article 1 (53) of Delegated | B.V. | Non-mutual |
| Netherlands | 57489408 | SC | Infrastructure Equity Investments B.V. | Ancillary services undertaking as defined in Article 1 (53) of Delegated Regulation (EU) 2015/35 Ancillary services undertaking as defined in Article 1 (53) of Delegated Regulation (EU) 2015/35 Ancillary services undertaking as defined in Article 1 (53) | B.V. N.V. | Non-mutual |

| | Type of code of | | | Category | | | |
|--------------|---------------------|---------------|-------------------|-------------|------------|-------------|-------------|
| | Identification code | the ID of the | Legal Name of the | Type of | | (mutual/non | Supervisory |
| Country | of entity | Undertaking | undertaking | undertaking | Legal form | mutual) | Authority |
| <u>C0010</u> | C0020 | C0030 | C0040 | C0050 | C0060 | C0070 | C0080 |

System of governance Risk

profile

Valuation for Solvency purposes Capital

| Country C0010 | Identification code of entity C0020 | the ID of the Undertaking C0030 | Legal Name of the undertaking C0040 | Type of undertaking C0050 | Legal form C0060 | (mutual/non mutual) C0070 | Supervisory Authority C0080 |
|------------------|---|---------------------------------------|---|---------------------------------|---------------------|---------------------------------|-----------------------------------|
| Netherlands | 71769609 | SC Type of code of | REI Diaphane Holding B.V. | Regulation (EU) 2015/35 | B.V. | Non-mutual Category | |
| | | | | Article 1 (53) of Delegated | | | |
| | | | | undertaking as defined in | | | |
| | | | | Ancillary services | | | |
| Netherlands | 68034229 | SC | Sparklab B.V. | | B.V. | Non-mutual | |
| | | | | of Delegated | | | |
| | | | | as defined in Article 1 (53) | | | |
| | | | | undertaking | | | |
| | | | | Ancillary services | | | |
| Greece | 122449203000 | SC | Insurance Brokerage S.A. | Regulation (EU) 2015/35 | S.A. | Non-mutual | |
| | | | NN Hellenic | Article 1 (53) of Delegated | | | |
| | | | | undertaking as defined in | | | |
| | | | | services | | | |
| Poland | 2IVVEJ498 | LEI | S.A. | insurer Ancillary | S.A. | Non-mutual | Poland |
| | 25940098WUP | | Towarzystwo Ubezpieczeń | Non-life | | | Supervisory Authority |
| | | | Nederlanden | | | | Financial |
| Poland | 0000324689 | SC | S.A. Nationale- | (EU) 2015/35 | S.A. | Non-mutual | |
| | 000000.000 | | Notus Finanse | Regulation | | | |
| | | | | Article 1 (53) of Delegated | | | |
| | | | | as defined in | | | |
| | | | | services undertaking | | | |
| | 01-03-708530 | 30 | i ai sasag | Ancillary | NF I | Non-mutuar | |
| Hungary | 01-09-708350 | SC | Felelősségű Társaság | Regulation (EU) 2015/35 | KFT | Non-mutual | |
| | | | Szolgáltató Korlátolt | Article 1 (53) of Delegated | | | |
| | | | ési és Aktuárius | as defined in | | | |
| | | | NN RAS Kockázatelemz | services undertaking | | | |
| | | | | Ancillary | 210 | | |
| Ireland | 258798 | SC | (Ireland) Limited | Regulation (EU) 2015/35 | Ltd | Non-mutual | |
| | | | NN Operations | of Delegated | | | |
| | | | | as defined in Article 1 (53) | | | |
| | | | | services undertaking | | | |
| | | | | Ancillary | | | |
| Netherlands | 27193814 | SC | NN Personeel B.V. | Regulation (EU) 2015/35 | B.V. | Non-mutual | |
| | | | | of Delegated | | | |
| | | | | as defined in Article 1 (53) | | | |
| | | | | services undertaking | | | |
| | | | | | | | |

System of governance Risk

profile

Valuation for Solvency purposes Capital

| | | | | Ancillary | | | |
|-----------------|-------------|-----|----------------|------------------------------|------|--------------|---------------|
| | | | | services | | | |
| | | | | undertaking | | | |
| | | | | as defined in | | | |
| | | | | Article 1 (53) | | | |
| | | | DEL Disates | of Delegated | | | |
| No de suls a de | 25.640 | | REI Diaphane | Regulation | FCD | New works al | |
| Netherlands | 25618 | SC | Fund FGR | (EU) 2015/35 | FGR | Non-mutual | |
| | | | | Ancillary services | | | |
| | | | | undertaking | | | |
| | | | Delta Lloyd | as defined in | | | |
| | | | Houdstermaats | Article 1 (53) | | | |
| | | | chappij | of Delegated | | | |
| | | | Verzekeringen | Regulation | | | |
| Netherlands | 34200872 | SC | N.V. | | N.V. | Non-mutual | |
| | | | | Insurance | | | |
| | | | | holding | | | |
| | | | Nationale- | company as | | | |
| | | | Nederlanden | defined in Art. | | | |
| | | | ABN AMRO | 212§ [f] of | | | |
| | | | Verzekeringen | Directive | | | |
| Netherlands | 05071891 | SC | Holding B.V. | 2009/138/EC | B.V. | Non-mutual | |
| | | | | Ancillary | | | |
| | | | | services | | | |
| | | | | undertaking | | | |
| | | | | as defined in | | | |
| | | | | Article 1 (53) | | | |
| | | | Distributie | • | | | |
| | 10115050 | | Zorgverzekerin | Regulation | | | |
| Netherlands | 18115656 | SC | gen B.V. | | B.V. | Non-mutual | |
| | | | | Ancillary | | | |
| | | | | services | | | |
| | | | | undertaking as defined in | | | |
| | | | Delta Lloyd | Article 1 (53) | | | |
| | | | Vastgoed | of Delegated | | | |
| | | | Ontwikkeling | Regulation | | | |
| Netherlands | 33113642 | SC | B.V. | | B.V. | Non-mutual | |
| | | | | Credit | | | |
| | | | | institutions, | | | |
| | | | | investment | | | |
| | | | | firms and | | | De |
| | 724500HLQ2Q | | | financial | | | Nederlandsche |
| Netherlands | 30059FD13 | LEI | BeFrank N.V. | institutions | N.V. | Non-mutual | Bank (DNB) |
| | | | | Institutions | | | |
| | | | | for | | | |
| | | | | occupational | | | De |
| | | | BeFrank PPI | retirement | | | Nederlandsche |
| Netherlands | 51380722 | SC | N.V. | provision | N.V. | Non-mutual | Bank (DNB) |
| | | | | Ancillary | | | |
| | | | | services | | | |
| | | | | undertaking | | | |
| | | | | as defined in | | | |
| | | | | Article 1 (53) | | | |
| | | | ABN AMRO | of Delegated | | | |
| Netherlands | 05027455 | SC | Verzekeringen | Regulation | D \/ | Non-mutual | |
| Netherlands | 05027455 | SC | B.V. | (EU) 2015/35 | B.V. | Non-mutual | |
| | | | | | | | |

| | Type of code of | | | | Category | | | |
|---------|---------------------|---------------|-------------------|-------------|------------|-------------|-------------|--|
| | Identification code | the ID of the | Legal Name of the | Type of | | (mutual/non | Supervisory | |
| Country | of entity | Undertaking | undertaking | undertaking | Legal form | mutual) | Authority | |
| C0010 | C0020 | C0030 | C0040 | C0050 | C0060 | C0070 | C0080 | |

System of governance

Risk

profile

Valuation for Solvency purposes Capital management

| Country | Identification code of entity | Type of code of the ID of the Undertaking | Legal Name of the undertaking | Type of undertaking | Legal form | (mutual/non mutual) | Supervisory Authority |
|----------------|----------------------------------|---|----------------------------------|---------------------------------|--------------|------------------------|--------------------------|
| | | | | | | Category | |
| Mexico | 70077-9 | SC | de C.V. | | S.A. de C.V. | Non-mutual | |
| | | | de Valores, S.A. | Regulation | | | |
| | | | Conglomerado | of Delegated | | | |
| | | | | as defined in Article 1 (53) | | | |
| | | | | undertaking | | | |
| | | | | services | | | |
| | 0,0011,1000 | 50 | Lease Sile | Ancillary | SIL | | |
| Romania | J40/9811/1999 | SC | NN Lease SRL | (EU) 2015/35 | SRL | Non-mutual | |
| | | | | of Delegated Regulation | | | |
| | | | | Article 1 (53) | | | |
| | | | | as defined in | | | |
| | | | | undertaking | | | |
| | | | | services | | | |
| | 2000.0 | | 50 | Ancillary | 5 | | |
| Czech Republic | 24265870 | SC | s.r.o | (EU) 2015/35 | s.r.o. | Non-mutual | |
| | | | NN Finance | Regulation | | | |
| | | | | Article 1 (53) of Delegated | | | |
| | | | | as defined in | | | |
| | | | | undertaking | | | |
| | | | | services | | | |
| . | | | | Ancillary | | | |
| Malaysia | 4047 | SC | Bhd | (EU) 2015/35 | Sdn Bhd | Non-mutual | |
| | | | Holdings Sdn | Regulation | | | |
| | | | IFB Management | Article 1 (53) of Delegated | | | |
| | | | | as defined in | | | |
| | | | | undertaking | | | |
| | | | | services | | | |
| | | | | Ancillary | | | |
| Netherlands | SPQTPE40 | LEI | Partners B.V. | institutions | B.V. | Non-mutual | Bank (DNB) |
| | 549300YXQ0Y6 | | NN Investment | financial | | | Nederlandsche |
| | | | | firms and | | | De |
| | | | | institutions, investment | | | |
| | | | | Credit | | | |
| Netherlands | Z235S79 | LEI | Holdings B.V. | | B.V. | Non-mutual | |
| | 5493001QST0I7 | | International | Regulation | | | |
| | | | Partners | of Delegated | | | |
| | | | NN Investment | Article 1 (53) | | | |
| | | | | as defined in | | | |
| | | | | undertaking | | | |
| | | | | Ancillary services | | | |
| Netherlands | PL2L9M11 | LEI | ing N.V. | insurer | N.V. | Non-mutual | Bank (DNB) |
| | 724500G3PJTY | | Schadeverzeker | Non-life | | | Nederlandsche |
| | | | ABN AMRO | | | | De |
| Netherlands | 05058077 | SC | B.V. | - | B.V. | Non-mutual | |
| | | | Assuradeuren | Regulation | | | |
| | | | ABN AMRO | of Delegated | | | |
| | | | | as defined in Article 1 (53) | | | |
| | | | | undertaking | | | |
| | | | | services | | | |
| | | | | Ancillary | | | |
| Netherlands | WHQUBMZ62 | LEI | N.V. | Life insurer | N.V. | Non-mutual | Bank (DNB) |
| | 724500FWP70 | | verzekering | | | | Nederlandsche |
| | | | Levens- | | | | De |
| | | | ABN AMRO | | | | |

System of governance Risk

profile

Valuation for Solvency purposes Capital

| | | | | Ancillary services | | | |
|-------------|---------------------|----------------------------------|-------------------------------|---------------------------------|--------------|-------------------------|--------------------------|
| | | | | undertaking as defined in | | | |
| | | | Covasa | Article 1 (53) | | | |
| | | | Servicios | of Delegated | | | |
| | | | México, S.A. de | Regulation | | | |
| Mexico | 272255 | SC | C.V. | (EU) 2015/35 Ancillary | S.A. de C.V. | Non-mutual | |
| | | | | services | | | |
| | | | | undertaking | | | |
| | | | | as defined in | | | |
| | | | | Article 1 (53) | | | |
| | | | Nationale Nederlanden | of Delegated Regulation | | | |
| Spain | V87154407 | SC | Services, A.I.E. | (EU) 2015/35 | A.I.E. | Non-mutual | |
| | | | | Ancillary | | | |
| | | | | services | | | |
| | | | | undertaking | | | |
| | | | Exploitatiemaat | as defined in Article 1 (53) | | | |
| | | | schappij | of Delegated | | | |
| | | | Wijkertunnel | Regulation | | | |
| Netherlands | 33243926 | SC | C.V. | (EU) 2015/35 | C.V. | Non-mutual | |
| | | | | Ancillary | | | |
| | | | | services undertaking | | | |
| | | | | as defined in | | | |
| | | | | Article 1 (53) | | | |
| | | | Nationale- | of Delegated | | | |
| | | | Nederlanden | Regulation | | | |
| Spain | B88397260 | SC | Oxygen, S.L.U | (EU) 2015/35 Ancillary | S.L. | Non-mutual | |
| | | | | services | | | |
| | | | | undertaking | | | |
| | | | | as defined in | | | |
| | | | | Article 1 (53) | | | |
| | | | Human Capital Scan Holding | of Delegated Regulation | | | |
| Netherlands | 27258850 | SC | • | (EU) 2015/35 | B.V. | Non-mutual | |
| | 2720000 | | | Ancillary | | | |
| | | | | services | | | |
| | | | | undertaking | | | |
| | | | | as defined in | | | |
| | | | Volmachtkanto | Article 1 (53) of Delegated | | | |
| | | | or Nederland | Regulation | | | |
| Netherlands | 58998489 | SC | B.V. | (EU) 2015/35 | B.V. | Non-mutual | |
| | | | | | | | Financial |
| | 787200KDNYVL | | | Non-life | | | Supervisory Authority |
| Romania | C2ELYG87 | LEI | NN Asigurari SA | insurer | S.A. | Non-mutual | Romania |
| | 001 | | | Ancillary | | | |
| | | | | services | | | |
| | | | | undertaking | | | |
| | | | | as defined in Article 1 (53) | | | |
| | | | Bemiddelingska | of Delegated | | | |
| | | | ntoor | Regulation | | | |
| Netherlands | 02056262 | SC | Nederland B.V. | (EU) 2015/35 | B.V. | Non-mutual | |
| | Identification code | Type of code of the ID of the | Legal Name of the | Type of | | Category (mutual/non | Supervisory |
| Country | of entity | Undertaking | undertaking | undertaking | Legal form | mutual) | Authority |
| C0010 | C0020 | C0030 | C0040 | C0050 | C0060 | C0070 | C0080 |

System of governance

Risk

profile

Valuation for Solvency purposes Capital management

| | | | | Ancillary | | |
|-------------|------------|----|-------------------|---------------------------------|--------|------------|
| | | | | services | | |
| | | | | undertaking | | |
| | | | | as defined in | | |
| | | | | Article 1 (53) | | |
| | | | | of Delegated | | |
| Notherlands | 32076168 | SC | HCS Services | Regulation | D V | Non mutual |
| Netherlands | 52070108 | 30 | B.V. | (EU) 2015/35 Ancillary | B.V. | Non-mutual |
| | | | | services | | |
| | | | | undertaking | | |
| | | | | as defined in | | |
| | | | | Article 1 (53) | | |
| | | | NN Facility | of Delegated | | |
| | | | Management, | Regulation | | |
| Slovakia | 53 237 587 | SC | s.r.o. | (EU) 2015/35 | s.r.o. | Non-mutual |
| | | | | Ancillary | | |
| | | | | services | | |
| | | | | undertaking | | |
| | | | | as defined in | | |
| | | | Oara | Article 1 (53) | | |
| | | | Qare Nederland | of Delegated | | |
| Netherlands | 62667386 | SC | Holdings B.V. | Regulation (EU) 2015/35 | B.V. | Non-mutual |
| Nethenands | 02007300 | | Holdings D.V. | Ancillary | D.V. | Non matual |
| | | | | services | | |
| | | | | undertaking | | |
| | | | | as defined in | | |
| | | | | Article 1 (53) | | |
| | | | | of Delegated | | |
| | | | Heinenoord | Regulation | | |
| Netherlands | 80540716 | SC | Invest B.V. | (EU) 2015/35 | B.V. | Non-mutual |
| | | | | Ancillary | | |
| | | | | services | | |
| | | | | undertaking | | |
| | | | | as defined in Article 1 (53) | | |
| | | | | of Delegated | | |
| | | | Human Capital | Regulation | | |
| Netherlands | 65804244 | SC | Insurance B.V. | (EU) 2015/35 | B.V. | Non-mutual |
| | | | | Ancillary | | |
| | | | | services | | |
| | | | | undertaking | | |
| | | | | as defined in | | |
| | | | | Article 1 (53) | | |
| | | | CBRE Dutch | of Delegated | | |
| | | | Office Fund | Regulation | | |
| Netherlands | 24741 | SC | FGR | (EU) 2015/35 | FGR | Non-mutual |
| | | | | Ancillary | | |
| | | | | services | | |
| | | | | undertaking as defined in | | |
| | | | | Article 1 (53) | | |
| | | | CBRE Retail | of Delegated | | |
| | | | Property Fund | Regulation | | |
| Guernsey | 23778 | SC | Iberica L.P. | | L.P. | Non-mutual |
| <i>,</i> | | | | . , | | |

| | | Category | | | | | |
|---------|---------------------|---------------|-------------------|-------------|------------|-------------|-------------|
| | Identification code | the ID of the | Legal Name of the | Type of | | (mutual/non | Supervisory |
| Country | of entity | Undertaking | undertaking | undertaking | Legal form | mutual) | Authority |
| C0010 | C0020 | C0030 | C0040 | C0050 | C0060 | C0070 | C0080 |

System of governance Risk

profile

Valuation for Solvency purposes Capital

| | | | | Ancillary | | |
|----------------|--------------|-----|-----------------|---------------------------|------|--------------|
| | | | | services | | |
| | | | | undertaking | | |
| | | | | as defined in | | |
| | | | | Article 1 (53) | | |
| | | | | of Delegated | | |
| | | | CBRE Dutch | Regulation | | |
| Netherlands | 24931 | SC | Retail Fund FGR | (EU) 2015/35 | FGR | Non-mutual |
| | | | | Ancillary | | |
| | | | | services | | |
| | | | | undertaking | | |
| | | | | as defined in | | |
| | | | | Article 1 (53) | | |
| | | | Parcom | of Delegated | | |
| | | | Investment | Regulation | | |
| Netherlands | 32136045 | SC | Fund II B.V. | (EU) 2015/35 | B.V. | Non-mutual |
| | | | | Ancillary | | |
| | | | | services | | |
| | | | | undertaking | | |
| | | | | as defined in | | |
| | | | | Article 1 (53) | | |
| | | | | of Delegated | | |
| | 2138006AETTR | | Property Fund | Regulation | | |
| United Kingdom | KKMDW129 | LEI | PAIF | (EU) 2015/35 | L.P. | Non-mutual |
| | | | | Ancillary | | |
| | | | | services | | |
| | | | | undertaking | | |
| | | | | as defined in | | |
| | | | | Article 1 (53) | | |
| | | | CBRE Dutch | of Delegated | | |
| | 25506 | | Residential | Regulation | FCD | New weiters! |
| Netherlands | 25506 | SC | Tund FGR | (EU) 2015/35 Ancillary | FGR | Non-mutual |
| | | | | services | | |
| | | | | undertaking | | |
| | | | | as defined in | | |
| | | | | Article 1 (53) | | |
| | | | Parcom | | | |
| | | | Investment | Regulation | | |
| Netherlands | 32136043 | SC | Fund III B.V. | (EU) 2015/35 | B.V. | Non-mutual |
| Nethenands | 52150015 | | runa in b.v. | Ancillary | | |
| | | | | services | | |
| | | | | undertaking | | |
| | | | | as defined in | | |
| | | | CBRE Property | Article 1 (53) | | |
| | | | Fund Central | of Delegated | | |
| | | | and Eastern | Regulation | | |
| Netherlands | 23783 | SC | Europe F.G.R. | (EU) 2015/35 | FGR | Non-mutual |
| | | | | Ancillary | | |
| | | | | services | | |
| | | | | undertaking | | |
| | | | | as defined in | | |
| | | | | Article 1 (53) | | |
| | | | CBRE European | of Delegated | | |
| | | | Industrial Fund | Regulation | | |
| Netherlands | 23772 | SC | C.V. | (EU) 2015/35 | C.V. | Non-mutual |
| | | | | | | |

| | | Category | | | | | |
|---------|---------------------|---------------|-------------------|-------------|------------|-------------|-------------|
| | Identification code | the ID of the | Legal Name of the | Type of | | (mutual/non | Supervisory |
| Country | of entity | Undertaking | undertaking | undertaking | Legal form | mutual) | Authority |
| C0010 | C0020 | C0030 | C0040 | C0050 | C0060 | C0070 | C0080 |

System of governance Risk

profile

Valuation for Solvency purposes Capital

| | | | | Ancillary | | |
|-------------|--------------|-----|------------------|----------------------------|------------|------------|
| | | | | services | | |
| | | | | undertaking | | |
| | | | | as defined in | | |
| | | | | Article 1 (53) | | |
| | | | | of Delegated | | |
| | | | | Regulation | | |
| Hungary | 01-09-929987 | SC | Allee center Kft | (EU) 2015/35 | KFT | Non-mutual |
| | | | | Ancillary | | |
| | | | | services | | |
| | | | | undertaking | | |
| | | | | as defined in | | |
| | | | | Article 1 (53) | | |
| | | | | of Delegated | | |
| | | | Fiumaranuova | Regulation | | |
| Italy | 12806290156 | SC | s.r.l. | (EU) 2015/35 | S.R.L. | Non-mutual |
| | | | | Ancillary | | |
| | | | | services | | |
| | | | | undertaking | | |
| | | | | as defined in | | |
| | | | | Article 1 (53) | | |
| | | | Parcom Buy | of Delegated | | |
| | | | Out Fund IV | Regulation | | |
| Netherlands | 34363412 | SC | B.V. | (EU) 2015/35 | B.V. | Non-mutual |
| | | | | Ancillary | | |
| | | | | services | | |
| | | | Boccaccio - | undertaking | | |
| | | | Closed-end | as defined in | | |
| | | | Real Estate | Article 1 (53) | | |
| | | | Mutual | of Delegated | Mutual | |
| | 549300SYDRSA | | Investment | Regulation | Investment | |
| Italy | P88SFX73 | LEI | Fund | (EU) 2015/35 | Fund | Non-mutual |
| | | | | Ancillary | | |
| | | | | services | | |
| | | | Dutch Churchart | undertaking | | |
| | | | Dutch Student | as defined in | | |
| | | | and Young | Article 1 (53) | | |
| | | | Professional | of Delegated | | |
| Netherlands | 24857 | SC | Housing Fund | Regulation (EU) 2015/35 | FGR | Non-mutual |
| Nethenands | 24037 | 30 | FGR | Ancillary | FGK | Non-mutuar |
| | | | | services | | |
| | | | | undertaking | | |
| | | | | as defined in | | |
| | | | The Fizz | Article 1 (53) | | |
| | | | Student | of Delegated | | |
| | | | Housing Fund | Regulation | | |
| Luxembourg | B210769 | SC | SCS | (EU) 2015/35 | SCS | Non-mutual |
| | 2210700 | | 000 | Ancillary | 565 | |
| | | | | services | | |
| | | | | undertaking | | |
| | | | | as defined in | | |
| | | | | Article 1 (53) | | |
| | | | CBRE Dutch | of Delegated | | |
| | | | Retail Fund II | Regulation | | |
| Netherlands | 24932 | SC | | (EU) 2015/35 | FGR | Non-mutual |
| | | | | | | |

| | | Category | | | | | |
|---------|---------------------|---------------|-------------------|-------------|------------|-------------|-------------|
| | Identification code | the ID of the | Legal Name of the | Type of | | (mutual/non | Supervisory |
| Country | of entity | Undertaking | undertaking | undertaking | Legal form | mutual) | Authority |
| C0010 | C0020 | C0030 | C0040 | C0050 | C0060 | C0070 | C0080 |

System of governance

Risk

profile

Valuation for Solvency purposes Capital management

| | | | | Ancillary | | |
|-------------|--------------|-----|-----------------------|----------------------------|------------|------------|
| | | | | services | | |
| | | | | undertaking | | |
| | | | | as defined in | | |
| | | | | Article 1 (53) | | |
| | | | Robeco | of Delegated | | |
| | | | Bedrijfsleninge | Regulation | | |
| Netherlands | 24823 | SC | n FGR | (EU) 2015/35 | FGR | Non-mutual |
| | | | | Ancillary | | |
| | | | | services | | |
| | | | | undertaking | | |
| | | | | as defined in | | |
| | | | | Article 1 (53) | | |
| | | | Achmea Dutch | of Delegated | | |
| | | | Health Care | Regulation | | |
| Netherlands | 25516 | SC | Property Fund | (EU) 2015/35 | FGR | Non-mutual |
| | | | | Ancillary | | |
| | | | | services | | |
| | | | | undertaking | | |
| | | | | as defined in | | |
| | | | | Article 1 (53) | | |
| | | | Delta Mainlog | of Delegated | | |
| - | | | Holding GmbH | | GmbH & Co. | |
| Germany | HRA 43630 | SC | & Co. KG | (EU) 2015/35 | KG | Non-mutual |
| | | | | Ancillary | | |
| | | | | services | | |
| | | | | undertaking | | |
| | | | | as defined in | | |
| | | | | Article 1 (53) | | |
| | | | Siresa House | of Delegated Regulation | | |
| Spain | 25496 | SC | | (EU) 2015/35 | S.L. | Non-mutual |
| Spain | 25450 | 30 | J.L. | Ancillary | J.L. | Non-matual |
| | | | | services | | |
| | | | | undertaking | | |
| | | | | as defined in | | |
| | | | | Article 1 (53) | | |
| | | | | of Delegated | | |
| | 529900TDQCZV | | Le Havre | Regulation | | |
| France | RX1H3J98 | LEI | LaFayette SNC | (EU) 2015/35 | SNC | Non-mutual |
| | | | · | Ancillary | | |
| | | | | services | | |
| | | | | undertaking | | |
| | | | | as defined in | | |
| | | | | Article 1 (53) | | |
| | | | CBRE Logistics | of Delegated | | |
| | 529900A8S3UC | | Property Fund | Regulation | | |
| Netherlands | VRGEL132 | LEI | Europe C.V. | (EU) 2015/35 | C.V. | Non-mutual |
| | | | | Ancillary | | |
| | | | | services | | |
| | | | | undertaking | | |
| | | | | as defined in | | |
| | | | | Article 1 (53) | | |
| | | | CBRE Dutch | of Delegated | | |
| | | | Residential | Regulation | | N |
| Netherlands | 25507 | SC | Fund II FGR | (EU) 2015/35 | FGR | Non-mutual |

| | | Category | | | | | |
|---------|---------------------|---------------|-------------------|-------------|------------|-------------|-------------|
| | Identification code | the ID of the | Legal Name of the | Type of | | (mutual/non | Supervisory |
| Country | of entity | Undertaking | undertaking | undertaking | Legal form | mutual) | Authority |
| C0010 | C0020 | C0030 | C0040 | C0050 | C0060 | C0070 | C0080 |

System of governance Risk

profile

Valuation for Solvency purposes Capital

management

| | | | Ancillary | | |
|------------|-----------|----------------------------------|-----------------------|------------------|-------------|
| | | | services | | |
| | | | undertaking | | |
| | | DEOS REI | as defined in | | |
| | | Germany Cross | Article 1 (53) | | |
| | | Docks 1 - | of Delegated | | |
| | | Würselen | - | GmbH & Co. | |
| Germany | HRA 49760 | SC GmbH & Co.KG | (EU) 2015/35 | KG | Non-mutual |
| | | | Ancillary | | |
| | | | services | | |
| | | | undertaking | | |
| | | DEOS REI | as defined in | | |
| | | Germany Cross | Article 1 (53) | | |
| | | Docks 2 - | of Delegated | Carley & Ca | |
| Cormony | | Hamm-Uentrop | - | GmbH & Co. KG | Non mutual |
| Germany | HRA 49776 | SC GmbH & Co.KG | (EU) 2015/35 | KG | Non-mutual |
| | | | Ancillary services | | |
| | | | undertaking | | |
| | | | as defined in | | |
| | | DEOS REI | Article 1 (53) | | |
| | | Germany Cross | of Delegated | | |
| | | Docks 3 - Essen | • | GmbH & Co. | |
| Germany | HRA 49761 | SC GmbH & Co.KG | (EU) 2015/35 | KG | Non-mutual |
| | | | Ancillary | | |
| | | | services | | |
| | | | undertaking | | |
| | | DEOS REI | as defined in | | |
| | | Germany Cross | Article 1 (53) | | |
| | | Docks 4 - | of Delegated | | |
| | | Moers GmbH & | Regulation | GmbH & Co. | |
| Germany | HRA 49762 | SC Co.KG | (EU) 2015/35 | KG | Non-mutual |
| | | | Ancillary | | |
| | | | services | | |
| | | | undertaking | | |
| | | DEOS REI | as defined in | | |
| | | • | Article 1 (53) | | |
| | | Docks 5 - | of Delegated | | |
| Correctory | | Holzgerlingen SC GmbH & Co.KG | - | GmbH & Co. | New work of |
| Germany | HRA 49763 | SC GINDH & CO.KG | (EU) 2015/35 | KG | Non-mutual |
| | | | Ancillary services | | |
| | | | undertaking | | |
| | | | as defined in | | |
| | | DEOS REI | Article 1 (53) | | |
| | | Germany Cross | of Delegated | | |
| | | Docks 6 - Kassel | Regulation | GmbH & Co. | |
| Germany | HRA 49777 | SC GmbH & Co.KG | (EU) 2015/35 | KG | Non-mutual |
| · · | | | Ancillary | | |
| | | | services | | |
| | | | undertaking | | |
| | | | as defined in | | |
| | | DEOS REI | Article 1 (53) | | |
| | | Germany Cross | of Delegated | | |
| | | Docks 7 - Brühl | | GmbH & Co. | |
| Germany | HRA 49778 | SC GmbH & Co.KG | (EU) 2015/35 | KG | Non-mutual |
| | | | | | |

| | | Category | | | | | |
|--------------|---------------------|---------------|-------------------|-------------|------------|-------------|-------------|
| | Identification code | the ID of the | Legal Name of the | Type of | | (mutual/non | Supervisory |
| Country | of entity | Undertaking | undertaking | undertaking | Legal form | mutual) | Authority |
| <u>C0010</u> | C0020 | C0030 | C0040 | C0050 | C0060 | C0070 | C0080 |

System of governance

Risk

profile

Valuation for Solvency purposes Capital management

| Country C0010 | Identification code of entity C0020 | the ID of the Undertaking C0030 | Legal Name of the undertaking C0040 | Type of undertaking C0050 | Legal form C0060 | (mutual/non mutual) C0070 | Supervisory Authority C0080 |
|------------------|---|---------------------------------------|--|---|---------------------|---------------------------------|-----------------------------------|
| Netherlands | 33243605 | SC Type of code of | Beheer III B.V. | (EU) 2015/35 | B.V. | Non-mutual Category | |
| | | | Wijkertunnel | services undertaking as defined in Article 1 (53) of Delegated Regulation | | | |
| France | 9695007C09I6 DB3ER958 | LEI | Parquest Capital B FPCI | Regulation (EU) 2015/35 Ancillary | FPCI | Non-mutual | |
| | | | | services undertaking as defined in Article 1 (53) of Delegated | | | |
| Netherlands | 724500AM4MY HCTRLF551 | LEI | ing- Maatschappij "De Hoop" | Life insurer Ancillary | N.V. | Non-mutual | De Nederlandsche Bank (DNB) |
| Netherlands | 64770672 | | Out Fund V C.V. N.V. Levensverzeker | (EU) 2015/35 | C.V. | Non-mutual | |
| | | | Parcom Buy- | Ancillary services undertaking as defined in Article 1 (53) of Delegated Regulation | | | |
| Netherlands | 32132285 | SC | Parcom Investment Fund I B.V. | Ancillary services undertaking as defined in Article 1 (53) of Delegated Regulation (EU) 2015/35 | B.V. | Non-mutual | |
| Germany | HRA 49766 | SC | DEOS REI Germany Cross Docks 10 - Lörrach GmbH & Co.KG | Ancillary services undertaking as defined in Article 1 (53) of Delegated Regulation (EU) 2015/35 | GmbH & Co. KG | Non-mutual | |
| Germany | HRA 49765 | SC | DEOS REI Germany Cross Docks 9 - Dortmund GmbH & Co.KG | Article 1 (53) of Delegated | GmbH & Co. KG | Non-mutual | |
| Germany | HRA 49764 | SC | DEOS REI Germany Cross Docks 8 - Freiburg GmbH & Co.KG | Article 1 (53) of Delegated Regulation | GmbH & Co. KG | Non-mutual | |

System of governance

Risk profile Valuation for Solvency purposes Capital management

| Appendix o | continued |
|------------|-----------|
|------------|-----------|

| C0010 | C0020 | C0030 | C0040 | C0050 | C0060 | C0070 | C0080 |
|---------------|---------------------|----------------------------------|-----------------------------|------------------------------|------------------|-------------------------|---------------|
| Country | of entity | Undertaking | undertaking | Type of undertaking | Legal form | mutual) | Authority |
| | Identification code | Type of code of the ID of the | Legal Name of the | Tuno of | | Category (mutual/non | Supervisory |
| Germany | 3C1KOU135 | LEI | | (EU) 2015/35 | KG | Non-mutual | |
| | 391200V1UEW | | B GmbH & Co. | | GmbH & Co. | | |
| | | | Deutschland II | of Delegated | | | |
| | | | DPE | Article 1 (53) | | | |
| | | | | undertaking as defined in | | | |
| | | | | services | | | |
| | | | | Ancillary | | | |
| Netherlands | 32147459 | SC | B.V. | (EU) 2015/35 | B.V. | Non-mutual | |
| | | | Investments V | Regulation | | | |
| | | | Dasym | of Delegated | | | |
| | | | | Article 1 (53) | | | |
| | | | | as defined in | | | |
| | | | | undertaking | | | |
| | | | | Ancillary services | | | |
| Netherlands | 32147455 | SC | B.V. | (EU) 2015/35 | B.V. | Non-mutual | |
| | ~~~~~~ | | Investments IV | Regulation | | | |
| | | | Dasym | of Delegated | | | |
| | | | | Article 1 (53) | | | |
| | | | | as defined in | | | |
| | | | | undertaking | | | |
| | | | | Ancillary services | | | |
| Netherlands | 25286 | SC | FGR | (EU) 2015/35 | FGR | Non-mutual | |
| Noth onload - | 25265 | | Living Venture | Regulation | 505 | New | |
| | | | Dutch Urban | of Delegated | | | |
| | | | | Article 1 (53) | | | |
| | | | | as defined in | | | |
| | | | | undertaking | | | |
| | | | | services | | | |
| | 23209 | 30 | | Ancillary | Fight | Non-mutudi | |
| Germany | 25209 | SC | Germany Cross Docks GmbH | Regulation (EU) 2015/35 | GmbH | Non-mutual | |
| | | | DEOS REI | of Delegated | | | |
| | | | DE00 25 | Article 1 (53) | | | |
| | | | | as defined in | | | |
| | | | | undertaking | | | |
| | | | | services | | | |
| Germany | 23300 | | 11511110 | Ancillary | | Non mataa | |
| Germany | 25586 | SC | | (EU) 2015/35 | GmbH & Co. KG | Non-mutual | |
| | | | IVZ Immobilien GmbH & Co | of Delegated | GmbH & Co | | |
| | | | N (7 Las a 1 1) | Article 1 (53) | | | |
| | | | | as defined in | | | |
| | | | | undertaking | | | |
| | | | | services | | | |
| Spain | 23800 | 30 | 5.A. | Ancillary | 5.A. | Non-mutudi | |
| Spain | 25860 | SC | S.A. | Regulation (EU) 2015/35 | S.A. | Non-mutual | |
| | | | Activos Inmobiliarios | of Delegated | | | |
| | | | Gestión de | Article 1 (53) | | | |
| | | | Inmoalemania | as defined in | | | |
| | | | | undertaking | | | |
| | | | | services | | | |
| | 20130302 | LLI | | Ancillary | 14. V. | . ton matual | Dank (DND) |
| Netherlands | QUL3B962 | LEI | N.V. | insurer | N.V. | Non-mutual | Bank (DNB) |
| | 724500FK6HE2 | | de Vereende | Non-life | | | Nederlandsche |

System of governance Risk

profile

Valuation for Solvency purposes Capital

| Ancillary - as defined in | | | | | | | |
|--|-------------|--------------|------|--------------------|----------------|------------|------------|
| Germany 391200PCUI6L Farallel Dei Schland III do Delegated Regulaton GmbH & C.o. Non-mutual Germany KOKD5F49 LE GmH & C.o. Regulaton GmbH & C.o. Germany KOKD5F49 LE GmH & C.o. Regulaton GmbH & C.o. France 25501 S.C. Capital IIB FPCI (EU) 2015/35 FPCI Non-mutual France 25501 S.C. Capital IIB FPCI (EU) 2015/35 FPCI Non-mutual Netherlands S Secondation Secondation Secondation Secondation Netherlands 25668 SC Fund FGR (EU) 2015/35 FGR Non-mutual Netherlands 25668 SC Fund FGR (EU) 2015/35 FGR Non-mutual Spain KKY1732 LEI Lazora SLLSAL (EU) 2015/35 SA. Non-mutual Luxembourg 25662 SC Fund FGR Korup 2015/35 SA. Non-mutual Spain KKY1732 LEI Lazora SLLSAL (EU) 2 | | | | | | | |
| Germany 391200FCU6L B GP (Paralle) GP (Paralle) | | | | | | | |
| Germany Notice 1 (3) 1200PCUJ6L Tele (4) (4) (5) (5) (5) (5) (5) (5) (5) (5) (5) (5 | | | | | undertaking | | |
| Berulation Germany KOKD5F49 LEI Germany Germany KOKD5F49 LEI Germany Germany KOK Non-mutual Ancillary Services | | | | | as defined in | | |
| 9312.00PCUJGL ILEI GmPaTallet) Regulation (EU) 2015/35 GmbH & Co. Germany KOKDSF49 LEI GmbH & Co. EU) 2015/35 KO <non-mutual< td=""> Ancilary - - Ancilary -</non-mutual<> | | | | DPE | Article 1 (53) | | |
| Germany KOKDSF49 LEI GmbH & Co (EU) 2015/35 KG Non-mutual Ancilany services undertaking services undertaking services France 25601 SC Capital II & FPCI (EU) 2015/35 FPCI Non-mutual France 25601 SC Capital II & FPCI (EU) 2015/35 FPCI Non-mutual Regulation services undertaking services undertaking services Netherlands 25668 SC Fund FGR (EU) 2015/35 FR Non-mutual Netherlands 25668 SC Fund FGR (EU) 2015/35 FGR Non-mutual Spain KNCY1732 LEI Loror SLI.S.A. (EU) 2015/35 S.A. Non-mutual Spain KNCY1732 LEI Loror SLI.S.A. (EU) 2015/35 S.A. Non-mutual Luxembourg 25662 SC SARL (EU) 2015/35 S.A. Non-mutual Korer Statistion Korer Statistion services services services Korer Statistion Korer Statistion services services services Korer Statistion Korer Statistion services services services | | | | Deutschland III | of Delegated | | |
| Germany KOKDSF49 LEI GmbH & Co (EU) 2015/35 KG Non-mutual Ancilany services undertaking services undertaking services France 25601 SC Capital II & FPCI (EU) 2015/35 FPCI Non-mutual France 25601 SC Capital II & FPCI (EU) 2015/35 FPCI Non-mutual Regulation services undertaking services undertaking services Netherlands 25668 SC Fund FGR (EU) 2015/35 FR Non-mutual Netherlands 25668 SC Fund FGR (EU) 2015/35 FGR Non-mutual Spain KNCY1732 LEI Loror SLI.S.A. (EU) 2015/35 S.A. Non-mutual Spain KNCY1732 LEI Loror SLI.S.A. (EU) 2015/35 S.A. Non-mutual Luxembourg 25662 SC SARL (EU) 2015/35 S.A. Non-mutual Korer Statistion Korer Statistion services services services Korer Statistion Korer Statistion services services services Korer Statistion Korer Statistion services services services | | 391200PCUJ6L | | B (Parallel) | Regulation | GmbH & Co. | |
| France 25601 SC Capital II B FPCI of Delegated Non-mutual France 25601 SC Capital II B FPCI (EU) 2015/35 FPCI (EU) 2015/35 Non-mutual France 25601 SC Capital II B FPCI (EU) 2015/35 FPCI (EU) 2015/35 Non-mutual Netherlaining as defined in variable Article 1 (33) variable Non-mutual Non-mutual Netherlaining SC SC Fund FGR (EU) 2015/35 FGR Non-mutual Non-mutual Netherlaining SC SC Feedential Regulation Non-mutual Non-mutual Netherlaining SC SC Fund FGR (EU) 2015/35 FGR Non-mutual Non-mutual Spain KNCY1732 LEI Lazora S.I.I. S.A. (EU) 2015/35 S.A. Non-mutual Spain KNCY1732 LEI Lazora S.I.I. S.A. (EU) 2015/35 S.A. Non-mutual Luxembourg 25662 SC S.A. R.L. Non-mutual Non-mutual Netherlaining Services Services Services Services Non-mutual Non-mutual Services Services Services Services Services Services Services <t< td=""><td>Germany</td><td>KOKD5F49</td><td>LEI</td><td></td><td></td><td></td><td>Non-mutual</td></t<> | Germany | KOKD5F49 | LEI | | | | Non-mutual |
| France 25601 SC SC Article 1(33) of Delegated request Regulation France 25601 SC Capital IIS FCI (EU) 2015/35 PCI Non-mutual Article 1(33) SC Services Services Services Services International (EU) 2015/35 PCI Non-mutual Article 1(33) Article 1(33) Netherlands 25668 SC Fund FCR (EU) 2015/35 FCR Non-mutual Netherlands 25668 SC Fund FCR (EU) 2015/35 FCR Non-mutual Spain NorY1722 LEI Lazora 5.11.5.4. (EU) 2015/35 S.A. Non-mutual Spain NNY1732 LEI Lazora 5.1.1.5.4. (EU) 2015/35 S.A. Non-mutual Luxembourg 25662 SC S.A. (EU) 2015/35 S.A. Non-mutual Netwerder Ling Services Services Services Services Services Spain NorY1732 LEI Lazora 5.1.1.5.4. (EU) 2015/35 S.A. Non-mutual Article 1(33) Services Services Services Services Services Non-mutual Service< | | | | | | | |
| France 25601 SC Capital II B FPCI FPCI Non-mutual France 25501 SC Capital II B FPCI FPCI Non-mutual France 25501 SC Capital II B FPCI FPCI Non-mutual France 25501 SC Capital II B FPCI Keulotion Ancilary Services undertaking as defined in Ancilary Ancilary Netherlands 25568 SC Fund FGR FEU Non-mutual Netherlands 25568 SC Fund FGR KEU2015/35 FGR Non-mutual Spain KNCY1732 LEI Lazora S.I.I.S.A (EU) 2015/35 S.A. Non-mutual Spain KNCY1732 LEI Lazora S.I.I.S.A (EU) 2015/35 S.A. Non-mutual Luxembourg 25662 SC S.A. Non-mutual Ancilary Spain KNCY1732 LEI Lazora S.I.I.S.A (EU) 2015/35 S.A. Non-mutual Luxembourg 25662 SC S.A. Non-mutual Ancilary Services Services Services Services Services Services | | | | | | | |
| France 25501 SC Capital II B FPCI (EU) 2015/35 FPCI Non-mutual France 25501 SC Capital II B FPCI (EU) 2015/35 FPCI Non-mutual Article 1 (S3) as defined in Article 1 (S3) as defined in Article 1 (S3) as defined in Article 1 (S3) Netherlands 25668 SC Fund FCR (EU) 2015/35 FGR Non-mutual Netherlands 25668 SC Fund FCR (EU) 2015/35 FGR Non-mutual Spain KNCY1732 LEI Lazora S.I.I.S.A. (EU) 2015/35 SAN Non-mutual Spain KNCY1732 LEI Lazora S.I.I.S.A. (EU) 2015/35 Non-mutual Spain KNCY1732 LEI Lazora S.I.I.S.A. (EU) 2015/35 SAN Non-mutual Luxembourg 25662 SC S ARtice 1 (S3) Non-mutual Luxembourg 25662 SC S AR. (EU) 2015/35 SAN Non-mutual Luxembourg 25662 SC S AR. Non-mutual Netherlands 36 defined in Article 1 (S3) S AR Non-mutual Spain KNCY1732 LEI Lazora S.I.I.S.A. (EU) 2015/35 SAR Non-mutual Luxembourg 25662 SC S AR Non-mutual Spain KNCHIR | | | | | | | |
| France 25601 SC Capital II B FPCI FPCI Non-mutual France 25601 SC Capital II B FPCI FPCI Non-mutual France 25601 SC Capital II B FPCI FPCI Non-mutual Anciliary services services services services Netherlands 25668 SC FPCI Non-mutual Netherlands 25668 SC FPCI Non-mutual Spain Sessential Regulation Non-mutual Spain KNCY1732 LEI Lazora SI.I.S.A. (EU) 2015/35 SA. Non-mutual Spain KNCY1732 LEI Lazora SI.I.S.A. (EU) 2015/35 SA. Non-mutual Luxembourg 25662 SC SA. Regulation services services services Visschers & of Delegated services | | | | | | | |
| France 25601 SC Capital II B FPCI Feguitation (EU) 2015/35 FPCI Non-mutual Ancillary Ancillary Ancillary Ancillary as defined in Article 1 (53) Vesteda of Delegated Mon-mutual Netherlands 25668 SC Fund FGR (EU) 2015/35 FGR Non-mutual Spain KNCY1732 LEI Lazora S.I.I. S.A. (EU) 2015/35 S.A. Non-mutual Spain KNCY1732 LEI Lazora S.I.I. S.A. (EU) 2015/35 S.A. Non-mutual Luxembourg 25662 SC S.A. Non-mutual Article 1 (S3) FGR Non-mutual Vesteda of Delegated services undertaking services undertaking services | | | | | | | |
| Parquest Regulation France 25601 SC Capital II B FPCI (EU) 2015/35 FPCI Non-mutual France 25601 SC Capital II B FPCI (EU) 2015/35 Non-mutual undertaking as defined in | | | | | | | |
| France 25601 SC Capital II B FPCI (EU) 2015/35 FPCI Non-mutual Ancillary as defined in Article 1 (53) as defined in Article 1 (53) FGR Non-mutual Netherlands 25668 SC Fund FGR (EU) 2015/35 FGR Non-mutual Spain XENCY1732 LEI Lazors 5.1.1. S.A. (EU) 2015/35 S.A. Non-mutual Spain KNCY1732 LEI Lazors 5.1.1. S.A. (EU) 2015/35 S.A. Non-mutual Luxembourg 25662 SC S.A.R. (EU) 2015/35 S.A. Non-mutual Luxembourg 25662 SC S.A.R. (EU) 2015/35 S.A. Non-mutual Luxembourg 25662 SC S.A.R. (EU) 2015/35 S.A. Non-mutual Netherlands 13025147 SC S.A.R. (EU) 2015/35 S.A. Non-mutual Netherlands 13025147 SC B.V. (EU) 2015/35 S.A. Non-mutual Netherlands 13025147 SC B.V. (EU) 2015/35 S.A. Non-mutual Netherlands 13025147 SC B.V. (EU) 2015/35 B.V. Non-mutual | | | | Deveryort | | | |
| Netherlands 25668 SC Fund FGR Non-mutual Netherlands 25668 SC Fund FGR P(U) 2015/35 FGR Non-mutual Netherlands 25668 SC Fund FGR P(U) 2015/35 FGR Non-mutual Spain 25668 SC Fund FGR P(U) 2015/35 S.A. Non-mutual Spain KNCY1732 LEI Lazora S.I.I. S.A. P(U) 2015/35 S.A. Non-mutual Spain KNCY1732 LEI Lazora S.I.I. S.A. Regulation Arcillary Spain KNCY1732 LEI Lazora S.I.I. S.A. Regulation Non-mutual Luxembourg 25662 SC S.A. Non-mutual Luxembourg 25662 SC S.A.R.I. Non-mutual Netherlands 13025147 SC B.V. Non-mutual Arcillary services undertaking as defined in Article 1 [| - | 25.004 | | • | | FRO | |
| Netherlands 25668 SC Fund FGR Regulation Netherlands 25668 SC Fund FGR (EU) 2015/35 FGR Non-mutual Netherlands 25668 SC Fund FGR (EU) 2015/35 FGR Non-mutual Netherlands 25668 SC Fund FGR (EU) 2015/35 FGR Non-mutual Spain Spaso0H0G24R Regulation Article 1 (53) Non-mutual Spain KNCY1732 LEI Lazora S.I.I.S.A. (EU) 2015/35 SAL Non-mutual Luxembourg 25662 SC S.A. Non-mutual MTech GP (EU) Regulation Article 1 (53) Non-mutual Luxembourg 25662 SC S.A. Non-mutual MTech GP (EU) Regulation Article 1 (53) Non-mutual Notertaking as defined in Article 1 (53) Non-mutual Luxembourg 25662 SC S.A. Non-mutual Notertaking as defined in Article 1 (53) Non-mutual Netherlands 13025147 SC B.V. Non-mutua | France | 25601 | SC | Capital II B FPCI | | FPCI | Non-mutual |
| Netherlands 25668 SC Fund FGR [CU] 2015/35 FGR Non-mutual Netherlands 25668 SC Fund FGR [CU] 2015/35 FGR Non-mutual Netherlands 25668 SC Fund FGR [CU] 2015/35 FGR Non-mutual Netherlands 25668 SC Fund FGR [CU] 2015/35 FGR Non-mutual Spain KNCY1732 LEI Lazora S.I.I.S.A [CU] 2015/35 SAA Non-mutual Spain KNCY1732 LEI Lazora S.I.I.S.A [CU] 2015/35 SAA Non-mutual Luxembourg 25662 SC S.A.RI Non-mutual Non-mutual Luxembourg 25662 SC S.A.RI Non-mutual Netherlands 13025147 SC B.V. Non-mutual | | | | | | | |
| Netherlands 25668 SC Fund FGR (EU) 2015/35 FGR Non-mutual Netherlands 25668 SC Fund FGR (EU) 2015/35 FGR Non-mutual Netherlands 25668 SC Fund FGR (EU) 2015/35 FGR Non-mutual Netherlands 25668 SC Fund FGR Ancillary services services Spain KNCY1732 LEI Lazora S.I.I. S.A. (EU) 2015/35 S.A. Non-mutual Spain KNCY1732 LEI Lazora S.I.I. S.A. (EU) 2015/35 S.A. Non-mutual Luxembourg 25662 SC S.A.R. Non-mutual as defined in Luxembourg 25662 SC S.A.R. Non-mutual Luxembourg 25662 SC S.A.R. Non-mutual Ketherlands 13025147 SC B.V. Kon-mutual Ketherlands 13025147 SC B.V. Kon-mutual Ketherlands 13025147 SC B.V. Kon-mutual Ketherlands 13025147 SC B.V. | | | | | | | |
| Netherlands 25668 SC Fund FGR Regulation Netherlands 25668 SC Fund FGR Regulation Services services services services services 959800H0G24R services of Delegated services services Spain KNCY1732 LEI Lazora S.I.I.S.A. (EU) 2015/35 S.A. Non-mutual Spain KNCY1732 LEI Lazora S.I.I.S.A. (EU) 2015/35 S.A. Non-mutual Luxembourg 25662 SC S.A.I. KICU 2015/35 S.A. Non-mutual Luxembourg 25662 SC S.A.I. KICU 2015/35 S.A. Non-mutual Netherlands 13025147 SC S.A.I. KICU 2015/35 SARL Non-mutual Netherlands 13025147 SC B.V. (EU) 2015/35 B.V. Non-mutual Netherlands 13025147 SC B.V. (EU) 2015/35 B.V. Non-mutual Netherlands 13025147 SC B.V. Scription Scription Numertaking Scription | | | | | | | |
| Netherlands 25668 SC Fund FGR (U) 2015/35 FGR Non-mutual Netherlands 25668 SC Fund FGR (U) 2015/35 FGR Non-mutual Services undertaking as defined in Article 1 (S3) of Delegated Spain KNCY1732 LEI Lazora S.I.I.S.A. (EU) 2015/35 S.A. Non-mutual Spain KNCY1732 LEI Lazora S.I.I.S.A. (EU) 2015/35 S.A. Non-mutual Luxembourg 25662 SC S.A.R.L Non-mutual Article 1 (S3) Luxembourg 25662 SC S.A.R.L Non-mutual Non-mutual Luxembourg 25662 SC S.A.R.L Non-mutual Non-mutual Luxembourg 25662 SC S.A.R.L (EU) 2015/35 SARL Non-mutual Luxembourg 25662 SC S.A.R.L (EU) 2015/35 SARL Non-mutual Luxembourg 25662 SC S.A.R.L (EU) 2015/35 SARL Non-mutual | | | | | | | |
| Netherlands 25668 SC Fund FG Regulation Netherlands 25668 SC Fund FG (EU) 2015/35 FGR Non-mutual Spain KNCY1732 LEI Lazora S.I.I. S.A. (EU) 2015/35 S.A. Non-mutual Spain KNCY1732 LEI Lazora S.I.I. S.A. (EU) 2015/35 S.A. Non-mutual Luxembourg 25662 SC S.A. KINCY1732 S.A. Non-mutual Luxembourg 25662 SC S.A. Non-mutual Non-mutual Luxembourg 25662 SC S.A. Non-mutual Non-mutual Netherlands 13025147 SC S.A. Non-mutual Non-mutual Netherlands 13025147 SC B.V. Non-mutual Netherlands 13025147 SC B.V. Non-mutual Netherlands 13025147 SC B.V. Non-mutual | | | | | Article 1 (53) | | |
| Netherlands 25668 SC Fund FGR (EU) 2015/35 FGR Non-mutual Services services undertaking as defined in as defined in as defined in Spain KNCY1732 LEI Lazora S.I.I.S.A (EU) 2015/35 S.A. Non-mutual Spain KNCY1732 LEI Lazora S.I.I.S.A (EU) 2015/35 S.A. Non-mutual Luxembourg 25662 SC S.A.R.I (EU) 2015/35 SARL Non-mutual Luxembourg 25662 SC S.A.R.I (EU) 2015/35 SARL Non-mutual Luxembourg 13025147 SC S.A.R.I (EU) 2015/35 SARL Non-mutual Netherlands 13025147 SC S.A.R.I (EU) 2015/35 S.A.V. Non-mutual Netherlands 13025147 SC B.V. Non-mutual Article 1 (53) S.A.R.I Non-mutual | | | | Vesteda | of Delegated | | |
| Ancillary services undertaking as defined in Artillary services undertaking as defined in Artillary regulation Spain KNCY1732 LEI Lazora S.I.I. S.A. (EU) 2015/35 S.A. Non-mutual Spain KNCY1732 LEI Lazora S.I.I. S.A. (EU) 2015/35 S.A. Non-mutual Luxembourg 25662 SC S.A.R. Non-mutual Luxembourg 25662 SC S.A.R. Non-mutual Article 1 (53) of Delegated Services undertaking as defined in Article 1 (53) SARL Non-mutual Luxembourg 25662 SC S.A.R. (EU) 2015/35 SARL Non-mutual Luxembourg 25662 SC S.A.R. (EU) 2015/35 B.V. Non-mutual Metherlands 13025147 SC B.V. (EU) 2015/35 B.V. Non-mutual Article 1 (53) of Delegated Article 1 (53) Generation Article 1 (53) Netherlands 13025147 SC B.V. (EU) 2015/35 B.V. Non-mutua | | | | Residential | Regulation | | |
| Spain Services undertaking Spain SP59800H0G24R Regulation Spain KNCY1732 LEI Lazora S.I.I.S.A. (EU) 2015/35 S.A. Non-mutual Luxembourg 25662 SC S.A.R. (EU) 2015/35 SARL Non-mutual Luxembourg 25662 SC S.A.R. (EU) 2015/35 SARL Non-mutual Luxembourg 25662 SC S.A.R. (EU) 2015/35 SARL Non-mutual Luxembourg 13025147 SC S.V.R. (EU) 2015/35 SARL Non-mutual Netherlands 13025147 SC B.V. (EU) 2015/35 B.V. Non-mutual Nuberlands 13025147 SC B.V. Horidlary Services Undertaking as defined in Article 1 (53) SARL Non-mutual Services Servi | Netherlands | 25668 | SC | Fund FGR | (EU) 2015/35 | FGR | Non-mutual |
| kince undertaking as defined in so defined in Satistical (53) of Delegated Fegulation Spain KNCY1732 LEI Lazora S.I.I.S.A. [U) 2015/35 S.A. Non-mutual Spain KNCY1732 LEI Lazora S.I.I.S.A. EU) 2015/35 S.A. Non-mutual Spain KNCY1732 LEI Lazora S.I.I.S.A. EU) 2015/35 S.A. Non-mutual Luxembourg 25662 SC S.A. Non-mutual Article 1(53) Luxembourg 25662 SC S.A. Non-mutual Article 1(53) Luxembourg 25662 SC S.A. Non-mutual KNCY 1732 LUX Fegulation Article 1(53) Luxembourg 25662 SC S.A.R. Non-mutual KNCY 1732 LUX Fegulation Article 1(53) KNCY 174 SC S.A.R. Non-mutual KNE 100 13025147 SC S.V. Non-mutual KNE 101 SA KNCIIIIry Services Services KNE 101 SA SA <t< td=""><td></td><td></td><td></td><td></td><td>Ancillary</td><td></td><td></td></t<> | | | | | Ancillary | | |
| so defined in 359800H0G24R as defined in 7 Delegated Spain KNCY1732 LEI Lazora S.I.I. S.A. (EU) 2015/35 S.A. Non-mutual Spain KNCY1732 LEI Lazora S.I.I. S.A. (EU) 2015/35 S.A. Non-mutual Spain KNCY1732 LEI Lazora S.I.I. S.A. (EU) 2015/35 S.A. Non-mutual Luxembourg S2662 SC S.A.L (EU) 2015/35 SARL Non-mutual Luxembourg 25662 SC S.A.L (EU) 2015/35 SARL Non-mutual Luxembourg 25662 SC S.A.L (EU) 2015/35 SARL Non-mutual Luxembourg 25662 SC S.A.L (EU) 2015/35 SARL Non-mutual Luxembourg 13025147 SC B.V. Visschers & of Delegated Corten Beheer Regulation Netherlands 13025147 SC B.V. Non-mutual Arcillary Ketherlands 13025147 SC B.V. Non-mutual Arcillary Ketherlands 13025147 SC B.V. Non-mutual Arcillary | | | | | services | | |
| so defined in 359800H0G24R as defined in 7 Delegated Spain KNCY1732 LEI Lazora S.I.I. S.A. (EU) 2015/35 S.A. Non-mutual Spain KNCY1732 LEI Lazora S.I.I. S.A. (EU) 2015/35 S.A. Non-mutual Spain KNCY1732 LEI Lazora S.I.I. S.A. (EU) 2015/35 S.A. Non-mutual Luxembourg S2662 SC S.A.L (EU) 2015/35 SARL Non-mutual Luxembourg 25662 SC S.A.L (EU) 2015/35 SARL Non-mutual Luxembourg 25662 SC S.A.L (EU) 2015/35 SARL Non-mutual Luxembourg 25662 SC S.A.L (EU) 2015/35 SARL Non-mutual Luxembourg 13025147 SC B.V. Visschers & of Delegated Corten Beheer Regulation Netherlands 13025147 SC B.V. Non-mutual Arcillary Ketherlands 13025147 SC B.V. Non-mutual Arcillary Ketherlands 13025147 SC B.V. Non-mutual Arcillary | | | | | | | |
| Spain KNCY1732 LEI Lazora S.I.I. S.A. (EU) 2015/35 S.A. Non-mutual Spain KNCY1732 LEI Lazora S.I.I. S.A. (EU) 2015/35 S.A. Non-mutual Luzenbourg KNCY1732 LEI Lazora S.I.I. S.A. (EU) 2015/35 S.A. Non-mutual Luzenbourg 25662 SC S.A.L (EU) 2015/35 SARL Non-mutual Luzenbourg 13025147 SC B.V. Non-mutual Satistical Satisti | | | | | | | |
| Spain KNCY1732 LEI Lazora S.I.I. S.A. (EU) 2015/35 S.A. Non-mutual Spain KNCY1732 LEI Lazora S.I.I. S.A. (EU) 2015/35 S.A. Non-mutual Spain KNCY1732 LEI Lazora S.I.I. S.A. (EU) 2015/35 S.A. Non-mutual Spain KNCY1732 LEI Lazora S.I.I. S.A. (EU) 2015/35 SARL Non-mutual Luxembourg 25662 SC S.A.R. Non-mutual Article 1(53) Luxembourg 25662 SC S.A.R. Non-mutual Article 1(53) Visschers & of Delegated setfined in services undertaking services Visschers & of Delegated Kricle 1(53) SARL Non-mutual Netherlands 13025147 SC B.V. Non-mutual Ketherlands 13025147 SC B.V. Non-mutual | | | | | | | |
| Spain KNCY1732 LEI Lazora S.I.I. S.A. Kon-mutual Spain KNCY1732 LEI Lazora Ancillary Services Services Spain Ancillary Services Services Services Services Luxembourg 25662 SC S.À.I (EU) 2015/35 SARL Non-mutual Luxembourg 25662 SC S.À.I (EU) 2015/35 SARL Non-mutual Luxembourg 25662 SC S.À.R.I (EU) 2015/35 SARL Non-mutual Luxembourg 13025147 SC S.À.R.I (EU) 2015/35 SARL Non-mutual Luxembourg 13025147 SC B.V. Non-mutual Services | | | | | | | |
| Spain KNCY1732 LEI Lazora S.I.I. S.A. (EU) 2015/35 S.A. Non-mutual Ancillary services services servi | | 959800H0G24R | | | | | |
| Luxembourg 25662 SC S.A.R.L (EU) 2015/35 SARL Non-mutual Luxembourg 25662 SC S.A.R.L (EU) 2015/35 B.V. Non-mutual Luxembourg 25662 SC B.V. (EU) 2015/35 B.V. Non-mutual Ancillary services undertaking services undertaking services Netherlands 13025147 SC B.V. (EU) 2015/35 B.V. Non-mutual Ancillary services undertaking as defined in Arcillary services SE SE SE | | | 1 51 | | | с л | Non mutual |
| Luxembourg 25662 SC SARL (EU) 2015/35 SARL Non-mutual Luxembourg 25662 SC SARL (EU) 2015/35 SARL Non-mutual Luxembourg 13025147 SC SARL (EU) 2015/35 SARL Non-mutual Netherlands 13025147 SC B.V. Non-mutual Services services services services Netherlands 13025147 SC B.V. Non-mutual Netherlands 13025147 SC B.V. Services Services services services services NEtherlands 13025147 SC B.V. Non-mutual Services services services services services NETHERLAND Services services services services services NETHERLAND Services services services services services Services Services services services services services services NL Boompjes Regulation Servi | Spain | KINCT1752 | | Lazora 5.1.1. 5.A. | | J.A. | Non-matual |
| Luxembourg 25662 SC S.A.R.I (EU) 2015/35 SARL Non-mutual Luxembourg 25662 SC S.A.R.I (EU) 2015/35 SARL Non-mutual Luxembourg 13025147 SC B.V. Kegulation Non-mutual Netherlands 13025147 SC B.V. Non-mutual Services services services Services Services Services Services Services Services Services Services Services Services Services Services Services | | | | | | | |
| Luxembourg 25662 SC S.À R.L (EU) 2015/35 SARL Non-mutual Luxembourg 25662 SC S.À R.L (EU) 2015/35 SARL Non-mutual Luxembourg 25662 SC S.À R.L (EU) 2015/35 SARL Non-mutual Luxembourg 25662 SC S.À R.L (EU) 2015/35 SARL Non-mutual Luxembourg 25662 SC S.À R.L (EU) 2015/35 SARL Non-mutual Luxembourg Visschers & of Delegated as defined in Article 1 (53) SARL Non-mutual Netherlands 13025147 SC B.V. (EU) 2015/35 B.V. Non-mutual Article 1 (53) services undertaking as defined in Article 1 (53) SARL Num-mutual Netherlands 13025147 SC B.V. (EU) 2015/35 B.V. Non-mutual Article 1 (53) services Services< | | | | | | | |
| Luxembourg 25662 SC S.A.R.t (EU) 2015/35 SARL Non-mutual Luxembourg 25662 SC S.A.R.t (EU) 2015/35 SARL Non-mutual Luxembourg 25662 SC S.A.R.t (EU) 2015/35 SARL Non-mutual Luxembourg 25662 SC S.A.R.t Ancillary services undertaking Luxembourg Visschers & of Delegated Article 1 (53) Article 1 (53) Non-mutual Netherlands 13025147 SC B.V. (EU) 2015/35 B.V. Non-mutual Article 1 (53) services undertaking services undertaking services Non-mutual F F GEN GEN Services Services NE Boompies NL Boompies | | | | | | | |
| Interce of DelegatedLuxembourg25662SCS.À.R.L(EU) 2015/35SARLNon-mutualLuxembourg25662SCS.À.R.LFey JuliansSARLNon-mutualServicesServicesServicesUndertakingServicesServicesServicesStateServicesServicesServicesVisschers &of DelegatedServicesServicesNetherlands13025147SCB.V.Non-mutualServicesServicesServicesServicesVisschers &ServicesServicesServicesServicesServicesServicesServicesNetherlands13025147SCB.V.Non-mutualServicesServicesServicesServicesServicesServicesServicesServicesNumertakingServices <t< td=""><td></td><td></td><td></td><td></td><td></td><td></td><td></td></t<> | | | | | | | |
| Luxembourg25662SCS.À.R.LRegulationLuxembourg25662SCS.À.R.L(EU) 2015/35SARLNon-mutualAncillaryAncillaryservicesservicesservicesundertakingas defined inArticle 1 (53)servicesNetherlands13025147SCB.V.Non-mutualNetherlands13025147SCB.V.Non-mutualNetherlands13025147SCB.V.Non-mutualNetherlands13025147SCB.V.Non-mutualNetherlandsISSSARLVisschers & servicesservicesNetherlandsISSSARLNon-mutualSCNetherlandsISSSARLNon-mutualSCNetherlandsISSSARLSARLNon-mutualNetherlandsISSSARLNon-mutualSCNetherlandsISSSARLSARLNon-mutualNetherlandsISSSARLSARLSARLNetherlandsISSSARLSARLSARLNetherlandsISSSARLSARLSARLNetherlandsISSSARLSARLSARLNetherlandsISSSARLSARLSARLSARLISSSARLSARLSARLSARLISSSARLSARLSARLSARLISSSARLSARLSARLSARLISSSARLSARLSARLSARLISSSARLSARLSARL< | | | | | | | |
| Luxembourg 25662 SC S.À.R.L (EU) 2015/35 SARL Non-mutual Ancillary services undertaking services undertaking as defined in Article 1 (53) Article 1 (53) Article 1 (53) Netherlands 13025147 SC B.V. (EU) 2015/35 B.V. Non-mutual Ancillary services undertaking services undertaking Ancillary SC B.V. (EU) 2015/35 B.V. Non-mutual Netherlands 13025147 SC B.V. (EU) 2015/35 B.V. Non-mutual Netherlands 13025147 SC B.V. (EU) 2015/35 B.V. Non-mutual Netherlands 13025147 SC B.V. (EU) 2015/35 B.V. Non-mutual Number of the services undertaking as defined in Article 1 (53) services Services <td></td> <td></td> <td></td> <td></td> <td></td> <td></td> <td></td> | | | | | | | |
| Ancillary services undertaking as defined in Article 1 (53) Visschers & of Delegated Corten Beheer Regulation Netherlands 13025147 SC B.V. Non-mutual Ancillary services undertaking as defined in Arcillary services undertaking as defined in Arcillary services undertaking as defined in Article 1 (53) of Delegated NL Boompjes Regulation | | | | | - | | |
| Netherlands 13025147 SC B.V. Kervices Visschers & of Delegated Corten Beheer Regulation Netherlands 13025147 SC B.V. Non-mutual Article 1 (53) Sc B.V. Non-mutual Netherlands 13025147 SC B.V. Non-mutual Netherlands Null Roompjes Services Services Regulation Services Services Services Services Services Services Services <td>Luxembourg</td> <td>25662</td> <td>SC</td> <td>S.A R.L</td> <td></td> <td>SARL</td> <td>Non-mutual</td> | Luxembourg | 25662 | SC | S.A R.L | | SARL | Non-mutual |
| Netherlands 13025147 SC B.V. KU2015/35 B.V. Non-mutual Article 1 (53) Visschers & of Delegated Corten Beheer Regulation Netherlands 13025147 SC B.V. Non-mutual Ancillary services undertaking sa defined in Article 1 (53) J. J. NL Boompjes Regulation Regulation Regulation | | | | | | | |
| Netherlands 13025147 SC B.V. VUSSChers & 0 B.V. Non-mutual Netherlands 13025147 SC B.V. (EU) 2015/35 B.V. Non-mutual Services undertaking as defined in as defined in as defined in Article 1 (53) J.V. Non-mutual J.V. Non-mutual B.V. Non-mutual Services J.V. B.V. Services J.V. Services B.V. Non-mutual J.V. Services B.V. Services Services Services B.V. Services Services Services B.V. Services Services Services B.V. Services Services | | | | | | | |
| Netherlands 13025147 SC B.V. VELU 2015/35 B.V. Non-mutual Netherlands 13025147 SC B.V. VELU 2015/35 B.V. Non-mutual Vetherlands 13025147 SC B.V. Vetherlands Services Vetherlands Vetherlands Vetherlands Vetherlands Services Vetherlands Vetherlands Vetherlands Services Vetherlands Services Vetherlands Vetherlands Vetherlands Services Vetherlands Services Vetherlands Vetherlands Vetherlands Services Services Services Services Vetherlands Services Services Services Services Services Services Vetherlands Services Services | | | | | undertaking | | |
| Netherlands 13025147 SC B.V. (EU) 2015/35 B.V. Non-mutual Ancillary Sc B.V. Ancillary Scrives < | | | | | as defined in | | |
| Netherlands 13025147 SC B.V. (EU) 2015/35 B.V. Non-mutual Ancillary - | | | | | Article 1 (53) | | |
| Netherlands 13025147 SC B.V. (EU) 2015/35 B.V. Non-mutual Ancillary services undertaking services undertaking Ancillary as defined in Article 1 (53) of Delegated NL Boompjes Regulation Regulation | | | | Visschers & | of Delegated | | |
| Netherlands 13025147 SC B.V. (EU) 2015/35 B.V. Non-mutual Ancillary services undertaking services undertaking Ancillary as defined in Article 1 (53) of Delegated NL Boompjes Regulation Regulation | | | | Corten Beheer | Regulation | | |
| Ancillary services undertaking as defined in Article 1 (53) of Delegated NL Boompjes Regulation | Netherlands | 13025147 | SC | B.V. | | B.V. | Non-mutual |
| services undertaking as defined in Article 1 (53) of Delegated NL Boompjes Regulation | | | | | | | |
| undertaking as defined in Article 1 (53) of Delegated NL Boompjes Regulation | | | | | • | | |
| as defined in Article 1 (53) of Delegated NL Boompjes Regulation | | | | | | | |
| Article 1 (53) of Delegated NL Boompjes Regulation | | | | | | | |
| of Delegated NL Boompjes Regulation | | | | | | | |
| NL Boompjes Regulation | | | | | | | |
| | | | | NI Boomnies | | | |
| 1/270141 3C FIUPERY 3 C.V. (EU) 2013/35 C.V. NUIHMUUU | Netherlands | 672001/1 | 50 | | | CV | Non-mutual |
| | | 07290141 | 30 | rioperty 5 c.v. | (20) 2013/33 | C.V. | Non-mutual |

| | Type of code of | | | | Category | | |
|---------|---------------------|---------------|-------------------|-------------|------------|-------------|-------------|
| | Identification code | the ID of the | Legal Name of the | Type of | | (mutual/non | Supervisory |
| Country | of entity | Undertaking | undertaking | undertaking | Legal form | mutual) | Authority |
| C0010 | C0020 | C0030 | C0040 | C0050 | C0060 | C0070 | C0080 |

System of governance Risk

profile

Valuation for Solvency purposes Capital

| | | | | Ancillary | | |
|-------------|--------------|-----|--------------------------------|----------------------------|------|------------|
| | | | | services | | |
| | | | | undertaking | | |
| | | | | as defined in | | |
| | | | | Article 1 (53) | | |
| | | | Makinist Vip | of Delegated | | |
| | | | Sigorta Aracılık | Regulation | | |
| Turkey | 828074 | SC | Hizmetleri A.Ş. | (EU) 2015/35 | A.S. | Non-mutual |
| | | | | Ancillary | | |
| | | | | services | | |
| | | | | undertaking | | |
| | | | | as defined in | | |
| | | | Sigorta Ofici | Article 1 (53) | | |
| | | | Sigorta Ofisi Plus Aracilik | of Delegated Regulation | | |
| Turkey | 794659 | SC | Hizmetleri A.S. | (EU) 2015/35 | A.S. | Non-mutual |
| Turkey | 794039 | 30 | filzmetien A.S. | Ancillary | A.J. | Non-matual |
| | | | | services | | |
| | | | | undertaking | | |
| | | | | as defined in | | |
| | | | | Article 1 (53) | | |
| | | | Ünlem Sigorta | of Delegated | | |
| | | | Aracılık | Regulation | | |
| Turkey | 161178 | SC | Hizmetleri A.Ş. | | A.S. | Non-mutual |
| | | | , | Ancillary | | |
| | | | | services | | |
| | | | | undertaking | | |
| | | | | as defined in | | |
| | | | | Article 1 (53) | | |
| | | | | of Delegated | | |
| | | | Dasym Edam | Regulation | | |
| Netherlands | 32122988 | SC | Holding B.V. | (EU) 2015/35 | B.V. | Non-mutual |
| | | | | Ancillary | | |
| | | | | services | | |
| | | | | undertaking | | |
| | | | | as defined in | | |
| | | | | Article 1 (53) | | |
| | | | | of Delegated | | |
| | | | Cyrte Fund I | Regulation | | |
| Netherlands | 32116673 | SC | Investment CV | (EU) 2015/35 | C.V. | Non-mutual |
| | | | | Ancillary | | |
| | | | | services | | |
| | | | | undertaking | | |
| | | | | as defined in | | |
| | | | | Article 1 (53) | | |
| | | | Dasym EDAM | of Delegated Regulation | | |
| Netherlands | 50641050 | SC | Holding C.V. | (EU) 2015/35 | CV | Non-mutual |
| | 30041030 | 50 | notanig c.v. | Ancillary | C.V. | Non mataan |
| | | | | services | | |
| | | | | undertaking | | |
| | | | | as defined in | | |
| | | | | Article 1 (53) | | |
| | | | NRP Nordic | of Delegated | | |
| | 529900M0L583 | | Logistic Fund | Regulation | | |
| Norway | 6J152C80 | LEI | AS | (EU) 2015/35 | AS | Non-mutual |
| · · · | | | | | | |

| | | Category | | | | | |
|---------|---------------------|---------------|-------------------|-------------|------------|-------------|-------------|
| | Identification code | the ID of the | Legal Name of the | Type of | | (mutual/non | Supervisory |
| Country | of entity | Undertaking | undertaking | undertaking | Legal form | mutual) | Authority |
| C0010 | C0020 | C0030 | C0040 | C0050 | C0060 | C0070 | C0080 |

System of governance Risk

profile

Valuation for Solvency purposes Capital

| | | | | Ancillary | | |
|-------------|---------------|-----|------------------|------------------------------|-----------|------------|
| | | | | services | | |
| | | | | undertaking | | |
| | | | | as defined in | | |
| | | | | Article 1 (53) | | |
| | | | | of Delegated | | |
| | | | Otherside | Regulation | | |
| Netherlands | 63060418 | SC | Software B.V. | (EU) 2015/35 | B.V. | Non-mutual |
| | | | | Ancillary | | |
| | | | | services | | |
| | | | | undertaking | | |
| | | | | as defined in | | |
| | | | | Article 1 (53) | | |
| | | | Rivage Euro | of Delegated | | |
| _ | 969500RVDF6B | | Debt | Regulation | 500 | N |
| France | 0NF9TL37 | LEI | Infrastructure 3 | (EU) 2015/35 | FCP | Non-mutual |
| | | | | Ancillary | | |
| | | | | services | | |
| | | | | undertaking as defined in | | |
| | | | | | | |
| | | | | Article 1 (53) | | |
| | | | Optiopay | of Delegated Regulation | | |
| Germany | HRB 161960 B | SC | GmbH | (EU) 2015/35 | GMBH | Non-mutual |
| Germany | TIKB 101900 B | 30 | GIIIDII | Ancillary | GIVIBIT | Non-matual |
| | | | | services | | |
| | | | | undertaking | | |
| | | | | as defined in | | |
| | | | | Article 1 (53) | | |
| | | | Alma mundi | of Delegated | | |
| | | | Insurtech Fund | Regulation | | |
| Spain | 25869 | SC | | (EU) 2015/35 | FCRE | Non-mutual |
| | | | | Ancillary | | |
| | | | | services | | |
| | | | | undertaking | | |
| | | | | as defined in | | |
| | | | | Article 1 (53) | | |
| | | | | of Delegated | | |
| | | | Prime ventures | Regulation | | |
| Netherlands | 71347011 | SC | V C.V. | (EU) 2015/35 | C.V. | Non-mutual |
| | | | | Ancillary | | |
| | | | | services | | |
| | | | | undertaking | | |
| | | | | as defined in | | |
| | | | | Article 1 (53) | | |
| | | | | of Delegated | | |
| | | | | Regulation | | |
| Netherlands | 51089610 | SC | Cyrte latAm | (EU) 2015/35 | Stichting | Non-mutual |
| | | | | Ancillary | | |
| | | | | services | | |
| | | | | undertaking | | |
| | | | | as defined in | | |
| | | | _ | Article 1 (53) | | |
| | | | Focus Orange | of Delegated | | |
| | | | Technology | Regulation | | |
| Netherlands | 61307068 | SC | B.V. | (EU) 2015/35 | B.V. | Non-mutual |

| | Type of code of | | | | Category | | |
|--------------|---------------------|---------------|-------------------|-------------|------------|-------------|-------------|
| | Identification code | the ID of the | Legal Name of the | Type of | | (mutual/non | Supervisory |
| Country | of entity | Undertaking | undertaking | undertaking | Legal form | mutual) | Authority |
| <u>C0010</u> | C0020 | C0030 | C0040 | C0050 | C0060 | C0070 | C0080 |

Risk

profile

Valuation for Solvency purposes Capital management

| | | | | Ancillary | | |
|-----------------|--------------|-----|---------------------------------|------------------------------|--------|------------|
| | | | | services | | |
| | | | | undertaking | | |
| | | | | as defined in | | |
| | | | | Article 1 (53) | | |
| | | | | of Delegated | | |
| | | | | Regulation | | |
| Netherlands | 27136700 | SC | Invers B.V. | (EU) 2015/35 | B.V. | Non-mutual |
| | | | | Ancillary | | |
| | | | | services | | |
| | | | | undertaking | | |
| | | | | as defined in | | |
| | | | | Article 1 (53) | | |
| | | | | of Delegated | | |
| N (1 1 1 | 24457420 | | DAS Holding | Regulation | | |
| Netherlands | 34157138 | SC | N.V. | (EU) 2015/35 | N.V. | Non-mutual |
| | | | | Ancillary | | |
| | | | | services | | |
| | | | | undertaking as defined in | | |
| | | | | | | |
| | | | | Article 1 (53) | | |
| | | | Siresa House II | of Delegated | | |
| Spain | 25863 | SC | Silesa House II S.L. | Regulation (EU) 2015/35 | S.L. | Non-mutual |
| Spain | 23803 | 30 | J.L. | Ancillary | J.L. | Non-matual |
| | | | | services | | |
| | | | | undertaking | | |
| | | | | as defined in | | |
| | | | | Article 1 (53) | | |
| | | | The | of Delegated | | |
| | | | RoadsafetyLAB | Regulation | | |
| Netherlands | 51002124 | SC | | (EU) 2015/35 | B.V. | Non-mutual |
| | | | | Ancillary | | |
| | | | | services | | |
| | | | | undertaking | | |
| | | | | as defined in | | |
| | | | | Article 1 (53) | | |
| | | | | of Delegated | | |
| | | | ION Residential | Regulation | | |
| Belgium | 764473727 | SC | Platform N.V. | (EU) 2015/35 | N.V. | Non-mutual |
| | | | | Ancillary | | |
| | | | | services | | |
| | | | | undertaking | | |
| | | | | as defined in | | |
| | | | Rivage Euro | Article 1 (53) | | |
| | | | Debt | of Delegated | | |
| | 969500THS2EQ | | Infrastructure | Regulation | | |
| France | 93PR0L23 | LEI | High return 2 | | S.A.S. | Non-mutual |
| | | | | Ancillary | | |
| | | | | services | | |
| | | | | undertaking | | |
| | | | <u> </u> | as defined in | | |
| | | | Octopus | Article 1 (53) | | |
| | | | Commercial | of Delegated | | |
| United Kingdom | 10021207 | | Real Estate Debt Fund III LP | Regulation (EU) 2015/35 | LD. | Non-mutual |
| United Kingdom | LP021207 | 30 | | (20) 2015/35 | LP | Non-mutuai |

| | | Type of code of | | | | Category | |
|---------|---------------------|-----------------|-------------------|-------------|------------|-------------|-------------|
| | Identification code | the ID of the | Legal Name of the | Type of | | (mutual/non | Supervisory |
| Country | of entity | Undertaking | undertaking | undertaking | Legal form | mutual) | Authority |
| C0010 | C0020 | C0030 | C0040 | C0050 | C0060 | C0070 | C0080 |

System of governance Risk

profile

Valuation for Solvency purposes Capital

management

| | | | | Ancillary | | |
|-------------|-------------|-----|-----------------|----------------|--------------|------------|
| | | | | services | | |
| | | | | undertaking | | |
| | | | | as defined in | | |
| | | | | Article 1 (53) | | |
| | | | | of Delegated | | |
| | | | Hayfin Amber | Regulation | | |
| Luxembourg | B256.387 | SC | GP S.A R.L. | (EU) 2015/35 | S.A.R.L. | Non-mutual |
| U | | | | Ancillary | | |
| | | | | services | | |
| | | | | undertaking | | |
| | | | | as defined in | | |
| | | | Finch Capital | Article 1 (53) | | |
| | | | Europe Fund III | of Delegated | | |
| | | | Coöperatief | Regulation | Coöperatief | |
| Netherlands | 76178383 | SC | U.A. | (EU) 2015/35 | U.A. | Non-mutual |
| | | | | Ancillary | | |
| | | | | services | | |
| | | | | undertaking | | |
| | | | | as defined in | | |
| | | | CBRE Retail | Article 1 (53) | | |
| | | | Property Fund | of Delegated | | |
| | | | France Belgium | Regulation | | |
| Netherlands | 23775 | SC | C.V. | (EU) 2015/35 | C.V. | Non-mutual |
| | | | | Ancillary | | |
| | | | | services | | |
| | | | | undertaking | | |
| | | | | as defined in | | |
| | | | | Article 1 (53) | | |
| | | | Ardstone | of Delegated | | |
| | | | Residential | Regulation | | |
| Ireland | 26248 | SC | Income Fund | (EU) 2015/35 | Mutual Fund | Non-mutual |
| | | | | Ancillary | | |
| | | | | services | | |
| | | | | undertaking | | |
| | | | | as defined in | | |
| | | | | Article 1 (53) | | |
| | | | Rivage | of Delegated | Fonds | |
| | 9695003FYDY | | Hopitaux | | professionne | |
| France | M1HC0NQ81 | LEI | Publics Euro | (EU) 2015/35 | l spécialisé | Non-mutual |
| | | | | Ancillary | | |
| | | | | services | | |
| | | | | undertaking | | |
| | | | | as defined in | | |
| | | | Macquarie | Article 1 (53) | | |
| | | | European | of Delegated | | |
| | | | Infrastructure | Regulation | | |
| Ireland | C451077 | SC | Debt Fund | (EU) 2015/35 | ICAV | Non-mutual |
| | | | | Ancillary | | |
| | | | | services | | |
| | | | | undertaking | | |
| | | | | as defined in | | |
| | | | | Article 1 (53) | | |
| | | | A.B.W. | of Delegated | | |
| | | | Assurantie- | Regulation | | |
| Netherlands | 69206244 | SC | groep B.V. | (EU) 2015/35 | B.V. | Non-mutual |
| | | | | | | |

Risk

profile

Criteria of influence

Proportional

share used for

solvency calculation

group

C0230

Solvency purposes

Capital

calculation

and under

method 1,

undertaking

Method 1:

C0260

Full

Method used

management

Inclusion in the scope of Group solvency

Date of decision if

applied

C0250

art. 214 is treatment of the

Group supervision

Yes/No

C0240

Included into scope

of group supervisio

| | | | ess and rmance | System of governan | |
|-------------------------------------|--------------------|---------------------------|--------------------|--------------------|-----------------------|
| Appendix continued | | | | | |
| | | | | | |
| Legal Name of the undertaking | | % used for | | | Criteri |
| | | the establish- ment of | | | 5 |
| | % capital share | consolidated accounts | % voting rights | Other criteria | Level of influence |
| C0040 | C0180 | C0190 | C0200 | C0210 | C0220 |
| | | | | | |
| NN Insurance Belgium NV | 100.00 | 100.00 | 100.00 | | Dominant |
| NN Insurance Services Belgium NV | 100.00 | 100.00 | 100.00 | | Dominant |
| | 100.00 | 100.00 | 100.00 | | Dominant |

| | | | | | | supervisio | Full |
|--------------------------------|--------|--------|--------|----------|--------|------------|---------------|
| NN Insurance Belgium NV | 100.00 | 100.00 | 100.00 | Dominant | 100.00 | n | consolidation |
| | | | | | | Included | |
| | | | | | | into scope | |
| | | | | | | of group | Method 1: |
| NN Insurance Services Belgium | | | | | | supervisio | Full |
| NV | 100.00 | 100.00 | 100.00 | Dominant | 100.00 | n | consolidation |
| | | | | | | Included | |
| | | | | | | into scope | |
| | | | | | | of group | Method 1: |
| NN Hellenic Life Insurance Co. | | | | | | supervisio | Full |
| Single Member S.A. | 100.00 | 100.00 | 100.00 | Dominant | 100.00 | n | consolidation |
| | | | | | | Included | |
| | | | | | | into scope | |
| | | | | | | of group | Method 1: |
| NN Biztosító Zártkörûen | | | | | | supervisio | Full |
| Mûködő Részvénytársaság | 100.00 | 100.00 | 100.00 | Dominant | 100.00 | n | consolidation |
| | | | | | | Included | |
| | | | | | | into scope | |
| | | | | | | of group | Method 1: |
| | | | | | | supervisio | Full |
| NN Non-Life insurance N.V. | 100.00 | 100.00 | 100.00 | Dominant | 100.00 | n | consolidation |
| | | | | | | Included | |
| | | | | | | into scope | |
| | | | | | | of group | Method 1: |
| | | | | | | supervisio | Full |
| NN Re (Netherlands) N.V. | 100.00 | 100.00 | 100.00 | Dominant | 100.00 | n | consolidation |
| | | | | | | Included | |
| | | | | | | into scope | |
| Nationale-Nederlanden | | | | | | of group | Method 1: |
| Schadeverzekering | | | | | | supervisio | Full |
| Maatschappij N.V. | 100.00 | 100.00 | 100.00 | Dominant | 100.00 | n | consolidation |
| | | | | | | Included | |
| | | | | | | into scope | |
| Nationale-Nederlanden | | | | | | of group | Method 1: |
| Levensverzekering | | | | | | supervisio | Full |
| Maatschappij N.V. | 100.00 | 100.00 | 100.00 | Dominant | 100.00 | n | consolidation |
| | | | | | | Included | |
| | | | | | | into scope | |
| Nationale-Nederlanden | | | | | | of group | Method 1: |
| Towarzystwo Ubezpieczeń na | | | | | | supervisio | Full |
| Życie S.A. | 100.00 | 100.00 | 100.00 | Dominant | 100.00 | n | consolidation |
| | | | | | | Included | |
| | | | | | | into scope | |
| | | | | | | of group | Method 1: |
| | | | | | | supervisio | Full |
| NN Asigurari de Viata S.A. | 100.00 | 100.00 | 100.00 | Dominant | 100.00 | n | consolidation |
| | | | | | | Included | |
| | | | | | | into scope | |
| | | | | | | of group | Method 1: |
| | | | | | | supervisio | Full |
| NN Životná poisťovňa, a.s. | 100.00 | 100.00 | 100.00 | Dominant | 100.00 | n | consolidation |
| | | | | | | | |

Appendix continued

| | | | | | | Included | |
|-----------------------------|--------|--------|--------|----------|--------|------------|---------------|
| | | | | | | into scope | |
| Nationale Nederlanden | | | | | | of group | Method 1: |
| Generales, Compania de | | | | | | supervisio | Full |
| Seguros y Reaseguros, S.A. | 100.00 | 100.00 | 100.00 | Dominant | 100.00 | n | consolidation |
| | | | | | | Included | |
| | | | | | | into scope | |
| Nationale Nederlanden Vida, | | | | | | of group | Method 1: |
| Compania de Seguros y | | | | | | supervisio | Full |
| Reaseguros. S.A. | 100.00 | 100.00 | 100.00 | Dominant | 100.00 | n | consolidation |

Risk

profile

System of

governance

Valuation for

Solvency purposes

Capital

management

| Legal Name of the undertaking | | | | | Criter | ia of influence | Inclusion in t Group | he scope of supervision | Group solvency calculation |
|-----------------------------------|-----------|---|----------|----------------|-----------|--------------------------------|-------------------------|-------------------------|---------------------------------------|
| | | % used for the establish- ment of | | | : | Proportional share used for | | Date of decision if | Method used and under method 1, |
| | % capital | consolidated | % voting | | Level of | group solvency | | | treatment of the |
| | share | accounts | - | Other criteria | influence | calculation | Yes/No | applied | undertaking |
| <u>C0040</u> | C0180 | C0190 | C0200 | C0210 | C0220 | C0230 | C0240 | C0250 | C0260 |
| | | | | | | | Included | | |
| | | | | | | | into scope | | |
| | | | | | | | of group | | |
| NN Life Insurance Company, | | | | | | | supervisio | | Method 2: |
| Ltd. | 100.00 | 100.00 | 100.00 | | Dominant | 100.00 | <u>n</u> | | Local rules |
| | | | | | | | Included | | |
| | | | | | | | into scope | | |
| | | | | | | | of group | | Method 1: |
| | | | | | | | supervisio | | Full |
| NN Hayat ve Emeklilik A.Ş. | 100.00 | 100.00 | 100.00 | | Dominant | 100.00 | <u>n</u> | | consolidation |
| | | | | | | | Included | | |
| | | | | | | | into scope | | |
| | | | | | | | of group | | |
| | | | | | | | supervisio | | Method 1: |
| NN 3rd pillar pension Romania | 100.00 | 100.00 | 100.00 | | Dominant | 100.00 | n | | Sectoral rules |
| | | | | | | | Included | | |
| | | | | | | | into scope | | |
| | | | | | | | of group | | |
| NN dôchodková správcovská | | | | | | | supervisio | | Method 1: |
| spoločnosť, a.s. | 100.00 | 100.00 | 100.00 | | Dominant | 100.00 | n | | Sectoral rules |
| | | | | | | | Included | | |
| | | | | | | | into scope | | |
| NN Pensii Societate de | | | | | | | of group | | |
| Administrare a unui Fond de | | | | | | | supervisio | | Method 1: |
| Pensii Administrat Privat S.A. | 100.00 | 100.00 | 100.00 | | Dominant | 100.00 | n | | Sectoral rules |
| | | | | | | | Included | | |
| | | | | | | | into scope | | |
| | | | | | | | of group | | |
| | | | | | | | supervisio | | Method 1: |
| NN Penzijní společnost, a.s. | 100.00 | 100.00 | 100.00 | | Dominant | 100.00 | n | | Sectoral rules |
| | | | | | | | Included | | |
| | | | | | | | into scope | | |
| Nationale-Nederlanden | | | | | | | of group | | |
| Powszechne Towarzystwo | | | | | | | supervisio | | Method 1: |
| Emerytalne S.A. | 100.00 | 100.00 | 100.00 | | Dominant | 100.00 | n | | Sectoral rules |
| | | | | | | | Included | | |
| | | | | | | | into scope | | |
| | | | | | | | of group | | |
| | | | | | | | supervisio | | Method 1: |
| NN Tatry - Sympatia, d.d.s., a.s. | 100.00 | 100.00 | 100.00 | | Dominant | 100.00 | n | | Sectoral rules |
| | | | | | | | Included | | |
| | | | | | | | into scope | | |
| NN Szolgáltató és Tanácsadó | | | | | | | of group | | Method 1: |
| Zártkörűen Működő | | | | | | | supervisio | | Full |
| Részvénytársaság | 100.00 | 100.00 | 100.00 | | Dominant | 100.00 | n | | consolidation |

Risk

profile

System of

governance

Capital management

Business and performance

| | | | | | | | Included | | |
|--|----------------------------|----------------------------|----------------------------|----------------|----------------------------|---------------------------------|---|------------------------|--|
| | | | | | | | into scope | | |
| | | | | | | | of group | | |
| Nationale-Nederlanden Bank | | | | | | | supervisio | | Method 1: |
| N.V. | 100.00 | 100.00 | 100.00 | | Dominant | 100.00 | n | | Sectoral rules |
| | | | | | | | Included | | |
| | | | | | | | into scope | | |
| | | | | | | | of group | | Method 1: |
| | 100.00 | 100.00 | 100.00 | | Development | 100.00 | supervisio | | Full |
| Zicht B.V. | 100.00 | 100.00 | 100.00 | | Dominant | 100.00 | n Is alvala d | | consolidation |
| | | | | | | | Included | | |
| Nationale-Nederlanden Usługi | | | | | | | into scope | | Method 1: |
| Finansowe Spółka z ograniczoną | | | | | | | of group supervisio | | Full |
| odpowiedzialnością (sp. z o. o) | 100.00 | 100.00 | 100.00 | | Dominant | 100.00 | supervisio n | | consolidation |
| | 100.00 | 100.00 | 100.00 | | Dominant | 100.00 | Included | | consolidation |
| | | | | | | | into scope | | |
| | | | | | | | of group | | Method 1: |
| Nationale-Nederlanden | | | | | | | supervisio | | Full |
| Intertrust B.V. | 100.00 | 100.00 | 100.00 | | Dominant | 100.00 | n | | consolidation |
| | 100.00 | 100.00 | 100.00 | | 20.11110110 | 100.00 | Included | | |
| | | | | | | | into scope | | |
| | | | | | | | of group | | Method 1: |
| Private Equity Investments II | | | | | | | supervisio | | Full |
| B.V. | 100.00 | 100.00 | 100.00 | | Dominant | 100.00 | n | | consolidation |
| | | | | | | | Inclusion in t | | Group solvency |
| Legal Name of the undertaking | | % used for | | | Criter | ia of influence Proportional | Group | supervision | calculation Method used |
| | | the establish- | | | | share used for | | Date of | and under |
| | | ment of | | | | group | | decision if | method 1, |
| | % capital share | consolidated accounts | % voting | Other criteria | Level of influence | solvency calculation | Yes/No | art. 214 is applied | treatment of the undertaking |
| C0040 | | | rights | Other Criteria | innuence | calculation | | | unuertaking |
| 00040 | C0180 | C0190 | C0200 | C0210 | C0220 | C0230 | C0240 | C0250 | C0260 |
| 0040 | C0180 | C0190 | C0200 | C0210 | C0220 | C0230 | co240 Included | C0250 | C0260 |
| | C0180 | C0190 | C0200 | C0210 | C0220 | C0230 | | C0250 | C0260 |
| | C0180 | C0190 | C0200 | C0210 | C0220 | C0230 | Included | C0250 | C0260 Method 1: |
| | C0180 | C0190 | C0200 | C0210 | C0220 | C0230 | Included into scope | C0250 | |
| Wijkertunnel Beheer I B.V. | 100.00 | C0190 100.00 | C0200 100.00 | C0210 | C0220 Dominant | c0230 100.00 | Included into scope of group | | Method 1: |
| | | | | C0210 | | | Included into scope of group supervisio | | Method 1: Full |
| | | | | C0210 | | | Included into scope of group supervisio n | | Method 1: Full |
| | | | | C0210 | | | Included into scope of group supervisio n Included into scope of group | | Method 1: Full consolidation Method 1: |
| Wijkertunnel Beheer I B.V. | 100.00 | 100.00 | 100.00 | C0210 | Dominant | 100.00 | Included into scope of group supervisio n Included into scope | | Method 1: Full consolidation Method 1: Full |
| | | | | C0210 | | | Included into scope of group supervisio n Included into scope of group supervisio n | | Method 1: Full consolidation Method 1: |
| Wijkertunnel Beheer I B.V. | 100.00 | 100.00 | 100.00 | C0210 | Dominant | 100.00 | Included into scope of group supervisio n Included into scope of group supervisio n Included | | Method 1: Full consolidation Method 1: Full |
| Wijkertunnel Beheer I B.V. | 100.00 | 100.00 | 100.00 | C0210 | Dominant | 100.00 | Included into scope of group supervisio n Included into scope of group supervisio n Included into scope | | Method 1: Full consolidation Method 1: Full consolidation |
| Wijkertunnel Beheer I B.V. | 100.00 | 100.00 | 100.00 | C0210 | Dominant | 100.00 | Included into scope of group supervisio n Included into scope of group supervisio n Included into scope of group | | Method 1: Full consolidation Method 1: Full consolidation Method 1: |
| Wijkertunnel Beheer I B.V. REI Investment I B.V. | 100.00 | 100.00 | 100.00 | C0210 | Dominant Dominant | 100.00 | Included into scope of group supervisio n Included into scope of group supervisio n Included into scope of group supervisio | | Method 1: Full consolidation Method 1: Full consolidation Method 1: Full |
| Wijkertunnel Beheer I B.V. | 100.00 | 100.00 | 100.00 | C0210 | Dominant | 100.00 | Included into scope of group supervisio n Included into scope of group supervisio n Included into scope of group supervisio n | | Method 1: Full consolidation Method 1: Full consolidation Method 1: |
| Wijkertunnel Beheer I B.V. REI Investment I B.V. | 100.00 | 100.00 | 100.00 | C0210 | Dominant Dominant | 100.00 | Included into scope of group supervisio n Included into scope of group supervisio n Included into scope of group supervisio n Included | | Method 1: Full consolidation Method 1: Full consolidation Method 1: Full |
| Wijkertunnel Beheer I B.V. REI Investment I B.V. | 100.00 | 100.00 | 100.00 | C0210 | Dominant Dominant | 100.00 | Included into scope of group supervisio n Included into scope of group supervisio n Included into scope of group supervisio n Included into scope | | Method 1: Full consolidation Method 1: Full consolidation Method 1: Full consolidation |
| Wijkertunnel Beheer I B.V. REI Investment I B.V. Private Equity Investments B.V. | 100.00 | 100.00 | 100.00 | C0210 | Dominant Dominant | 100.00 | Included into scope of group supervisio n Included into scope of group supervisio n Included into scope of group supervisio n Included into scope of group | | Method 1: Full consolidation Method 1: Full consolidation Method 1: Full consolidation |
| Wijkertunnel Beheer I B.V. REI Investment I B.V. Private Equity Investments B.V. NN Investment Partners | 100.00 | 100.00 | 100.00 100.00 100.00 | C0210 | Dominant Dominant | 100.00 100.00 100.00 | Included into scope of group supervisio into scope of group supervisio n Included into scope of group supervisio n Included into scope of group supervisio | | Method 1: Full consolidation Method 1: Full consolidation Method 1: Full consolidation |
| Wijkertunnel Beheer I B.V. REI Investment I B.V. Private Equity Investments B.V. | 100.00 | 100.00 | 100.00 | C0210 | Dominant Dominant | 100.00 | Included into scope of group supervisio into scope of group supervisio n Included into scope of group supervisio n Included into scope of group supervisio n Included into scope of group | | Method 1: Full consolidation Method 1: Full consolidation Method 1: Full consolidation |
| Wijkertunnel Beheer I B.V. REI Investment I B.V. Private Equity Investments B.V. NN Investment Partners | 100.00 | 100.00 | 100.00 100.00 100.00 | C0210 | Dominant Dominant | 100.00 100.00 100.00 | Included into scope of group supervisio into scope of group supervisio n Included into scope of group supervisio n Included into scope of group supervisio n Included | | Method 1: Full consolidation Method 1: Full consolidation Method 1: Full consolidation |
| Wijkertunnel Beheer I B.V. REI Investment I B.V. Private Equity Investments B.V. NN Investment Partners | 100.00 | 100.00 | 100.00 100.00 100.00 | C0210 | Dominant Dominant | 100.00 100.00 100.00 | Included into scope of group supervisio into scope of group supervisio n Included into scope of group supervisio n Included into scope of group supervisio n Included into scope of group | | Method 1: Full consolidation Method 1: Full consolidation Method 1: Full consolidation |
| Wijkertunnel Beheer I B.V. REI Investment I B.V. Private Equity Investments B.V. NN Investment Partners | 100.00 | 100.00 | 100.00 100.00 100.00 | C0210 | Dominant Dominant | 100.00 100.00 100.00 | Included into scope of group supervisio into scope of group supervisio n Included into scope of group supervisio n Included into scope of group supervisio n Included into scope of group supervisio | | Method 1: Full consolidation Method 1: Full consolidation Method 1: Full consolidation Method 1: Full consolidation |
| Wijkertunnel Beheer I B.V. REI Investment I B.V. Private Equity Investments B.V. NN Investment Partners Holdings N.V. | 100.00 100.00 100.00 | 100.00 100.00 100.00 | 100.00 100.00 100.00 | C0210 | Dominant Dominant Dominant | 100.00 100.00 100.00 | Included into scope of group supervisio n Included into scope of group supervisio n Included into scope of group supervisio n Included into scope of group supervisio n Included into scope of group supervisio | | Method 1: Full consolidation Method 1: Full consolidation Method 1: Full consolidation Method 1: Full consolidation |
| Wijkertunnel Beheer I B.V. REI Investment I B.V. Private Equity Investments B.V. NN Investment Partners | 100.00 | 100.00 | 100.00 100.00 100.00 | C0210 | Dominant Dominant | 100.00 100.00 100.00 | Included into scope of group supervisio into scope of group supervisio n Included into scope of group supervisio n Included into scope of group supervisio n Included into scope of group supervisio n Included into scope of group supervisio n | | Method 1: Full consolidation Method 1: Full consolidation Method 1: Full consolidation Method 1: Full consolidation |
| Wijkertunnel Beheer I B.V. REI Investment I B.V. Private Equity Investments B.V. NN Investment Partners Holdings N.V. | 100.00 100.00 100.00 | 100.00 100.00 100.00 | 100.00 100.00 100.00 | C0210 | Dominant Dominant Dominant | 100.00 100.00 100.00 | Included into scope of group supervisio into scope of group supervisio n Included into scope of group supervisio n Included into scope of group supervisio n Included into scope of group supervisio n Included into scope of group supervisio n Included | | Method 1: Full consolidation Method 1: Full consolidation Method 1: Full consolidation Method 1: Full consolidation |
| Wijkertunnel Beheer I B.V. REI Investment I B.V. Private Equity Investments B.V. NN Investment Partners Holdings N.V. | 100.00 100.00 100.00 | 100.00 100.00 100.00 | 100.00 100.00 100.00 | C0210 | Dominant Dominant Dominant | 100.00 100.00 100.00 | Included into scope of group supervisio n Included into scope of group supervisio n Included into scope of group supervisio n Included into scope of group supervisio n Included into scope of group supervisio n Included into scope of group supervisio | | Method 1: Full consolidation Method 1: Full consolidation Method 1: Full consolidation Method 1: Full consolidation |
| Wijkertunnel Beheer I B.V. REI Investment I B.V. Private Equity Investments B.V. NN Investment Partners Holdings N.V. Private Debt Investments B.V. | 100.00 100.00 100.00 | 100.00 100.00 100.00 | 100.00 100.00 100.00 | C0210 | Dominant Dominant Dominant | 100.00 100.00 100.00 | Included into scope of group supervisio n Included into scope of group supervisio n Included into scope of group supervisio n Included into scope of group supervisio n Included into scope of group supervisio n Included into scope of group supervisio | | Method 1: Full consolidation Method 1: Full consolidation Method 1: Full consolidation Method 1: Full consolidation Method 1: Full consolidation |
| Wijkertunnel Beheer I B.V. REI Investment I B.V. Private Equity Investments B.V. NN Investment Partners Holdings N.V. | 100.00 100.00 100.00 | 100.00 100.00 100.00 | 100.00 100.00 100.00 | C0210 | Dominant Dominant Dominant | 100.00 100.00 100.00 | Included into scope of group supervisio n Included into scope of group supervisio n Included into scope of group supervisio n Included into scope of group supervisio n Included into scope of group supervisio n Included into scope of group supervisio | | Method 1: Full consolidation Method 1: Full consolidation Method 1: Full consolidation Method 1: Full consolidation |

Risk

profile

System of

governance

Capital management

Business and performance

| NN Management Services, s.r.o | 100.00 | 100.00 | 100.00 | | Dominant | 100.00 | n | consolid | dation |
|---|--------|---|--------|----------------|-----------------------|---|--------------------------------------|--|--------------------------------|
| | | | | | | | into scope of group supervisio | Meth | nod 1: Full |
| AZL N.V. | 100.00 | 100.00 | 100.00 | | Dominant | 100.00 | n Included | consolid | ation |
| | | | | | | | of group supervisio | | nod 1: Full |
| | | | | | | | Included into scope | | |
| Infrastructure Equity Investments B.V. | 100.00 | 100.00 | 100.00 | | Dominant | 100.00 | supervisio n | consolid | |
| Infrastructure Equity | | | | | | | into scope of group | Meth | nod 1: Full |
| <u>C0040</u> | C0180 | C0190 | C0200 | C0210 | C0220 | C0230 | C0240 Included | C0250 | C0260 |
| C0040 | share | consolidated accounts | - | Other criteria | Level of influence | solvency calculation | Yes/No | art. 214 is treatment applied under | t of the ertaking |
| | | % used for the establish- ment of | | | | Proportional share used for group | | Date of and | od used d under ethod 1, |
| Legal Name of the undertaking | | 0/ | | | Crite | ria of influence | | supervision calc | ulation |
| Holdings B.V. | 100.00 | 100.00 | 100.00 | | Dominant | 100.00 | n Inclusion in t | consolid he scope of Group so | dation |
| NN Continental Europe | | | | | | | of group supervisio | Meth | nod 1: Full |
| | | | | | | | into scope | | |
| Investment Company | 100.00 | 100.00 | 100.00 | | Dominant | 100.00 | n Included | consolid | lation |
| Overseas Finance and | 100.00 | 100.00 | 100.00 | | Demi | 100.00 | supervisio | | Full |
| Nationale-Nederlanden | | | | | | | into scope of group | Meth | nod 1: |
| | | | | | | | Included | | |
| Nederland B.V. | 100.00 | 100.00 | 100.00 | | Dominant | 100.00 | supervisio n | consolid | |
| Nationale-Nederlanden | | | | | | | of group supervisio | Meth | nod 1: Full |
| | | | | | | | into scope | | |
| NN Insurance Eurasia N.V. | 100.00 | 100.00 | 100.00 | | Dominant | 100.00 | n Included | consolid | lation |
| NIN LOSSING EN 1 MIN | 400.05 | 400.00 | 100.05 | | D | 100.00 | supervisio | | Full |
| | | | | | | | into scope of group | Meth | nod 1: |
| | | | | | | | Included | | |
| NN Insurance International B.V. | 100.00 | 100.00 | 100.00 | | Dominant | 100.00 | supervisio n | consolid | Full dation |
| | | | | | | | into scope of group | Meth | nod 1: |
| | | | | | | | Included | | |
| NN Group N.V. | 100.00 | 100.00 | 100.00 | | Dominant | 100.00 | supervisio n | consolid | Full dation |
| | | | | | | | into scope of group | Meth | nod 1: |
| Holdinvest B.V. | 100.00 | 100.00 | 100.00 | | Dominant | 100.00 | Included | consolid | |
| Nationale-Nederlanden | | | | | | | into scope of group supervisio | Meth | nod 1: Full |
| Nederland B.V. | 100.00 | 100.00 | 100.00 | | Dominant | 100.00 | n Included | consolid | lation |
| NN Insurance Support | | | | | | | of group supervisio | | nod 1: Full |
| | | | | | | | into scope | | |

Capital management

Risk profile

Business and performance System of governance

| C0040 | % capital share C0180 | consolidated accounts C0190 | % voting rights C0200 | Other criteria C0210 | Level of influence C0220 | solvency calculation C0230 | Yes/No C0240 | art. 214 is applied C0250 | treatment of the undertaking C0260 |
|--|-----------------------------|---|-----------------------------|-------------------------|--------------------------------|---|-------------------------|---------------------------------|--|
| | | % used for the establish- ment of | | | | Proportional share used for group | · | Date of decision if | Method used and under method 1 |
| Legal Name of the undertaking | | | | | Crite | ria of influence | Inclusion in t Group | he scope of supervision | Group solvency calculation |
| AMRO Verzekeringen Holding B.V. | 51.00 | 100.00 | 51.00 | | Dominant | 100.00 | n | | consolidation |
| Nationale-Nederlanden ABN | | | | | | | of group supervisio | | Method 1: Ful |
| | | | | | | | into scope | | |
| | 100.00 | 100.00 | 100.00 | | Sommant | 100.00 | Included | | consolidation |
| Houdstermaatschappij Verzekeringen N.V. | 100.00 | 100.00 | 100.00 | | Dominant | 100.00 | supervisio n | | Full consolidation |
| Delta Lloyd | | | | | | | of group | | Method 1: |
| | | | | | | | into scope | | |
| | | | | | | | Included | | |
| REI Diaphane Fund FGR | 100.00 | 100.00 | 100.00 | | Dominant | 100.00 | n | | consolidation |
| | | | | | | | of group supervisio | | Method 1: Full |
| | | | | | | | into scope | | NA-11 LA |
| | | | | | | | Included | | |
| REI Diaphane Holding B.V. | 100.00 | 100.00 | 100.00 | | Dominant | 100.00 | n | | consolidation |
| | | | | | | | of group supervisio | | Method 1: Ful |
| | | | | | | | into scope | | Motherald |
| | | | | | | | Included | | |
| Sparklab B.V. | 100.00 | 100.00 | 100.00 | | Dominant | 100.00 | n | | consolidation |
| | | | | | | | supervisio | | Ful |
| | | | | | | | into scope of group | | Method 1: |
| | | | | | | | Included | | |
| Brokerage S.A. | 100.00 | 100.00 | 100.00 | | Dominant | 100.00 | n | | consolidation |
| NN Hellenic Insurance | | | | | | | supervisio | | Ful |
| | | | | | | | of group | | Method 1: |
| | | | | | | | Included into scope | | |
| Towarzystwo Ubezpieczeń S.A. | 100.00 | 100.00 | 100.00 | | Dominant | 100.00 | n | | consolidation |
| Nationale-Nederlanden | | | | | | | supervisio | | Ful |
| | | | | | | | of group | | Method 1 |
| | | | | | | | Included into scope | | |
| Notus Finanse S.A. | 100.00 | 100.00 | 100.00 | | Dominant | 100.00 | n Istalistation | | consolidation |
| | | | | | | | supervisio | | Ful |
| | | | | | | | of group | | Method 1 |
| | | | | | | | Included into scope | | |
| Felelősségű Társaság | 100.00 | 100.00 | 100.00 | | Dominant | 100.00 | <u>n</u> | | consolidation |
| Aktuárius Szolgáltató Korlátolt | | | | | | | supervisio | | Ful |
| NN RAS Kockázatelemzési és | | | | | | | of group | | Method 1: |
| | | | | | | | Included into scope | | |
| NN Operations (Ireland) Limited | 100.00 | 100.00 | 100.00 | | Dominant | 100.00 | n Included | | consolidation |
| | | | | | | | supervisio | | Ful |
| | | | | | | | of group | | Method 1 |
| | | | | | | | Included into scope | | |
| NN Personeel B.V. | 100.00 | 100.00 | 100.00 | | Dominant | 100.00 | n | | consolidation |
| | | | | | | | supervisio | | Ful |
| | | | | | | | of group | | Method 1 |
| | | | | | | | into scope | | |

Risk

profile

System of

governance

Capital management

Business and performance

| Defta Updy Vastgoed supervisio Full Ontwikkeling B.V. 100.00 100.00 Dominant 100.00 Included Introduced into scope supervisio Status supervisio Status BeFrank N.V. 100.00 100.00 Dominant 100.00 n Sectoral rules BeFrank PPI N.V. 100.00 100.00 Dominant 100.00 n Sectoral rules BeFrank PPI N.V. 100.00 100.00 Dominant 100.00 n Sectoral rules BeFrank PPI N.V. 100.00 100.00 S1.00 Dominant 100.00 n Sectoral rules ABN AMRO Verzekeringen B.V. 51.00 100.00 S1.00 Dominant 100.00 n consolidation N.V. 51.00 100.00 51.00 Dominant 100.00 n consolidation N.V. 51.00 100.00 51.00 Dominant 100.00 n consolidation N.V. 51.00 100.00 51.00 <th></th> <th></th> <th></th> <th></th> <th></th> <th></th> <th></th> <th></th> | | | | | | | | |
|--|--------------------------------|--------|--------|--------|-----------|--------|------------|----------------|
| Distribution origination origination origination B.V. 100.00 100.00 100.00 Dominant 100.00 no consolidation B.V. 100.00 100.00 100.00 Dominant 100.00 no consolidation Delta Joyd Vasigoed 0 100.00 100.00 Dominant 100.00 no consolidation Ontwikkeling B.V. 100.00 100.00 100.00 Dominant 100.00 no consolidation BeFrank N.V. 100.00 100.00 100.00 Dominant 100.00 no BeFrank PPI N.V. 100.00 100.00 100.00 Dominant 100.00 no consolidation Alin AMRO Verzekeringen B.V. 51.00 100.00 51.00 Dominant 100.00 no consolidation N.V. 100.00 100.00 51.00 Dominant 100.00 no consolidation Alin AMRO Verzekeringen B.V. 51.00 100.00 51.00 Dominant 100.00 no consolidation N.V. 51.00 < | | | | | | | | |
| Distributie? Zorgverzekeringen supervisio Full BV. 100.00 | | | | | | | | |
| B.V. 100.00 100.00 100.00 Dominant 100.00 n consolidation of group Deta loyd Vastgoed supervisio supervisio Fill or consolidation Ontwikkeling B.V. 100.00 100.00 100.00 Dominant 100.00 n BeFrank N.V. 100.00 100.00 100.00 Dominant 100.00 n Sectoral rules into scope of group supervisio Kethol 1: BeFrank N.V. 100.00 100.00 100.00 Dominant 100.00 n Sectoral rules into scope of group supervisio Kethol 1: BeFrank PPI N.V. 100.00 100.00 100.00 Dominant 100.00 n Sectoral rules into scope of group Methol 1: ABN AMRO Verzekeringen B.V. 51.00 100.00 51.00 Dominant 100.00 n consolidation into scope of group Methol 1: ABN AMRO Levensverzekering 51.00 100.00 51.00 Dominant 100.00 n consolidation into scope <t< td=""><td>Distributio Zerguerroleavingen</td><td></td><td></td><td></td><td></td><td></td><td></td><td></td></t<> | Distributio Zerguerroleavingen | | | | | | | |
| Defa Unyd Vastgoed of group Method 1 Ontwikkeling 8.V. 100.00 100.00 100.00 Dominant 100.00 n BeFrank N.V. 100.00 100.00 100.00 Dominant 100.00 n Gensolidation BeFrank N.V. 100.00 100.00 100.00 Dominant 100.00 n Sectoral rules BeFrank PPI N.V. 100.00 100.00 100.00 Dominant 100.00 n Sectoral rules BeFrank PPI N.V. 100.00 100.00 51.00 Dominant 100.00 n Sectoral rules ABN AMRO Verzekeringen B.V. 51.00 100.00 51.00 Dominant 100.00 n consolidation N.V. 51.00 100.00 51.00 Dominant 100.00 n consolidation N.V. 51.00 100.00 51.00 Dominant 100.00 n consolidation N.V. 51.00 100.00 51.00 Dominant 100.00 n consolidat | | 100.00 | 100.00 | 100.00 | Dominant | 100.00 | | |
| belta logd Vastgoed orgroup Method 1: supervisio Delta logd Vastgoed notukkeling B.V. 100.00 100.00 Dominant 100.00 notukkeling B.V. BelFrank N.V. 100.00 100.00 100.00 Dominant 100.00 supervisio Method 1: included BelFrank N.V. 100.00 100.00 100.00 Dominant 100.00 no Sectoral rules BelFrank PPI N.V. 100.00 100.00 100.00 Dominant 100.00 no Sectoral rules BelFrank PPI N.V. 100.00 100.00 51.00 Dominant 100.00 no consolidation ABN AMRO Verzekeringen B.V. 51.00 100.00 51.00 Dominant 100.00 no consolidation N.V. 51.00 100.00 51.00 Dominant 100.00 no consolidation N.V. 51.00 100.00 51.00 Dominant 100.00 no consolidation N.V. 51.00 100.00 51.00 Dominant | 5. v. | 100.00 | 100.00 | 100.00 | Dominant | 100.00 | | consolidation |
| Deta Ligvi Vastgoed of group Method 1: Full Ontwikkeling B.V. 100.00 100.00 Dominant 100.00 included Befrank N.V. 100.00 100.00 100.00 Dominant 100.00 supervisio Method 1: supervisio Befrank N.V. 100.00 100.00 100.00 Dominant 100.00 supervisio Befrank PPI N.V. 100.00 100.00 100.00 Dominant 100.00 netuded Befrank PPI N.V. 100.00 100.00 Dominant 100.00 netuded ABN AMRO Verzekeringen B.V. 51.00 100.00 51.00 Dominant 100.00 n consolidation N.V. 51.00 100.00< | | | | | | | | |
| Delta Logue di Vastgoed superviso Fuil di consolidation Ontwikkeling B.V. 100.00 100.00 100.00 Dominant 100.00 Included Befrank N.V. 100.00 100.00 100.00 Dominant 100.00 Method 1: Befrank N.V. 100.00 100.00 100.00 Dominant 100.00 nel vided Befrank PPI N.V. 100.00 100.00 Dominant 100.00 nel vided Befrank PPI N.V. 100.00 100.00 Dominant 100.00 nel vided ABN AMRO Verzekeringen B.V. 51.00 100.00 51.00 Dominant 100.00 nel vided ABN AMRO Levensverzekering N.V. 51.00 100.00 51.00 Dominant 100.00 nel vided ABN AMRO Levensverzekering S1.00 100.00 51.00 Dominant 100.00 nel vided ABN AMRO Levensverzekering S1.00 100.00 51.00 Dominant 100.00 nel vided ABN AMRO Schadeverzekering S1.00 100.00 | | | | | | | • | Method 1: |
| BeFrank NV. 100.00 100.00 100.00 Dominant 100.00 n Sectoral rules info scope of group supervisio Method 1: ind scope of group of group Method 1: ind scope of group Method 1: ind scope of group Method 1: supervisio Full ABN AMRO Verzekeringen B.V. 51.00 100.00 51.00 Dominant 100.00 n consolidation N.V. 51.00 100.00 51.00 Dominant 100.00 n consolidation fund supervisio Full into scope of group Method 1: supervisio Full international Holdings E.V. 100.00 100.00 100.00 Dominant 100.00 n consolidation Included into scope of group Method 1: supervisio Full international Holdings E.V. 100.00 100.00 100.00 Dominant 100.00 n consolidation Included into scope of group Method 1: supervisio Full International Holdings E.V. 100.00 100.00 100.00 Dominant 100.00 n consolidation Included into scope of group Method 1: supervisio Full International Holdings E.V. 100.00 100.00 100.00 Dominant 100.00 n consolidation Included into scope of group Method 1: supervisio Full International Holdings | Delta Lloyd Vastgoed | | | | | | | Full |
| BeFrank N.V. 100.00 100.00 100.00 Dominant 100.00 in Sectoral rules superviso Method 1: included into scope different PPI N.V. 100.00 100.00 100.00 Dominant 100.00 in Sectoral rules into scope different PPI N.V. 100.00 100.00 100.00 Dominant 100.00 in Sectoral rules different PPI N.V. 100.00 100.00 51.00 Dominant 100.00 in Sectoral rules different PPI N.V. 100.00 100.00 51.00 Dominant 100.00 in Sectoral rules different PPI N.V. 100.00 100.00 51.00 Dominant 100.00 in Sectoral rules different PPI N.V. 100.00 51.00 Dominant 100.00 in Sectoral rules different PPI N.V. 100.00 51.00 Dominant 100.00 in Sectoral rules different PPI N.V. 100.00 51.00 Dominant 100.00 in Sectoral rules different PPI N.V. 100.00 51.00 Dominant 100.00 in Consolidation included into scope different PPI N.V. 51.00 100.00 51.00 Dominant 100.00 in Consolidation included into scope different PPI N.V. 51.00 100.00 51.00 Dominant 100.00 in Consolidation included into scope different PPI N.V. 51.00 100.00 51.00 Dominant 100.00 in Consolidation included into scope different PPI N.V. 51.00 100.00 51.00 Dominant 100.00 in Consolidation included into scope different PPI N.V. 51.00 100.00 51.00 Dominant 100.00 in Consolidation included into scope different PPI N.V. 51.00 100.00 51.00 Dominant 100.00 in Consolidation included into scope different PPI N.V. 51.00 100.00 51.00 Dominant 100.00 in Consolidation included into scope different PPI N.V. 51.00 100.00 100.00 Dominant 100.00 in Consolidation included into scope different PPI N.V. 51.00 100.00 100.00 Dominant 100.00 in Consolidation included into scope different PPI N.V. 100.00 100.00 Dominant 100.00 in Consolidation included into scope different PPI N.V. 51.00 100.00 100.00 Dominant 100.00 in Consolidation included into scope different PPI N.V. 51.00 100.00 100.00 Dominant 100.00 in Consolidation included into scope different PPI N.V. 51.00 100.00 100.00 Dominant 100.00 in Consolidation included into scope different PPI N.V. 51.00 100.00 100.00 Dominant 100.00 in Consolidation included into scope di | Ontwikkeling B.V. | 100.00 | 100.00 | 100.00 | Dominant | 100.00 | n | consolidation |
| BeFrank N.V. 100.00 100.00 100.00 Dominant 100.00 Method 1: Included of group BeFrank PPI N.V. 100.00 100.00 100.00 Dominant 100.00 n Sectoral rules of group BeFrank PPI N.V. 100.00 100.00 100.00 Dominant 100.00 n Sectoral rules of group ABN AMRO Verzekeringen B.V. 51.00 100.00 51.00 Dominant 100.00 n Consolidation into scope ABN AMRO Levensverzekering N.V. 51.00 100.00 51.00 Dominant 100.00 n consolidation into scope ABN AMRO Levensverzekering N.V. 51.00 100.00 51.00 Dominant 100.00 n consolidation into scope ABN AMRO Schadeverzekering N.V. 51.00 100.00 51.00 Dominant 100.00 n consolidation into scope ABN AMRO Schadeverzekering N.V. 51.00 100.00 51.00 Dominant 100.00 n consolidation into scope Included into scope included into scope included into scope <td></td> <td></td> <td></td> <td></td> <td></td> <td></td> <td>Included</td> <td></td> | | | | | | | Included | |
| BeFrank N.V. 100.00 100.00 Dominant 100.00 Included into scope of group supervisio Method 1: Sectoral rules BeFrank PPI N.V. 100.00 100.00 Dominant 100.00 n Sectoral rules BeFrank PPI N.V. 100.00 100.00 Dominant 100.00 n Sectoral rules BeFrank PPI N.V. 100.00 100.00 Dominant 100.00 n Costoral rules BeFrank PPI N.V. 100.00 100.00 Dominant 100.00 n Costoral rules BeFrank PPI N.V. 100.00 100.00 S1.00 Dominant 100.00 n Costoral rules ABN AMRO Verzekeringen B.V. 51.00 100.00 51.00 Dominant 100.00 n Costoral rules ABN AMRO Levensverzekering S1.00 100.00 51.00 Dominant 100.00 n Costoral rules ABN AMRO Schadeverzekering S1.00 100.00 51.00 Dominant 100.00 n costoral rules ABN AMRO Schadeverzekering < | | | | | | | • | |
| BeFrank N.V. 100.00 100.00 100.00 Dominant 100.00 n Sectoral rules included into scope included into sco | | | | | | | | |
| BeFrank PPI N.V. 100.00 100.00 Dominant 10000 n Supervisio Method 1: supervisio BeFrank PPI N.V. 100.00 100.00 Dominant 10000 n Sectoral rules ABN AMRO Verzekeringen B.V. 51.00 100.00 51.00 Dominant 100.00 n cossel ABN AMRO Levensverzekering 51.00 100.00 51.00 Dominant 100.00 n cossel ABN AMRO Levensverzekering 51.00 100.00 51.00 Dominant 100.00 n cossel Group Method 1: ABN AMRO Levensverzekering 51.00 100.00 51.00 Dominant 100.00 n consolidation N.V. 51.00 100.00 51.00 Dominant 100.00 n consolidation N.V. 51.00 100.00 51.00 Dominant 100.00 n consolidation N.V. 51.00 100.00 51.00 Dominant 100.00 n consolidation | | 100.00 | 100.00 | 100.00 | Densinent | 100.00 | | |
| BeFrank PPI N.V. 100.00 100.00 100.00 Dominant 100.00 n Sectoral rules ABN AMRO Verzekeringen B.V. 51.00 100.00 51.00 Dominant 100.00 n consolidation ABN AMRO Verzekeringen B.V. 51.00 100.00 51.00 Dominant 100.00 n consolidation ABN AMRO Verzekeringen B.V. 51.00 100.00 51.00 Dominant 100.00 n consolidation NV 51.00 100.00< | BeFrank N.V. | 100.00 | 100.00 | 100.00 | Dominant | 100.00 | | Sectoral rules |
| BeFrank PPI N.V. 100.00 100.00 100.00 Dominant 100.00 no. Sectoral rules ABN AMRO Verzekeringen B.V. 51.00 100.00 51.00 Dominant 100.00 ncluded ABN AMRO Verzekeringen B.V. 51.00 100.00 51.00 Dominant 100.00 ncluded ABN AMRO Verzekeringen B.V. 51.00 100.00 51.00 Dominant 100.00 ncluded ABN AMRO Levensverzekering 51.00 100.00 51.00 Dominant 100.00 ncluded ABN AMRO Schadeverzekering 51.00 100.00 51.00 Dominant 100.00 ncluded ABN AMRO Assuradeuren B.V. 51.00 100.00 51.00 Dominant 100.00 nconsolidation NV. 51.00 100.00 51.00 Dominant 100.00 nconsolidation NV. 51.00 100.00 51.00 Dominant 100.00 nconsolidation NV. 51.00 100.00 100.00 Dominant 100.00 nconsolidat | | | | | | | | |
| BeFrank PPI N.V. 100.00 100.00 100.00 Dominant 100.00 ncluded BeFrank PPI N.V. 100.00 100.00 100.00 Dominant 100.00 ncluded ABN AMRO Verzekeringen B.V. 51.00 100.00 51.00 Dominant 100.00 nccosplication ABN AMRO Levensverzekering 51.00 100.00 51.00 Dominant 100.00 nccosplication NV. 51.00 100.00 51.00 Dominant 100.00 nccosplication ABN AMRO Levensverzekering 51.00 100.00 51.00 Dominant 100.00 nccosplication NV. 51.00 100.00 51.00 Dominant 100.00 nccosplication ABN AMRO Assuradeuren B.V. 51.00 100.00 51.00 Dominant 100.00 nccosplication ABN AMRO Schadeverzekering 51.00 100.00 51.00 Dominant 100.00 nccosplication NV. 51.00 100.00 100.00 Dominant 100.00 ncconsplication | | | | | | | • | |
| BeFrank PPI N.V. 100.00 100.00 100.00 Dominant 100.00 n Sectoral rules ABN AMRO Verzekeringen B.V. 51.00 100.00 51.00 Dominant 100.00 n consolidation ABN AMRO Verzekeringen B.V. 51.00 100.00 51.00 Dominant 100.00 n consolidation ABN AMRO Levensverzekering | | | | | | | | Method 1: |
| ABN AMRO Verzekeringen B.V. 51.00 100.00 51.00 Dominant 100.00 n consolidation ABN AMRO Levensverzekering N.V. 51.00 100.00 51.00 Dominant 100.00 n consolidation NV. 51.00 100.00 51.00 Dominant 100.00 n consolidation ABN AMRO Assuradeuren B.V. 51.00 100.00 51.00 Dominant 100.00 n consolidation ABN AMRO Schadeverzekering NV. 51.00 100.00 51.00 Dominant 100.00 n consolidation NV. 51.00 100.00 100.00 Dominant 100.00 n consolidation NV Investment Partners NN Investment Partners B.V. 100.00 100.00 100.00 Dominant 100.00 n consolidation Included into scope into | BeFrank PPI N.V. | 100.00 | 100.00 | 100.00 | Dominant | 100.00 | | |
| ABN AMRO Verzekeringen B.V. 51.00 100.00 51.00 Dominant 100.00 n consolidation of group Method 1: ABN AMRO Levensverzekering N.V. 51.00 100.00 51.00 Dominant 100.00 n consolidation of group Method 1: ABN AMRO Assuradeuren B.V. 51.00 100.00 51.00 Dominant 100.00 n consolidation of group Method 1: ABN AMRO Assuradeuren B.V. 51.00 100.00 51.00 Dominant 100.00 n consolidation of group Method 1: ABN AMRO Assuradeuren B.V. 51.00 100.00 51.00 Dominant 100.00 n consolidation of group Method 1: ABN AMRO Schadeverzekering N.V. 51.00 100.00 51.00 Dominant 100.00 n consolidation of group Method 1: ABN AMRO Schadeverzekering N.V. 51.00 100.00 51.00 Dominant 100.00 n consolidation of group Method 1: ABN AMRO Schadeverzekering N.V. 51.00 100.00 51.00 Dominant 100.00 n consolidation of group Method 1: NV investment Partners I.V. 100.00 100.00 100.00 Dominant 100.00 n consolidation of group Method 1: NN investment Partners I.V. 100.00 100.00 100.00 Dominant 100.00 n consolidation into scope of group Method 1: FIB Management Holdings Sdn Method 1: IFB Management Holdings Sdn Method 1: IFB Management Holdings Sdn Method 1: NN Finance s.r.0 100.00 100.00 100.00 Dominant 100.00 n consolidation into scope of group Method 1: NN Finance s.r.0 100.00 100.00 100.00 Dominant 100.00 n consolidation into scope of group Method 1: NN Finance s.r.0 100.00 100.00 100.00 Dominant 100.00 n consolidation into scope of group Method 1: NN Finance s.r.0 100.00 100.00 100.00 Dominant 100.00 n consolidation into scope of group Method 1: NN Finance s.r.0 100.00 100.00 100.00 Dominant 100.00 n consolidation into scope of group Method 1: NN Finance s.r.0 100.00 100.00 100.00 Dominant 100.00 n consolidation into scope of group Method 1: NN Finance s.r.0 100.00 100.00 100.00 Dominant 100.00 n consolidation into scope of group Method 1: NN Finance s.r.0 100.00 100.00 100.00 Dominant 100.00 n consolidation into scope of group Method 1: NN Finance s.r.0 100.00 100.00 100.00 Dominant 100.00 n consolidation into scope o | | | | | | | | |
| ABN AMRO Verzekeringen B.V. 51.00 100.00 51.00 Dominant 100.00 n consolidation ABN AMRO Levensverzekering S1.00 100.00 51.00 Dominant 100.00 n consolidation N.V. 51.00 100.00 51.00 Dominant 100.00 n consolidation ABN AMRO Assuradeuren B.V. 51.00 100.00 51.00 Dominant 100.00 n consolidation ABN AMRO Assuradeuren B.V. 51.00 100.00 51.00 Dominant 100.00 n consolidation ABN AMRO Schadeverzekering S1.00 100.00 51.00 Dominant 100.00 n consolidation N.V. 51.00 100.00 51.00 Dominant 100.00 n consolidation ABN AMRO Schadeverzekering S1.00 100.00 51.00 Dominant 100.00 n consolidation N.V. 51.00 100.00 51.00 Dominant 100.00 n consolidation Included | | | | | | | | |
| ABN AMRO Verzekeringen B.V. 51.00 100.00 51.00 Dominant 100.00 n consolidation ABN AMRO Levensverzekering | | | | | | | • | Method 1: |
| ABN AMRO Levensverzekering ABN AMRO Levensverzekering N.V. 51.00 100.00 51.00 Dominant 100.00 n consolidation included into scope of group Method 1: supervisio Full ABN AMRO Assuradeuren B.V. 51.00 100.00 51.00 Dominant 100.00 n consolidation included into scope of group Method 1: supervisio Full N.V. 51.00 100.00 51.00 Dominant 100.00 n consolidation N.V. 51.00 100.00 100.00 Dominant 100.00 n consolidation Included into scope of group Method 1: supervisio Full N.V. 51.00 100.00 100.00 Dominant 100.00 n consolidation Included into scope of group Method 1: supervisio Full N.V investment Partners NN Investment Partners B.V. 100.00 100.00 100.00 Dominant 100.00 n consolidation INI Investment Partners B.V. 100.00 100.00 100.00 Dominant 100.00 n consolidation INI Investment Holdings Sdn Bhd 100.00 100.00 100.00 Dominant 100.00 n consolidation IFB Management Holdings Sdn Bhd 100.00 100.00 100.00 Dominant 100.00 n consolidation INF Inance s.r.o 100.00 100.00 100.00 Dominant 100.00 n consolidation Included into scope of group Method 1: supervisio Full NF Inance s.r.o 100.00 100.00 100.00 Dominant 100.00 n consolidation INI Investinent Full Included into scope of group Method 1: supervisio Full NF Inance s.r.o 100.00 100.00 100.00 Dominant 100.00 n consolidation Included into scope of group Method 1: supervisio Full NF Inance s.r.o 100.00 100.00 100.00 Dominant 100.00 n consolidation Included into scope of group Method 1: supervisio Full NF Inance s.r.o 100.00 100.00 100.00 Dominant 100.00 n consolidation Included into scope of group Method 1: supervisio Full Supervisio Full Super | | | | | | | supervisio | Full |
| ABN AMRO Levensverzekering N.V. 51.00 100.00 51.00 Dominant 100.00 n consolidation into scope of group ABN AMRO Assuradeuren B.V. 51.00 100.00 51.00 Dominant 100.00 n consolidation into scope of group ABN AMRO Schadeverzekering N.V. 51.00 100.00 51.00 Dominant 100.00 n consolidation NV S1.00 100.00 S1.00 Dominant 100.00 n consolidation included into scope of group Method 1: supervisio Full International Holdings B.V. 100.00 100.00 100.00 Dominant 100.00 n consolidation into scope of group Method 1: supervisio Full International Holdings B.V. 100.00 100.00 100.00 Dominant 100.00 n consolidation into scope of group Method 1: Supervisio Full International Holdings Sdn Holding Holdings Sdn Holding Holdings Sdn Holdings Sdn Holding Holdings Sdn Holdings Sdn Holding Holdings Sdn Holdings Sdn Holdings Holding Holdings Sdn Holding Holdings Holding Holdings Holding Holdings Holding Holdings Holding Holdings Holding Holdings Holding Holding Holding Holdings Holding | ABN AMRO Verzekeringen B.V. | 51.00 | 100.00 | 51.00 | Dominant | 100.00 | | consolidation |
| ABN AMRO Levensverzekering N.V. 51.00 100.00 51.00 Dominant 100.00 n consolidation N.V. 51.00 100.00 51.00 Dominant 100.00 n consolidation of group Method 1: supervisio Full ABN AMRO Assuradeuren B.V. 51.00 100.00 51.00 Dominant 100.00 n consolidation into scope of group Method 1: supervisio Full N.V. 51.00 100.00 51.00 Dominant 100.00 n consolidation of group Method 1: supervisio Full Into scope of group Method 1: supervisio Full International Holdings B.V. 100.00 100.00 100.00 Dominant 100.00 n consolidation Included Into scope of group Method 1: supervisio Full International Holdings B.V. 100.00 100.00 100.00 Dominant 100.00 n consolidation Included Into scope of group Method 1: supervisio Full International Holdings B.V. 100.00 100.00 100.00 Dominant 100.00 n consolidation Included Into scope of group Method 1: supervisio Full Into scope Into scop | | | | | | | | |
| ABN AMRO Levensverzekering N.V. S1.00 100.00 51.00 Dominant 100.00 n consolidation N.V. S1.00 100.00 51.00 Dominant 100.00 n consolidation ABN AMRO Assuradeuren B.V. S1.00 100.00 S1.00 Dominant 100.00 n consolidation ABN AMRO Assuradeuren B.V. S1.00 100.00 S1.00 Dominant 100.00 n consolidation ABN AMRO Schadeverzekering N.V. S1.00 100.00 S1.00 Dominant 100.00 n consolidation N.V. S1.00 100.00 S1.00 Dominant 100.00 n consolidation N.V. S1.00 100.00 S1.00 Dominant 100.00 n consolidation International Holdings B.V. 100.00 100.00 100.00 Dominant 100.00 n Sectoral rules IFB Management Holdings Stn 100.00 100.00 100.00 Dominant 100.00 n consolidation </td <td></td> <td></td> <td></td> <td></td> <td></td> <td></td> <td>•</td> <td></td> | | | | | | | • | |
| N.V. 51.00 100.00 51.00 Dominant 100.00 n consolidation ABN AMRO Assuradeuren B.V. 51.00 100.00 51.00 Dominant 100.00 n consolidation ABN AMRO Assuradeuren B.V. 51.00 100.00 51.00 Dominant 100.00 n consolidation ABN AMRO Schadeverzekering included into scope included into scope figroup Method 1: NV. 51.00 100.00 51.00 Dominant 100.00 n consolidation NV. 51.00 100.00 51.00 Dominant 100.00 n consolidation NV. 51.00 100.00 100.00 Dominant 100.00 n consolidation NN Investment Partners into scope of group Method 1: supervisio Full NN Investment Partners B.V. 100.00 100.00 100.00 Dominant 100.00 n Sectoral rules IFB Management Holdings Sdn 100.00 100.00 100.00 Dominant 100.00 n consolidation | | | | | | | | |
| ABN AMRO Assuradeuren B.V. 51.00 100.00 51.00 Dominant 100.00 n consolidation ABN AMRO Assuradeuren B.V. 51.00 100.00 51.00 Dominant 100.00 n consolidation ABN AMRO Schadeverzekering into scope of group Method 1: supervisio Full N.V. 51.00 100.00 51.00 Dominant 100.00 n consolidation N.V. 51.00 100.00 51.00 Dominant 100.00 n consolidation N.V. 51.00 100.00 100.00 Dominant 100.00 n consolidation International Holdings B.V. 100.00 100.00 100.00 Dominant 100.00 n consolidation International Holdings Sdn Included into scope of group Method 1: supervisio Method 1: IPI International Holdings Sdn 100.00 100.00 Dominant 100.00 n consolidation IPI International Holdings Sdn 100.00 100.00 100.00 n consolidation into scope < | • | E1 00 | 100.00 | E1 00 | Dominant | 100.00 | • | |
| ABN AMRO Assuradeuren B.V. 51.00 100.00 51.00 Dominant 100.00 no consolidation ABN AMRO Schadeverzekering | <u>N.v.</u> | 51.00 | 100.00 | 51.00 | DOMINANT | 100.00 | | consolidation |
| ABN AMRO Assuradeuren B.V. 51.00 100.00 51.00 Dominant 100.00 n consolidation ABN AMRO Schadeverzekering N.V. 51.00 100.00 51.00 Dominant 100.00 n consolidation NV. 51.00 100.00 51.00 Dominant 100.00 n consolidation into scope into scope in | | | | | | | | |
| ABN AMRO Assuradeuren B.V. 51.00 100.00 51.00 Dominant 100.00 Included into scope of group Method 1: ABN AMRO Schadeverzekering N.V. 51.00 100.00 51.00 Dominant 100.00 n consolidation into scope of group Method 1: supervisio Full International Holdings B.V. 100.00 100.00 100.00 Dominant 100.00 n consolidation of group of group Method 1: supervisio Full International Holdings B.V. 100.00 100.00 100.00 Dominant 100.00 n consolidation supervisio for group of gr | | | | | | | • | Method 1: |
| ABN AMRO Assuradeuren B.V. 51.00 100.00 51.00 Dominant 100.00 n consolidation ABN AMRO Schadeverzekering | | | | | | | | Full |
| ABN AMRO Schadeverzekering V. Stand 100.00 Included 100.00 Inclu | ABN AMRO Assuradeuren B.V. | 51.00 | 100.00 | 51.00 | Dominant | 100.00 | | consolidation |
| ABN AMRO SchadeverzekeringOf groupMethod 1: supervisioN.V.51.00100.0051.00Dominant100.00nconsolidationN.V.51.00100.0051.00Dominant100.00nconsolidationNI hrvestment Partners | | | | | | | Included | |
| ABN AMRO Schadeverzekering N.V. 51.00 100.00 51.00 Dominant 100.00 n consolidation Included I | | | | | | | • | |
| N.V. 51.00 100.00 51.00 Dominant 100.00 n consolidation INV. Included into scope into scope into scope into scope INV Investment Partners 100.00 100.00 100.00 Dominant 100.00 n consolidation International Holdings B.V. 100.00 100.00 100.00 Dominant 100.00 n consolidation International Holdings B.V. 100.00 100.00 100.00 Dominant 100.00 n consolidation INN Investment Partners B.V. 100.00 100.00 100.00 Dominant 100.00 n Sectoral rules IFB Management Holdings Sdn 100.00 100.00 100.00 Dominant 100.00 n consolidation IFB Management Holdings Sdn 100.00 100.00 Dominant 100.00 n consolidation INN Finance s.r.o 100.00 100.00 100.00 Dominant 100.00 n consolidation INN Finance s.r.o 100.00 100.00 100.00 Dominant 100.00 n< | | | | | | | | |
| NN Investment Partners Included International Holdings B.V. 100.00 100.00 Dominant 100.00 nconsolidation International Holdings B.V. 100.00 100.00 Dominant 100.00 nconsolidation Included into scope of group Method 1: NN Investment Partners B.V. 100.00 100.00 Dominant 100.00 nconsolidation NN Investment Partners B.V. 100.00 100.00 Dominant 100.00 n Sectoral rules IFB Management Holdings Sdn Included included included included Bhd 100.00 100.00 Dominant 100.00 n consolidation NN Finance s.r.o 100.00 100.00 Dominant 100.00 n consolidation NN Finance s.r.o 100.00 100.00 100.00 Dominant 100.00 n consolidation NN Finance s.r.o 100.00 100.00 100.00 Dominant 100.00 n consolidation Included into scope of group Method 1: supervisio Full NN Finance s.r.o 100.00 | 0 | 54.00 | 400.00 | 54.00 | . | 400.00 | • | |
| NN Investment Partners into scope of group Method 1: International Holdings B.V. 100.00 100.00 Dominant 100.00 n consolidation International Holdings B.V. 100.00 100.00 Dominant 100.00 n consolidation NN Investment Partners 100.00 100.00 100.00 Dominant 100.00 n consolidation NN Investment Partners B.V. 100.00 100.00 100.00 Dominant 100.00 n Sectoral rules IFB Management Holdings Sdn Into.00 100.00 100.00 Dominant 100.00 n consolidation Bhd 100.00 100.00 100.00 Dominant 100.00 n consolidation NN Finance s.r.o 100.00 100.00 100.00 Dominant 100.00 n consolidation NN Finance s.r.o 100.00 100.00 100.00 Dominant 100.00 n consolidation NN Finance s.r.o 100.00 100.00 100.00 Dominant 100.00 n consolidation NN Fina | <u>N.V.</u> | 51.00 | 100.00 | 51.00 | Dominant | 100.00 | | consolidation |
| NN Investment Partners NN Investment Partners International Holdings B.V. 100.00 100.00 100.00 100.00 Dominant 100.00 n consolidation Included into scope of group Method 1: Supervisio NN Investment Partners B.V. 100.00 100.00 100.00 Dominant 100.00 n Sectoral rules of group Method 1: Supervisio Full Bhd 100.00 100.00 100.00 Dominant 100.00 n consolidation into scope of group Method 1: Supervisio Full NN Finance s.r.o 100.00 100.00 100.00 100.00 Dominant 100.00 n consolidation into scope of group Method 1: Supervisio Full NN Finance s.r.o | | | | | | | | |
| NN Investment Partners supervisio Full International Holdings B.V. 100.00 100.00 100.00 Dominant 100.00 nc consolidation International Holdings B.V. 100.00 100.00 100.00 Dominant 100.00 nc consolidation Included into scope of group supervisio Method 1: NN Investment Partners B.V. 100.00 100.00 100.00 Dominant 100.00 nc supervisio IFB Management Holdings Sdn Included into scope of group Method 1: Bhd 100.00 100.00 100.00 Dominant 100.00 nc consolidation NN Finance s.r.o 100.00 100.00 100.00 Dominant 100.00 nc consolidation NN Finance s.r.o 100.00 100.00 100.00 Dominant 100.00 nc consolidation NN Finance s.r.o 100.00 100.00 100.00 Dominant 100.00 nc consolidation Included into scope of group Method 1: supervisio Full NN Finance s.r.o 100.00 100.00< | | | | | | | | Method 1 |
| International Holdings B.V. 100.00 100.00 100.00 Dominant 100.00 n consolidation Included into scope of group supervisio Method 1: NN Investment Partners B.V. 100.00 100.00 100.00 Dominant 100.00 n IFB Management Holdings Sdn Included into scope of group Method 1: Bhd 100.00 100.00 100.00 Dominant 100.00 n NN Finance s.r.o 100.00 100.00 100.00 100.00 Dominant 100.00 n NN Finance s.r.o 100.00 100.00 100.00 Dominant 100.00 n consolidation NN Finance s.r.o 100.00 100.00 100.00 Dominant 100.00 n consolidation Included into scope into scope of group Method 1: supervisio Full NN Finance s.r.o 100.00 100.00 100.00 Dominant 100.00 n consolidation | NN Investment Partners | | | | | | supervisio | |
| NN Investment Partners B.V. 100.00 100.00 100.00 Dominant 100.00 notestanding NN Investment Partners B.V. 100.00 100.00 Dominant 100.00 notestanding IFB Management Holdings Sdn Intoloco Included Intoloco for group Method 1: Bhd 100.00 100.00 100.00 Dominant 100.00 notestanding NN Finance s.r.o 100.00 100.00 100.00 Dominant 100.00 notestanding NN Finance s.r.o 100.00 100.00 100.00 Dominant 100.00 notestanding NN Finance s.r.o 100.00 100.00 100.00 Dominant 100.00 notestanding NN Finance s.r.o 100.00 100.00 100.00 Dominant 100.00 notestanding NN Finance s.r.o 100.00 100.00 100.00 Dominant 100.00 notestanding Included into scope into scope of group Method 1: supervisio Full Included into scope of group Method 1: supervisio F | | 100.00 | 100.00 | 100.00 | Dominant | 100.00 | • | consolidation |
| NN Investment Partners B.V. 100.00 100.00 100.00 Dominant 100.00 n Sectoral rules IFB Management Holdings Sdn Included into scope of group Method 1: Bhd 100.00 100.00 100.00 Dominant 100.00 n Bhd 100.00 100.00 100.00 Dominant 100.00 n consolidation NN Finance s.r.o 100.00 100.00 100.00 100.00 Dominant 100.00 n consolidation NN Finance s.r.o 100.00 100.00 100.00 Dominant 100.00 n consolidation NN Finance s.r.o 100.00 100.00 100.00 Dominant 100.00 n consolidation NN Finance s.r.o 100.00 100.00 100.00 Dominant 100.00 n consolidation Included into scope into scope of group Method 1: Supervisio Included into scope of group Method 1: Included into scope of group Method 1: supervisio <td< td=""><td></td><td></td><td></td><td></td><td></td><td></td><td>Included</td><td></td></td<> | | | | | | | Included | |
| NN Investment Partners B.V.100.00100.00100.00Dominant100.00nSectoral rulesIncluded into scopeinto scopeinto scopeinto scopefgroupMethod 1:IFB Management Holdings Sdn Bhd100.00100.00100.00Dominant100.00nconsolidationIND Instruction Bhd100.00100.00100.00Dominant100.00nconsolidationINN Finance s.r.o100.00100.00100.00Dominant100.00nconsolidationNN Finance s.r.o100.00100.00100.00Dominant100.00nconsolidationINN Finance s.r.o100.00100.00100.00Dominant100.00nconsolidationIncluded into scopeinto scopeinto scopeinto scopeinto scopefgroupMethod 1:SupervisioIncluded into scopeinto scopeinto scopeinto scopefgroupMethod 1:SupervisioIncluded into scopeinto scopeinto scopeinto scopeinto scopeinto scopeIncluded into scopeinto scopeinto scopeinto scope< | | | | | | | into scope | |
| NN Investment Partners B.V. 100.00 100.00 100.00 Dominant 100.00 n Sectoral rules Included into scope of group Method 1: IFB Management Holdings Sdn 100.00 100.00 Dominant 100.00 n Consolidation Bhd 100.00 100.00 100.00 Dominant 100.00 n consolidation NN Finance s.r.o 100.00 100.00 100.00 Dominant 100.00 n consolidation NN Finance s.r.o 100.00 100.00 100.00 Dominant 100.00 n consolidation NN Finance s.r.o 100.00 100.00 100.00 Dominant 100.00 n consolidation into scope of group Method 1: supervisio Full NN Finance s.r.o 100.00 100.00 Dominant 100.00 n consolidation into scope of group Method 1: supervisio Full into scope of group Method 1: supervisio Full | | | | | | | | |
| IFB Management Holdings Sdn Bhd 100.00 100.00 100.00 100.00 Dominant 100.00 n consolidation Included into scope of group Method 1: supervisio Full NN Finance s.r.o 100.00 100.00 100.00 Dominant 100.00 n consolidation Included into scope of group Method 1: supervisio Full Supervisio Full Full Full Full Full Full Full Ful | | | | | | | | Method 1: |
| IFB Management Holdings Sdn Method 12 Bhd 100.00 100.00 100.00 Dominant 100.00 n IFB Management Holdings Sdn 100.00 100.00 Dominant 100.00 n consolidation Bhd 100.00 100.00 100.00 Dominant 100.00 n consolidation NN Finance s.r.o 100.00 100.00 100.00 Dominant 100.00 n consolidation NN Finance s.r.o 100.00 100.00 100.00 Dominant 100.00 n consolidation NN Finance s.r.o 100.00 100.00 100.00 Dominant 100.00 n consolidation Supervisio Supervisio Supervisio Full supervisio Full <td>NN Investment Partners B.V.</td> <td>100.00</td> <td>100.00</td> <td>100.00</td> <td>Dominant</td> <td>100.00</td> <td></td> <td>Sectoral rules</td> | NN Investment Partners B.V. | 100.00 | 100.00 | 100.00 | Dominant | 100.00 | | Sectoral rules |
| IFB Management Holdings Sdn Method 1: Bhd 100.00 100.00 100.00 Dominant 100.00 n Included into scope into scope of group Method 1: NN Finance s.r.o 100.00 100.00 100.00 Dominant 100.00 n NN Finance s.r.o 100.00 100.00 100.00 Dominant 100.00 n consolidation NN Finance s.r.o 100.00 100.00 100.00 Dominant 100.00 n consolidation Included into scope into scope into scope into scope into scope of group Method 1: Supervisio Included into scope of group Method 1: supervisio Full | | | | | | | | |
| IFB Management Holdings Sdn supervisio Full Bhd 100.00 100.00 100.00 Dominant 100.00 n consolidation Bhd 100.00 100.00 100.00 Dominant 100.00 n consolidation Included into scope of group Method 1: supervisio Full NN Finance s.r.o 100.00 100.00 100.00 Dominant 100.00 n consolidation NN Finance s.r.o 100.00 100.00 100.00 Dominant 100.00 n consolidation of group 100.00 100.00 100.00 Dominant 100.00 n consolidation supervisio frul into scope of group Method 1: supervisio supervisio frul into scope of group Method 1: supervisio supervisio Full into scope of group Method 1: supervisio Full | | | | | | | • | Mathad 1. |
| Bhd 100.00 100.00 100.00 Dominant 100.00 n consolidation Included into scope of group Method 1: Supervisio Full NN Finance s.r.o 100.00 100.00 100.00 Dominant 100.00 n consolidation Included into scope of group Method 1: supervisio 100.00 100.00 Dominant 100.00 n consolidation Included into scope of group Method 1: of group Method 1: supervisio Full into scope of group Method 1: Full Full full full full Supervisio Full full full Full full full <td>IFB Management Holdings Sdr</td> <td></td> <td></td> <td></td> <td></td> <td></td> <td></td> <td></td> | IFB Management Holdings Sdr | | | | | | | |
| Included into scope of group Method 1: supervisio Full NN Finance s.r.o 100.00 100.00 100.00 Dominant 100.00 n consolidation Included into scope of group Method 1: supervisio Full | | 100.00 | 100.00 | 100.00 | Dominant | 100.00 | | |
| NN Finance s.r.o 100.00 100.00 100.00 Dominant 100.00 n consolidation Included into scope into scope into scope into scope full Included into scope into scope into scope full Included into scope into scope full Included into scope full full< | | 100.00 | 100.00 | 100.00 | Dominant | 100.00 | | consonación |
| NN Finance s.r.o 100.00 100.00 100.00 Dominant 100.00 n consolidation Included into scope of group Method 1: of group Method 1: of group Method 1: supervisio n consolidation into scope of group Method 1: supervisio Full | | | | | | | | |
| NN Finance s.r.o 100.00 100.00 100.00 Dominant 100.00 n consolidation Included into scope of group Method 1: supervisio Full | | | | | | | • | Method 1: |
| Included into scope of group Method 1: supervisio Full | | | | | | | supervisio | Full |
| into scope of group Method 1: supervisio Full | NN Finance s.r.o | 100.00 | 100.00 | 100.00 | Dominant | 100.00 | | consolidation |
| of group Method 1: supervisio Full | | | | | | | | |
| supervisio Full | | | | | | | • | |
| · | | | | | | | | |
| INIV Lease SKL 100.00 100.00 100.00 Dominant 100.00 n consolidation | | 100.00 | 100.00 | 100.00 | Deminent | 100.00 | • | |
| | ININ LEASE SKL | 100.00 | 100.00 | 100.00 | Dominant | 100.00 | n | consolidation |

System of governance

Risk

profile

Valuation for Solvency purposes Capital management

| Conglomerado de Valores, S.A. de C.V. | 100.00 | 100.00 | 100.00 | | Dominant | 100.00 | Included into scope of group supervisio n | | Method 1: Full consolidation |
|--|-----------|---------------------------|----------|----------------|-------------|--------------------------------|---|----------------------------|------------------------------------|
| Legal Name of the undertaking | | | | | Criter | ia of influence | Inclusion in t Group | he scope of supervision | Group solvency calculation |
| | | % used for the establish- | | | | Proportional share used for | | Date of | Method used and under |
| | % capital | ment of consolidated | % voting | | Level of | group solvency | | decision if | method 1, treatment of the |
| | share | accounts | rights | Other criteria | influence | calculation | Yes/No | applied | undertaking |
| C0040 | C0180 | C0190 | C0200 | C0210 | C0220 | C0230 | co240 Included | C0250 | C0260 |
| | | | | | | | into scope | | |
| | | | | | | | of group | | Method 1: |
| Covasa Servicios México, S.A. | 100.00 | 100.00 | 100.00 | | Dominant | 100.00 | supervisio | | Full consolidation |
| de C.V. | 100.00 | 100.00 | 100.00 | | Dominant | 100.00 | n Included | | consolidation |
| | | | | | | | into scope | | |
| | | | | | | | of group | | Method 1: |
| Nationale Nederlanden Services, A.I.E. | 100.00 | 100.00 | 100.00 | | Dominant | 100.00 | supervisio n | | Full consolidation |
| | 100.00 | 100.00 | 100.00 | | Dominant | 100.00 | Included | | consolidation |
| | | | | | | | into scope | | |
| | | | | | | | of group | | Method 1: |
| Exploitatiemaatschappij Wijkertunnel C.V. | 50.00 | 50.00 | 50.00 | | Significant | 50.00 | supervisio n | | Full consolidation |
| wijkertanner e.v. | 50.00 | 50.00 | 50.00 | | Significant | 50.00 | Included | | consolidation |
| | | | | | | | into scope | | |
| Nationala Nadarlandan | | | | | | | of group | | Method 1: |
| Nationale-Nederlanden Oxygen, S.L.U | 100.00 | 100.00 | 100.00 | | Dominant | 100.00 | supervisio n | | Full consolidation |
| | | | | | | | Included | | |
| | | | | | | | into scope | | |
| Human Capital Scan Holding | | | | | | | of group supervisio | | Method 1: Full |
| B.V. | 93.60 | 100.00 | 93.60 | | Dominant | 100.00 | n | | consolidation |
| | | | | | | | Included | | |
| | | | | | | | into scope | | Mathed 1. |
| Volmachtkantoor Nederland | | | | | | | of group supervisio | | Method 1: Full |
| B.V. | 100.00 | 100.00 | 100.00 | | Dominant | 100.00 | n | | consolidation |
| | | | | | | | Included | | |
| | | | | | | | into scope of group | | Method 1: |
| | | | | | | | supervisio | | Full |
| NN Asigurari SA | 100.00 | 100.00 | 100.00 | | Dominant | 100.00 | n | | consolidation |
| | | | | | | | Included | | |
| | | | | | | | into scope of group | | Method 1: |
| Bemiddelingskantoor | | | | | | | supervisio | | Full |
| Nederland B.V. | 100.00 | 100.00 | 100.00 | | Dominant | 100.00 | n | | consolidation |
| | | | | | | | Included into scope | | |
| | | | | | | | of group | | Method 1: |
| | | | | | | | supervisio | | Full |
| HCS Services B.V. | 100.00 | 100.00 | 100.00 | | Dominant | 100.00 | <u>n</u> | | consolidation |
| | | | | | | | Included into scope | | |
| | | | | | | | of group | | Method 1: |
| | | | | | | | supervisio | | Full |
| NN Facility Management, s.r.o. | 100.00 | 100.00 | 100.00 | | Dominant | 100.00 | n | | consolidation |

Risk

profile

System of

governance

Capital management

Business and performance

| Qare Nederland Holdings B.V. 100.00 100.00 100.00 Dominant 100.00 n consol Heinenoord Invest B.V. 70.00 70.00 70.00 70.00 Dominant 100.00 n consol Heinenoord Invest B.V. 70.00 70.00 70.00 Dominant 100.00 n consol Human Capital Insurance B.V. 100.00 100.00 100.00 Dominant 100.00 n consol Human Capital Insurance B.V. 100.00 100.00 100.00 Dominant 100.00 n consol Human Capital Insurance B.V. 100.00 100.00 Dominant 100.00 n consol Human Capital Insurance B.V. 100.00 100.00 Dominant 100.00 n consol Egal Name of the undertaking Sueed for share used for the estabilish- share used for share used fo | thod 1: Full idation thod 1: | | | | | | | | | | | | | |
|--|---------------------------------------|---------|-----|------------|---------|----------|-------|----|-------------|------|--------|--------|--------|---------------------------------|
| Qare Nederland Holdings B.V. 100.00 100.00 100.00 Dominant 100.00 ncluded Heinenoord Invest B.V. 70.00 70.00 70.00 Dominant 100.00 ncluded Heinenoord Invest B.V. 70.00 70.00 70.00 Dominant 100.00 ncluded Human Capital Insurance B.V. 100.00 100.00 100.00 Dominant 100.00 ncluded Human Capital Insurance B.V. 100.00 100.00 100.00 Dominant 100.00 ncludied Human Capital Insurance B.V. 100.00 100.00 100.00 Dominant 100.00 ncludian in the scope Meti Legal Name of the undertaking Suser for the establish- mem of mem at accustal Significant 18.58 18.58 18.58 Significant 18.58 ncludian in the scope Meti Suser for the establish- mem of mem at accustal Significant 18.58 18.58 Significant 18.58 N Metidian if the scope Metidian if the scope Metidian if the scope Metidian if the scope <td< td=""><td>Full idation</td><td></td><td></td><td></td><td>Ided</td><td>Inclue</td><td></td><td></td><td></td><td></td><td></td><td></td><td></td><td></td></td<> | Full idation | | | | Ided | Inclue | | | | | | | | |
| Qare Nederland Holdings B.V. 100.00 100.00 100.00 Dominant 100.00 ncluded Heinenoord Invest B.V. 70.00 70.00 70.00 70.00 Dominant 100.00 ncluded Heinenoord Invest B.V. 70.00 70.00 70.00 Dominant 100.00 ncluded Human Capital Insurance B.V. 100.00 100.00 Dominant 100.00 ncluded into scope Met Human Capital Insurance B.V. 100.00 100.00 Dominant 100.00 ncluded into scope Met Human Capital Insurance B.V. 100.00 100.00 Dominant 100.00 ncluded into scope Met Human Capital Insurance B.V. 100.00 100.00 Dominant 100.00 ncluded into scope Met Heine extability same of the undertaking same used for share used for share used for share used for | Full idation | | | | • | | | | | | | | | |
| Care Nederland Holdings B.V. 100.00 100.00 100.00 Dominant 100.00 n consol Heinenoord Invest B.V. 70.00 70.00 70.00 Dominant 100.00 n consol Heinenoord Invest B.V. 70.00 70.00 70.00 Dominant 100.00 n consol Human Capital Insurance B.V. 100.00 100.00 Dominant 100.00 n consol Human Capital Insurance B.V. 100.00 100.00 Dominant 100.00 n consol Kused for the extability- memory 18.58 18.58 18.58 Significant 18.58 n n n n Laga Name of the undertaking % used for the extability- memory % used for the extability- memory % used for | idation | Met | | | • | - | | | | | | | | |
| Heinenoord Invest B.V. 70.00 70.00 70.00 Dominant 100.00 ncluded Heinenoord Invest B.V. 70.00 70.00 70.00 Dominant 100.00 nccosol Human Capital Insurance B.V. 100.00 100.00 100.00 Dominant 100.00 nccosol Human Capital Insurance B.V. 100.00 100.00 100.00 Dominant 100.00 ncluded Included into scope of group Action of group | | | | | visio | superv | | | | | | | | |
| Heinenoord Invest B.V. 70.00 70.00 70.00 Dominant 100.00 m consol Heinenoord Invest B.V. 70.00 70.00 70.00 Dominant 100.00 m consol Human Capital Insurance B.V. 100.00 100.00 100.00 Dominant 100.00 m consol Human Capital Insurance B.V. 100.00 100.00 100.00 Dominant 100.00 m consol CBRE Dutch Office Fund FGR 18.58 18.58 18.58 Significant 18.58 m m m Legal Name of the undertaking ** consol ** consol Meet meet of influence cotsol co | thod 1: | consoli | С | | | | 00.00 | 10 | Dominant | | 100.00 | 100.00 | 100.00 | Qare Nederland Holdings B.V. |
| Heinenoord Invest B.V. 70.00 70.00 70.00 70.00 Dominant 100.00 n consol Heinenoord Invest B.V. 70.00 70.00 70.00 Dominant 100.00 n consol into scope of group Met Human Capital Insurance B.V. 100.00 100.00 100.00 Dominant 100.00 n consol CBRE Dutch Office Fund FGR 18.58 18.58 Significant 18.58 n n n n n n network consol | thod 1: | | | | | | | | | | | | | |
| Heinenoord Invest B.V. 70.00 70.00 70.00 70.00 Dominant 100.00 n consol Human Capital Insurance B.V. 100.00 100.00 100.00 Dominant 100.00 n consol Human Capital Insurance B.V. 100.00 100.00 Dominant 100.00 n consol Human Capital Insurance B.V. 100.00 100.00 Dominant 100.00 n consol CBRE Dutch Office Fund FGR 18.58 18.58 18.58 Significant 18.58 n n n tegal Name of the undertaking ************************************ | thod 1: | | | | • | | | | | | | | | |
| Heinenoord Invest B.V. 70.00 70.00 70.00 Dominant 100.00 n consol Human Capital Insurance B.V. 100.00 100.00 100.00 Dominant 100.00 n consol Human Capital Insurance B.V. 100.00 100.00 100.00 Dominant 100.00 n consol CBRE Dutch Office Fund FGR 18.58 18.58 18.58 Significant 18.58 n <td< td=""><td></td><td>Met</td><td></td><td></td><td>•</td><td>-</td><td></td><td></td><td></td><td></td><td></td><td></td><td></td><td></td></td<> | | Met | | | • | - | | | | | | | | |
| Human Capital Insurance B.V. 100.00 100.00 100.00 Dotto Description Human Capital Insurance B.V. 100.00 100.00 100.00 Dominant 100.00 n consol GRE Dutch Office Fund FGR 18.58 18.58 18.58 Significant 18.58 n | Full | | | | | superv | ~ ~ ~ | 10 | | | 70.00 | 70.00 | 70.00 | |
| Human Capital Insurance B.V. 100.00 100.00 100.00 Dominant 100.00 n consoli Human Capital Insurance B.V. 100.00 100.00 100.00 Dominant 100.00 n consoli CBRE Dutch Office Fund FGR 18.58 18.58 18.58 Significant 18.58 n n n Legal Name of the undertaking | idation | consoli | C | | | la alco | 00.00 | 10 | Dominant | | /0.00 | /0.00 | /0.00 | Heinenoord Invest B.V. |
| Human Capital Insurance B.V. 100.00 100.00 100.00 00000 nonunant 100.00 ncluded Human Capital Insurance B.V. 100.00 100.00 100.00 100.00 ncluded into scope Met GRE Dutch Office Fund FGR 18.58 18.58 18.58 Significant 18.58 n n n n Legal Name of the undertaking | | | | | | | | | | | | | | |
| Human Capital Insurance B.V. 100.00 100.00 100.00 Dominant 100.00 n constraints Human Capital Insurance B.V. 100.00 100.00 100.00 Dominant 100.00 n constraints Included into scope Met Instruction of the undertaking Instruction of the establishing Instruction of the establishing Inclusion in the scope of group supervisio Group supervis | thad 1. | Mot | | | • | | | | | | | | | |
| Human Capital Insurance B.V. 100.00 100.00 100.00 Dominant 100.00 n consol CBRE Dutch Office Fund FGR 18.58 18.58 18.58 18.58 Significant 18.58 n n n n consol Group Added and and and and and and and and and an | Full | wiet | | | • | - | | | | | | | | |
| CBRE Dutch Office Fund FGR 18.58 18.58 18.58 18.58 Significant 18.58 n <td></td> <td>consoli</td> <td>~</td> <td></td> <td></td> <td>superv</td> <td></td> <td>10</td> <td>Dominant</td> <td></td> <td>100.00</td> <td>100.00</td> <td>100.00</td> <td>Human Capital Insurance B.V</td> | | consoli | ~ | | | superv | | 10 | Dominant | | 100.00 | 100.00 | 100.00 | Human Capital Insurance B.V |
| CBRE Dutch Office Fund FGR 18.58 18.58 18.58 18.58 Significant 18.58 n n Legal Name of the undertaking | Juation | CONSOIN | u | | | Inclui | 00.00 | 10 | Dominani | | 100.00 | 100.00 | 100.00 | Human Capital Insurance B.v. |
| CBRE Dutch Office Fund FGR 18.58 18.58 18.58 18.58 Significant 18.58 n n n Legal Name of the undertaking | thod 1: | Mot | | | | | | | | | | | | |
| CBRE Dutch Office Fund FGR 18.58 18.58 18.58 Significant 18.58 n frequision in the scope of a coup supervision Legal Name of the undertaking | djusted | | | | • | | | | | | | | | |
| CBRE Dutch Office Fund FGR 18.58 18.58 18.58 Significant 18.58 n n n n Legal Name of the undertaking % used for the establish- ment of % used for the establish- ment of ? <td?< td=""> ? <td?< td=""><td>equity</td><td></td><td></td><td></td><td>•</td><td>-</td><td></td><td></td><td></td><td></td><td></td><td></td><td></td><td></td></td?<></td?<> | equity | | | | • | - | | | | | | | | |
| Legal Name of the undertaking Legal Name of the undertaking Kused for the establish- ment of % capital consolidated % voting Level of solvency CO180 C0190 C0190 C0200 C0180 C0190 C0200 C0210 C0220 C0220 C0230 C0240 C0250 Included into scope Met of group Ac supervisio CBRE Retail Property Fund Lerica L.P. 49.90 49.90 49.90 49.90 Significant 49.90 n n n Included into scope Met of group Ac supervisio CBRE Dutch Retail Fund FGR 20.30 20.30 20.30 20.30 Significant 20.30 n n n | nethod | | | | | Superv | 18 58 | 1 | Significant | | 18 58 | 18 58 | 18 58 | CBRE Dutch Office Fund FGR |
| Legal Name of the undertaking Criteria of influence Group supervision ca Image: State influence Image: State influence< | solvency | | f / | e scope of | | Inclusio | 10.50 | - | Jighinean | | 10.50 | 10.50 | 10.50 | |
| share used for ment of % capital consolidated share accounts ment of % capital consolidated nights other criteria group coldecion if solvenop Date of decision if ment of solvenop Date of decision if ment of solvenop Date of decision if ment of solvenop decision if ment of solvenop decision if ment of solvenop Date of decision if ment of solvenop decision if ment of solvenop decision if me | lculation | cal | | pervision | Group s | G | | | Crite | | | | | Legal Name of the undertaking |
| ment of % capital share ment of consolidated share % voting accounts ment of % voting rights Veter (riteria influence calculation group (calculation decision if art. 214 is treatment applied met und C0040 C0180 C0190 C0200 C0210 C0220 C0230 C030 C030 C030 C0300 C0300 C0300 C0300 | hod used nd under | | £ | Data of | | | | - | | | | | | |
| % capital shareconsolidated accounts% voting rightsLevel of influencesolvency calculationart. 214 is reatment appliedund undc0040C0180C0190C0200C0210C0220C0230C0240C0250C0240C0180C0190C0200C0210C0220C0230C0240C0250MetIncludedMetOBRE Retail Property Fund49.9049.9049.90Significant49.90nnIberica L.P.49.9049.9049.90Significant49.90nnnCBRE Dutch Retail Fund FGR20.3020.3020.30Significant20.30nnnParcom Investment Fund II B.V.100.00100.00100.00Significant100.00nnn | nethod 1, | | | | | | | | | | | | | |
| C0040 C0180 C0190 C0200 C0210 C0230 C0240 C0250 CBRE Retail Property Fund | | | | | | | - | | | | | | • | |
| Included into scopeIncluded into scopeCBRE Retail Property Fund30Iberica L.P.49.9049.9049.90Significant49.90Included10Included10CBRE Dutch Retail Fund FGR20.3020.3020.3020.3020.30Significant20.30Included100.00IncludedInclude | dertaking C0260 | unde | | | | | | | | | - | | | C0040 |
| CBRE Retail Property Fund into scope Met Iberica L.P. 49.90 49.90 49.90 Significant 49.90 n n Iberica L.P. 49.90 49.90 49.90 Significant 49.90 n n CBRE Dutch Retail Fund FGR 20.30 20.30 20.30 Significant 20.30 n n CBRE Dutch Retail Fund FGR 20.30 20.30 20.30 Significant 20.30 n n Parcom Investment Fund II B.V. 100.00 100.00 100.00 Significant 100.00 n n | 0200 | | - | 0250 | | | 0230 | | 0220 | 0210 | 0200 | 0150 | 0180 | 0040 |
| CBRE Retail Property Fund of group Addition Iberica L.P. 49.90 49.90 49.90 Significant 49.90 n n Iberica L.P. 49.90 49.90 49.90 Significant 49.90 n n CBRE Dutch Retail Fund FGR 20.30 20.30 20.30 Significant 20.30 n n CBRE Dutch Retail Fund FGR 20.30 20.30 20.30 Significant 20.30 n n Parcom Investment Fund II B.V. 100.00 100.00 100.00 Significant 100.00 n n | thod 1: | Met | | | | | | | | | | | | |
| CBRE Retail Property Fund supervisio Iberica L.P. 49.90 49.90 49.90 Significant 49.90 n n n Included into scope Met of group Addition supervisio CBRE Dutch Retail Fund FGR 20.30 20.30 20.30 Significant 20.30 n n CBRE Dutch Retail Fund FGR 20.30 20.30 20.30 Significant 20.30 n n Parcom Investment Fund II B.V. 100.00 100.00 100.00 Significant 100.00 n n | djusted | | | | • | | | | | | | | | |
| Iberica L.P. 49.90 49.90 49.90 Significant 49.90 n n n Included Included Into scope Methods of group Addee supervisio CBRE Dutch Retail Fund FGR 20.30 20.30 20.30 Significant 20.30 n n Parcom Investment Fund II B.V. 100.00 100.00 100.00 Significant 100.00 n n | equity | | | | • | - | | | | | | | | CBRE Retail Property Fund |
| CBRE Dutch Retail Fund FGR 20.30 20.30 20.30 Significant 20.30 n n CBRE Dutch Retail Fund FGR 20.30 20.30 20.30 Significant 20.30 n n n Parcom Investment Fund II B.V. 100.00 100.00 100.00 Significant 100.00 n n n | nethod | | | | | | 49.90 | 4 | Significant | | 49.90 | 49.90 | 49.90 | |
| CBRE Dutch Retail Fund FGR 20.30 20.30 20.30 Significant 20.30 n n n CBRE Dutch Retail Fund FGR 20.30 20.30 20.30 Significant 20.30 n | | | | | ided | Inclu | | | | | | | | |
| CBRE Dutch Retail Fund FGR 20.30 20.30 20.30 Significant 20.30 n n CBRE Dutch Retail Fund FGR 20.30 20.30 20.30 Significant 20.30 n n n Included into scope Metors of group Additional scope Metors Parcom Investment Fund II B.V. 100.00 100.00 Significant 100.00 n n | thod 1: | Met | | | cope | into sco | | | | | | | | |
| CBRE Dutch Retail Fund FGR 20.30 20.30 20.30 Significant 20.30 n n Included into scope Metors of group Active of group | djusted | Ad | | | oup | of gro | | | | | | | | |
| Parcom Investment Fund II B.V. 100.00 100.00 100.00 Significant 100.00 n n | equity | | | | visio | superv | | | | | | | | |
| into scope Met of group Ac supervisio Parcom Investment Fund II B.V. 100.00 100.00 100.00 Significant 100.00 n n | nethod | m | | | n | | 20.30 | 2 | Significant | | 20.30 | 20.30 | 20.30 | CBRE Dutch Retail Fund FGR |
| Parcom Investment Fund II B.V. 100.00 100.00 100.00 Significant 100.00 n n | | | | | Ided | Inclue | | | | | | | | |
| Supervisio Parcom Investment Fund II B.V. 100.00 100.00 Significant 100.00 n n | thod 1: | Met | | | cope | into sco | | | | | | | | |
| Parcom Investment Fund II B.V. 100.00 100.00 Significant 100.00 n n | djusted | Ad | | | oup | of gro | | | | | | | | |
| | equity | | | | visio | superv | | | | | | | | |
| Included | nethod | m | | | | | 00.00 | 10 | Significant | | 100.00 | 100.00 | 100.00 | Parcom Investment Fund II B.V. |
| | | | | | | | | | | | | | | |
| | thod 1: | | | | • | | | | | | | | | |
| - · · | djusted | | | | | | | | | | | | | |
| supervisio | equity | | | | | superv | | | c· · · · · | | 40.45 | 40.45 | 40.45 | |
| | nethod | m | | | | la alco | 10.15 | 1 | Significant | | 10.15 | 10.15 | 10.15 | CBRE UK Property Fund PAIF |
| Included | thed 1 | Mat | | | | | | | | | | | | |
| | thod 1: | | | | • | | | | | | | | | |
| CBRE Dutch Residential fund of group Ac | djusted equity | | | | • | - | | | | | | | | CBRE Dutch Pesidential fund |
| · | nethod | | | | | superv | 7 00 | | Significant | | 7 00 | 7 00 | 7 00 | |
| Included | lethou | | - | | | Inclui | 7.99 | | Jighincan | | 1.55 | 7.55 | 1.55 | |
| | thod 1: | Met | | | | | | | | | | | | |
| | djusted | | | | • | | | | | | | | | |
| supervisio | equity | | | | | | | | | | | | | |
| | | | | | | | 00.00 | 10 | Significant | | 100.00 | 100.00 | 100.00 | Parcom Investment Fund III B.V. |
| Included | nethod | | | | | Includ | | _0 | 0 | | | | | |
| | nethod | | | | | | | | | | | | | |
| | thod 1: | Met | | | • | | | | | | | | | |
| CBRE Property Fund Central supervisio | thod 1: | | | | guo | of gro | | | | | | | | |
| and Eastern Europe F.G.R. 50.00 50.00 50.00 Significant 50.00 n n | | Ad | | | | | | | | | | | | CBRE Property Fund Central |

System of governance

Risk profile

Valuation for Solvency purposes

Capital

management

| | | | | | | | Included | | |
|--|----------------|-------------------|----------|-------------------------|--------------------|--------------------------------|--------------------------------------|------------------|----------------------------|
| | | | | | | | into scope | | Method 1: |
| | | | | | | | of group | | Adjusted |
| CBRE European Industrial Fund | | | | | | | supervisio | | equity |
| <u>C.V.</u> | 27.16 | 27.16 | 27.16 | | Significant | 27.16 | n | | method |
| | | | | | | | Included | | |
| | | | | | | | into scope | | Method 1: |
| | | | | | | | of group | | Adjusted |
| | | | | | | | supervisio | | equity |
| Allee center Kft | 50.00 | 50.00 | 50.00 | | Significant | 50.00 | n | | method |
| | | | | | | | Included | | |
| | | | | | | | into scope | | Method 1: |
| | | | | | | | of group | | Adjusted |
| | | | | | | | supervisio | | equity |
| Fiumaranuova s.r.l. | 50.00 | 50.00 | 50.00 | | Significant | 50.00 | n | | method |
| | | | | | | | Included | | |
| | | | | | | | into scope | | Method 1: |
| | | | | | | | of group | | Adjusted |
| | | | | | | | supervisio | | equity |
| Parcom Buy Out Fund IV B.V. | 99.50 | 99.50 | 99.50 | | Significant | 99.50 | n | | method |
| | | | | | | | Included | | |
| | | | | | | | into scope | | Method 1: |
| | | | | | | | of group | | Adjusted |
| Boccaccio - Closed-end Real | | | | | | | supervisio | | equity |
| Estate Mutual Investment Fund | 50.00 | 50.00 | 50.00 | | Significant | 50.00 | n | | method |
| | | | | | | | Included | | |
| | | | | | | | into scope | | Method 1: |
| | | | | | | | of group | | Adjusted |
| Dutch Student and Young | | | | | | | supervisio | | equity |
| Professional Housing Fund FGR | 49.32 | 49.32 | 49.32 | | Significant | 49.32 | n | | method |
| | | | | | | | Included | | |
| | | | | | | | into scope | | Method 1: |
| | | | | | | | of group | | Adjusted |
| The Fizz Student Housing Fund | | | | | | | supervisio | | equity |
| SCS | 49.50 | 49.50 | 49.50 | | Significant | 49.50 | n | | method |
| | | | | | | | Inclusion in th | • | Group solvency |
| Legal Name of the undertaking | | % used for | | | Criter | ia of influence | Group s | upervision | calculation Method used |
| | | the establish- | | | | Proportional share used for | | Date of | and under |
| | | ment of | | | | group | | decision if | method 1, |
| | % capital | consolidated | % voting | O II | Level of | solvency | No (81 - | | treatment of the |
| C0040 | share C0180 | accounts C0190 | CO200 | Other criteria C0210 | influence C0220 | calculation C0230 | Yes/No C0240 | applied C0250 | undertaking C0260 |
| | 0100 | const | 0200 | COLIO | COLLO | 0230 | Included | 0250 | 0200 |
| | | | | | | | into scope | | Method 1: |
| | | | | | | | of group | | Adjusted |
| | | | | | | | supervisio | | |
| CBRE Dutch Retail Fund II FGR | 10.00 | 10.00 | 10.00 | | Significant | 10.00 | | | equity method |
| | 10.00 | 10.00 | 10.00 | | Significant | 10.00 | n Included | | methou |
| | | | | | | | | | Motheral 1. |
| | | | | | | | into scope | | Method 1: |
| | | | | | | | of group | | Adjusted |
| Dahara Dadulifalanin arm FCD | 25.05 | 25.05 | 25.05 | | Circuiff and the | 25.05 | supervisio | | equity |
| Robeco Bedrijfsleningen FGR | 25.95 | 25.95 | 25.95 | | Significant | 25.95 | n Istaliad | | method |
| | | | | | | | Included | | Mother d 4 |
| | | | | | | | into scope | | Method 1: |
| Ashman Dutch Hasht Caus | | | | | | | of group | | Adjusted |
| Achmea Dutch Health Care | 00.05 | 22.05 | 22.65 | | Ci | 00.05 | supervisio | | equity |
| Property Fund | 22.65 | 22.65 | 22.65 | | Significant | 22.65 | <u>n</u> | | method |
| | | | | | | | Included | | |
| | | | | | | | | | NA-21 14 |
| | | | | | | | into scope | | Method 1: |
| | | | | | | | into scope of group | | Adjusted |
| Delta Mainlog Holding GmbH & | | | | | | | into scope of group supervisio | | Adjusted equity |
| Delta Mainlog Holding GmbH & Co. KG | 50.00 | 50.00 | 50.00 | | Significant | 50.00 | into scope of group | | Adjusted |

System of governance

Risk e profile Valuation for Solvency purposes Capital management

pe

| DEOS REI Germany Cross Docks 7 - Brühl GmbH & Co.KG | 50.00 | 50.00 | 50.00 | | Significant | 50.00 | into scope of group supervisio n | | Method 1: Adjusted equity method |
|--|-----------------------------|---|----------|-------------------------|--------------------|---|---|---------------------------------|---|
| <u>C0040</u> | % capital share C0180 | accounts | | Other criteria C0210 | influence C0220 | calculation C0230 | Yes/No C0240 Included | art. 214 is applied C0250 | undertaking C0260 |
| | % capital | % used for the establish- ment of consolidated | % voting | | | Proportional share used for group solvency | | Date of decision if | Method used and under method 1, treatment of the |
| Legal Name of the undertaking | | | | | Criter | ia of influence | Inclusion in t Group | he scope of supervision | Group solvency calculation |
| DEOS REI Germany Cross Docks 6 - Kassel GmbH & Co.KG | 50.00 | 50.00 | 50.00 | | Significant | 50.00 | of group supervisio n | | Adjusted equity method |
| Co.KG | 50.00 | 50.00 | 50.00 | | Significant | 50.00 | n Included into scope | | method Method 1: |
| DEOS REI Germany Cross Docks 5 - Holzgerlingen GmbH & | | | | | | | Included into scope of group supervisio | | Method 1: Adjusted equity |
| DEOS REI Germany Cross Docks 4 - Moers GmbH & Co.KG | 50.00 | 50.00 | 50.00 | | Significant | 50.00 | into scope of group supervisio n | | Method 1: Adjusted equity method |
| DEOS REI Germany Cross Docks 3 - Essen GmbH & Co.KG | 50.00 | 50.00 | 50.00 | | Significant | 50.00 | into scope of group supervisio n Included | | Method 1: Adjusted equity method |
| DEOS REI Germany Cross Docks 2 - Hamm-Uentrop GmbH & Co.KG | 50.00 | 50.00 | 50.00 | | Significant | 50.00 | Included into scope of group supervisio n Included | | Method 1: Adjusted equity method |
| DEOS REI Germany Cross Docks 1 - Würselen GmbH & Co.KG | 50.00 | 50.00 | 50.00 | | Significant | 50.00 | Included into scope of group supervisio n | | Method 1: Adjusted equity method |
| CBRE Dutch Residential Fund II FGR | 10.00 | 10.00 | 10.00 | | Significant | 10.00 | Included into scope of group supervisio n | | Method 1: Adjusted equity method |
| CBRE Logistics Property Fund Europe C.V. | 25.00 | 25.00 | 25.00 | | Significant | 25.00 | Included into scope of group supervisio n | | Method 1: Adjusted equity method |
| Le Havre LaFayette SNC | 50.00 | 50.00 | 50.00 | | Significant | 50.00 | Included into scope of group supervisio | | Method 1: Adjusted equity method |
| Siresa House S.L. | 48.50 | 48.50 | 48.50 | | Significant | 48.50 | Included into scope of group supervisio n | | Method 1: Adjusted equity method |

Risk profile

System of governance

Valuation for Solvency purposes Capital management

Business and performance

| | | | | | | Included | |
|--|--------|--------|--------|----------------------------|--------|--|---|
| | | | | | | into scope | Method 1: |
| | | | | | | of group | Adjusted |
| DEOS REI Germany Cross Docks | | | | | | supervisio | equity |
| 8 - Freiburg GmbH & Co.KG | 50.00 | 50.00 | 50.00 | Significant | 50.00 | n | method |
| | | | | | | Included | |
| | | | | | | into scope | Method 1: |
| | | | | | | of group | Adjusted |
| DEOS REI Germany Cross Docks | | | | | | supervisio | equity |
| 9 - Dortmund GmbH & Co.KG | 50.00 | 50.00 | 50.00 | Significant | 50.00 | n | method |
| | | | | | | Included | |
| | | | | | | into scope | Method 1: |
| | | | | | | of group | Adjusted |
| DEOS REI Germany Cross Docks | | | | | | supervisio | equity |
| 10 - Lörrach GmbH & Co.KG | 50.00 | 50.00 | 50.00 | Significant | 50.00 | n | method |
| | | | | | | Included | |
| | | | | | | into scope | Method 1: |
| | | | | | | of group | Adjusted |
| | | | | | | supervisio | equity |
| Parcom Investment Fund I B.V. | 100.00 | 100.00 | 100.00 | Significant | 100.00 | n | method |
| areon investment fund i b.v. | 100.00 | 100.00 | 100.00 | Significant | 100.00 | Included | methou |
| | | | | | | | Method 1: |
| | | | | | | into scope of group | |
| | | | | | | • • | Adjusted |
| | 24.22 | 24.22 | 24.22 | c: ::: . | 24.22 | supervisio | equity |
| Parcom Buy-Out Fund V C.V. | 21.23 | 21.23 | 21.23 | Significant | 21.23 | <u>n</u> | method |
| | | | | | | Included | |
| | | | | | | into scope | Method 1: |
| | | | | | | of group | Adjusted |
| N.V. Levensverzekering- | | | | | | supervisio | equity |
| Maatschappij "De Hoop" | 33.33 | 33.33 | 33.33 | Significant | 33.33 | n | method |
| | | | | | | Included | |
| | | | | | | into scope | Method 1: |
| | | | | | | of group | Adjusted |
| | | | | | | supervisio | equity |
| Parquest Capital B FPCI | 35.14 | 35.14 | 35.14 | Significant | 35.14 | n | method |
| | | | | | | Included | |
| | | | | | | into scope | Method 1: |
| | | | | | | of group | Adjusted |
| | | | | | | supervisio | equity |
| Wijkertunnel Beheer III B.V. | 50.00 | 50.00 | 50.00 | Significant | 50.00 | n | method |
| | | | | | | Included | |
| | | | | | | into scope | Method 1: |
| | | | | | | of group | Adjusted |
| | | | | | | supervisio | equity |
| de Vereende N.V. | 35.73 | 35.73 | 35.73 | Significant | 35.73 | n | method |
| | 55.75 | 55.75 | 33.75 | Significant | 55.75 | Included | methou |
| | | | | | | into scope | Method 1: |
| | | | | | | of group | Adjusted |
| Inmoalemania Gestión de | | | | | | • • | |
| | | | | | | supervisio | equity |
| | 20.00 | 20.00 | 20.00 | Cignificant | 20.00 | | method |
| Activos Inmobiliarios S.A. | 20.00 | 20.00 | 20.00 | Significant | 20.00 | n Included | |
| Activos inmobiliarios S.A. | 20.00 | 20.00 | 20.00 | Significant | 20.00 | Included | |
| ACTIVOS INMODILIARIOS S.A. | 20.00 | 20.00 | 20.00 | Significant | 20.00 | Included into scope | Method 1: |
| | 20.00 | 20.00 | 20.00 | Significant | 20.00 | Included into scope of group | Method 1: Adjusted |
| IVZ Immobilien GmbH & Co | | | | | | Included into scope of group supervisio | Method 1: Adjusted equity |
| | 20.00 | 20.00 | 20.00 | Significant Significant | 20.00 | Included into scope of group supervisio n | Method 1: Adjusted |
| IVZ Immobilien GmbH & Co | | | | | | Included into scope of group supervisio n Included | Method 1: Adjusted equity method |
| IVZ Immobilien GmbH & Co | | | | | | Included into scope of group supervisio n Included into scope | Method 1: Adjusted equity method Method 1: |
| IVZ Immobilien GmbH & Co | | | | | | Included into scope of group supervisio n Included into scope of group | Method 1: Adjusted equity method Method 1: Adjusted |
| IVZ Immobilien GmbH & Co | 50.00 | | | Significant | | Included into scope of group supervisio n Included into scope | Method 1: Adjusted equity method Method 1: |
| IVZ Immobilien GmbH & Co H3H KG | | | | | | Included into scope of group supervisio n Included into scope of group | Method 1: Adjusted equity method Method 1: Adjusted |
| IVZ Immobilien GmbH & Co H3H KG DEOS REI Germany Cross Docks | 50.00 | 50.00 | 50.00 | Significant | 50.00 | Included into scope of group supervisio n Included into scope of group supervisio | Method 1: Adjusted equity method Method 1: Adjusted equity |
| IVZ Immobilien GmbH & Co H3H KG DEOS REI Germany Cross Docks | 50.00 | 50.00 | 50.00 | Significant | 50.00 | Included into scope of group supervisio n Included into scope of group supervisio n | Method 1: Adjusted equity method Method 1: Adjusted equity |
| IVZ Immobilien GmbH & Co H3H KG DEOS REI Germany Cross Docks | 50.00 | 50.00 | 50.00 | Significant | 50.00 | Included into scope of group supervisio n Included into scope of group supervisio n Included | Method 1: Adjusted equity method Method 1: Adjusted equity method |
| IVZ Immobilien GmbH & Co H3H KG DEOS REI Germany Cross Docks | 50.00 | 50.00 | 50.00 | Significant | 50.00 | Included into scope of group supervisio n Included into scope of group supervisio n Included into scope | Method 1: Adjusted equity method Method 1: Adjusted equity method Method 1: Adjusted |
| IVZ Immobilien GmbH & Co H3H KG DEOS REI Germany Cross Docks GmbH | 50.00 | 50.00 | 50.00 | Significant | 50.00 | Included into scope of group supervisio n Included into scope of group supervisio n Included into scope of group | Method 1: Adjusted equity method Method 1: Adjusted equity method Method 1: |

System of governance

Risk profile

Valuation for Solvency purposes Capital management

| Appendix | continued |
|----------|-----------|
|----------|-----------|

| Legal Name of the undertaking | | % used for | | | | a of influence Proportional | Inclusion in t Group | supervision | Group solvency calculation Method used |
|---|----------------|---|-----------------|-------------------------|--------------------|-------------------------------------|-------------------------|------------------|--|
| | % capital | the establish- ment of consolidated | % voting | | Level of | share used for group solvency | | | and under method 1, treatment of the |
| C0040 | share C0180 | accounts C0190 | rights C0200 | Other criteria C0210 | influence C0220 | calculation C0230 | Yes/No C0240 | applied C0250 | undertaking C0260 |
| | | | | 00110 | 00110 | 00100 | Included | 00200 | |
| | | | | | | | into scope | | Method 1: |
| | | | | | | | of group | | Adjusted |
| | | | | | | | supervisio | | equity |
| Dasym Investments IV B.V. | 39.10 | 39.10 | 39.10 | | Significant | 39.10 | n | | method |
| | | | | | | | Included | | Mothed 1. |
| | | | | | | | into scope of group | | Method 1: Adjusted |
| | | | | | | | supervisio | | equity |
| Dasym Investments V B.V. | 40.94 | 40.94 | 40.94 | | Significant | 40.94 | n | | method |
| | | | | | 0.8 | | Included | | |
| | | | | | | | into scope | | Method 1: |
| | | | | | | | of group | | Adjusted |
| DPE Deutschland II B GmbH & | | | | | | | supervisio | | equity |
| Co. KG | 36.77 | 36.77 | 36.77 | | Significant | 36.77 | n | | method |
| | | | | | | | Included | | |
| | | | | | | | into scope | | Method 1: |
| | | | | | | | of group | | Adjusted |
| DPE Deutschland III B (Parallel) GmbH & Co | 16.87 | 16.87 | 16.87 | | Significant | 16.87 | supervisio | | equity method |
| | 10.07 | 10.07 | 10.07 | | Significant | 10.07 | n Included | | methou |
| | | | | | | | into scope | | Method 1: |
| | | | | | | | of group | | Adjusted |
| | | | | | | | supervisio | | equity |
| Parquest Capital II B FPCI | 26.49 | 26.49 | 26.49 | | Significant | 26.49 | n | | method |
| · · · | | | | | | | Included | | |
| | | | | | | | into scope | | Method 1: |
| | | | | | | | of group | | Adjusted |
| | | | | | | | supervisio | | equity |
| Vesteda Residential Fund FGR | 24.36 | 24.36 | 24.36 | | Significant | 24.36 | n | | method |
| | | | | | | | Included | | Mathed 1. |
| | | | | | | | into scope of group | | Method 1: Adjusted |
| | | | | | | | supervisio | | equity |
| Lazora S.I.I. S.A. | 22.12 | 22.12 | 22.12 | | Significant | 22.12 | n | | method |
| | | | | | | | Included | | |
| | | | | | | | into scope | | Method 1: |
| | | | | | | | of group | | Adjusted |
| | | | | | | | supervisio | | equity |
| VTech GP (EU) S.À R.L | 27.27 | 27.27 | 27.27 | | Significant | 27.27 | n | | method |
| | | | | | | | Included | | |
| | | | | | | | into scope | | Method 1: |
| | | | | | | | of group supervisio | | Adjusted equity |
| Visschers & Corten Beheer B.V. | 49.02 | 49.02 | 49.02 | | Significant | 49.02 | n | | method |
| | .5.02 | | | | 0.8 | | Included | | |
| | | | | | | | into scope | | Method 1: |
| | | | | | | | of group | | Adjusted |
| | | | | | | | supervisio | | equity |
| NL Boompjes Property 5 C.V. | 50.00 | 50.00 | 50.00 | | Significant | 50.00 | n | | method |
| | | | | | | | Included | | |
| | | | | | | | into scope | | Method 1: |
| Makiniat Vin Cinesta A | | | | | | | of group | | Adjusted |
| Makinist Vip Sigorta Aracılık | 50.00 | E0.00 | E0.00 | | Cignificant | 50.00 | supervisio | | equity |
| Hizmetleri A.Ş. | 50.00 | 50.00 | 50.00 | | Significant | 50.00 | n | | method |

System of governance

Risk

profile

Valuation for Solvency purposes Capital management

Business and performance

| | | | | | | | Included | | |
|---------------------------------|-----------|-------------------------|----------|----------------|-------------|-------------------|-------------------------|----------------------------|-------------------------------|
| | | | | | | | into scope | | Method 1: |
| | | | | | | | of group | | Adjusted |
| Sigorta Ofisi Plus Aracilik | | | | | | | supervisio | | equity |
| Hizmetleri A.S. | 50.00 | 50.00 | 50.00 | | Significant | 50.00 | n | | method |
| | | | | | | | Included | | |
| | | | | | | | into scope | | Method 1: |
| | | | | | | | of group | | Adjusted |
| Ünlem Sigorta Aracılık | | | | | | | supervisio | | equity |
| Hizmetleri A.Ş. | 50.00 | 50.00 | 50.00 | | Significant | 50.00 | n | | method |
| | | | | | | | Included | | |
| | | | | | | | into scope | | Method 1: |
| | | | | | | | of group | | Adjusted |
| | | 40.00 | | | o | | supervisio | | equity |
| Dasym Edam Holding B.V. | 12.20 | 12.20 | 12.20 | | Significant | 12.20 | n | | method |
| Legal Name of the undertaking | | | | | Crite | ria of influence | Inclusion in t Group | supervision | Group solvency calculation |
| | | % used for | | | | Proportional | | | Method used |
| | | the establish- | | | | share used for | | Date of | and under |
| | % capital | ment of consolidated | % voting | | Level of | group solvency | | decision if art. 214 is | method 1, treatment of the |
| | share | accounts | - | Other criteria | influence | calculation | Yes/No | applied | undertaking |
| <u>C0040</u> | C0180 | C0190 | C0200 | C0210 | C0220 | C0230 | C0240 | C0250 | C0260 |
| | | | | | | | Included | | |
| | | | | | | | into scope | | Method 1: |
| | | | | | | | of group | | Adjusted |
| | | | | | | | supervisio | | equity |
| Cyrte Fund I Investment CV | 21.81 | 21.81 | 21.81 | | Significant | 21.81 | n | | method |
| | | | | | | | Included | | |
| | | | | | | | into scope | | Method 1: |
| | | | | | | | of group | | Adjusted |
| | | | | | | | supervisio | | equity |
| Dasym EDAM Holding C.V. | 5.20 | 5.20 | 5.20 | | Significant | 5.20 | n | | method |
| | | | | | | | Included | | |
| | | | | | | | into scope | | Method 1: |
| | | | | | | | of group | | Adjusted |
| | | | | | o | | supervisio | | equity |
| NRP Nordic Logistic Fund AS | 42.08 | 42.08 | 42.08 | | Significant | 42.08 | <u>n</u> | | method |
| | | | | | | | Included | | |
| | | | | | | | into scope | | Method 1: |
| | | | | | | | of group | | Adjusted |
| Otherside Setturers D.V | 40.00 | 40.00 | 40.00 | | Cianificant | 40.00 | supervisio | | equity |
| Otherside Software B.V. | 49.90 | 49.90 | 49.90 | | Significant | 49.90 | n Included | | method |
| | | | | | | | | | Method 1: |
| | | | | | | | into scope of group | | Adjusted |
| Rivage Euro Debt Infrastructure | | | | | | | supervisio | | equity |
| 3 | 34.16 | 34.16 | 34.16 | | Significant | 34.16 | n | | method |
| 5 | 54.10 | 54.10 | 54.10 | | Jighineant | 54.10 | Included | | method |
| | | | | | | | into scope | | Method 1: |
| | | | | | | | of group | | Adjusted |
| | | | | | | | supervisio | | equity |
| Optiopay GmbH | 28.35 | 28.35 | 28.35 | | Significant | 28.35 | n | | method |
| <u> </u> | | | | | 0 | | Included | | |
| | | | | | | | into scope | | Method 1: |
| | | | | | | | of group | | Adjusted |
| Alma mundi Insurtech Fund | | | | | | | supervisio | | equity |
| FCRE | 21.12 | 21.12 | 21.12 | | Significant | 21.12 | n | | method |
| | | | | | | | Included | | |
| | | | | | | | into scope | | Method 1: |
| | | | | | | | of group | | Adjusted |
| | | | | | | | supervisio | | equity |
| Prime ventures V C.V. | 18.50 | 18.50 | 18.50 | | Significant | 18.50 | n | | method |
| | | | | | | | | | |

Capital management

Risk profile

System of

governance

Business and

performance

| Rivage Euro Debt InfrastructureAdjustedHigh return 236.0036.0036.00Significant36.00nmethod36.0036.0036.0036.00Significant36.00nmethodCorpus Commercial Real | | | | | | | | | |
|--|--|--|--|--|---|---|---|---------------------------------------|--|
| Cyrte latAm 13.43 13.43 13.43 Significant 13.43 n m method Cyrte latAm 13.43 13.43 13.43 Significant 13.43 n method Focus Orange Technology B.V. 10.74 10.74 10.74 Significant 10.74 method Focus Orange Technology B.V. 49.00 49.00 49.00 Significant 49.00 method Invers B.V. 49.00 49.00 49.00 Significant 49.00 method DAS Holding N.V. 20.86 30.86 Significant 49.00 n method Siresa House II S.L. 48.50 48.50 Significant 49.00 n method Siresa House II S.L. 48.50 48.50 48.50 Significant 49.00 n method Siresa House II S.L. 48.50 48.50 48.50 Significant 40.00 n method Siresa House II S.L. 48.50 48.50 Significant 40.00 < | | | | | | | Included | | |
| Cyrte latam 31.43 13.43 | | | | | | | into scope | | Method 1: |
| Cyrte latAm 13.43 13.43 13.43 Significant 13.43 method Focus Orange Technology B.V. 10.74 | | | | | | | • • | | , |
| Focus Orange Technology B.V. 10.74 10.74 10.74 Significant 10.74 Included supportion of group Adjusted supportion Focus Orange Technology B.V. 10.74< | | | | | | | supervisio | | |
| Focus Orange Technology B.V. 10.74 10.74 10.74 Significant 10.74 10.74 10.74 Significant 10.74 n method Focus Orange Technology B.V. 10.74 10.74 10.74 Significant 10.74 n method Invers B.V. 49.00 49.00 Significant 49.00 n method DAS Holding N.V. 30.86 30.86 Significant 30.86 n method DAS Holding N.V. 30.86 30.86 Significant 48.50 Method 1: Siresa House II S.L. 48.50 48.50 Significant 48.50 n method Siresa House II S.L. 48.50 48.50 Significant 48.50 n method Siresa House II S.L. 48.50 48.50 Significant 48.50 n method Siresa House II S.L. 48.50 48.50 Significant 48.50 n method Siresa House II S.L. 48.50 48.50 Significant 4 | Cyrte latAm | 13.43 | 13.43 | 13.43 | Significar | nt 13.43 | | | method |
| Focus Orange Technology B.V. 10.74 <th< td=""><td></td><td></td><td></td><td></td><td></td><td></td><td></td><td></td><td></td></th<> | | | | | | | | | |
| Eccus Orange Technology B.V. 10.74 <th< td=""><td></td><td></td><td></td><td></td><td></td><td></td><td>•</td><td></td><td></td></th<> | | | | | | | • | | |
| Eocus Orange Technology B.V. 10.74 <th< td=""><td></td><td></td><td></td><td></td><td></td><td></td><td></td><td></td><td></td></th<> | | | | | | | | | |
| Included Into scope Method 1: of group Adjusted supervisio equity DAS Holding N.V. DAS Holding N.V. 30.86 30.97 40.00 | | 10 74 | 10 74 | 10 74 | Cianifian | 10.74 | • | | • • |
| Invers B.V. 49.00 49.00 49.00 Significant 49.00 49.00 equity Invers B.V. 49.00 49.00 49.00 Significant 49.00 n method Invers B.V. 49.00 49.00 49.00 Significant 49.00 n method DAS Holding N.V. 30.86 30.86 Significant 30.86 n method Siresa House II S.L. 48.50 48.50 48.50 Significant 48.50 n method Siresa House II S.L. 48.50 48.50 48.50 Significant 48.50 n method Siresa House II S.L. 48.50 48.50 48.50 Significant 48.50 n method Siresa House II S.L. 48.50 48.50 Significant 48.50 n method Siresa House II S.L. 30.00 30.00 Significant 30.00 Significant 30.00 Significant 30.00 method 1: Significant 30.00 Significa | Focus Orange Technology B.v. | 10.74 | 10.74 | 10.74 | Significar | 10.74 | | | method |
| Invers B.V. 449.00 49.00 49.00 Significant 49.00 n Adjusted equity Invers B.V. 49.00 49.00 49.00 Significant 49.00 n method Invers B.V. 49.00 30.86 30.86 Significant 49.00 n method DAS Holding N.V. 30.86 30.86 30.86 Significant 30.86 n method Siresa House II S.L. 48.50 48.50 48.50 Significant 48.00 n method Siresa House II S.L. 48.50 48.50 48.50 Significant 48.00 n method The RoadsafetyLAB B.V. 30.00 30.00 Significant 48.00 n method Significant Significant 30.00 0 0 n method The RoadsafetyLAB B.V. 30.00 30.00 Significant 68.00 method Significant Significant Significant Significant Significant Significant Significant Significant Significant 30.00 n method | | | | | | | | | Mothod 1 |
| Invers B.V. 49.00 49.00 49.00 Significant 49.00 nethod DAS Holding N.V. 30.86 30.86 Significant 30.86 nethod DAS Holding N.V. 30.86 30.86 Significant 30.86 nethod Siresa House II S.L. 48.50 48.50 Significant 48.50 nethod Siresa House II S.L. 48.50 48.50 Significant 48.50 nethod Siresa House II S.L. 48.50 48.50 Significant 48.50 nethod Siresa House II S.L. 48.50 48.50 Significant 48.50 nethod Siresa House II S.L. 48.50 48.50 Significant 48.50 nethod Siresa House II S.L. 48.50 48.50 Significant 48.50 nethod Siresa House II S.L. 48.50 30.00 30.00 Significant 48.50 nethod Significant Significant 30.00 nethod Significant 30.00 nethod Significant | | | | | | | • | | |
| Invers B.V. 49.00 49.00 49.00 Significant 49.00 n method AS Holding N.V. 30.86 30.86 30.86 Significant 30.86 n Method 1: DAS Holding N.V. 30.86 30.86 30.86 Significant 30.86 n method Siresa House II S.L. 48.50 48.50 Significant 48.50 method method Siresa House II S.L. 48.50 48.50 Significant 48.50 method The RoadsafetyLAB B.V. 30.00 30.00 Significant 30.00 n method The RoadsafetyLAB B.V. 30.00 30.00 Significant 48.50 method method Significant 50.00 n method method method method The RoadsafetyLAB B.V. 30.00 30.00 Significant 60.00 n method Significant 50.00 n cotae cotae cotae cotae cotae cotae | | | | | | | | | , |
| DAS Holding N.V. 30.86 30.86 30.86 30.86 30.86 supervision equity Siresa House II S.L. 48.50 48.50 48.50 significant 48.50 n method Siresa House II S.L. 48.50 48.50 significant 48.50 n method Siresa House II S.L. 48.50 48.50 significant 48.50 n method Siresa House II S.L. 48.50 48.50 significant 48.50 n method Siresa House II S.L. 48.50 48.50 significant 30.00 n method The RoadsafetyLAB B.V. 30.00 30.00 30.00 Significant 30.00 n method in the scope of come suberoy add on we subscop | Invers B V | 49.00 | 49 00 | 49.00 | Significa | nt 49.00 | • | | |
| AS Holding N.V. 30.86 30.86 30.86 30.86 30.86 Significant 80.86 n Method 1 DAS Holding N.V. 30.86 30.86 30.86 30.86 Significant 80.80 n method Siresa House II S.L. 48.50 48.50 48.50 Significant 48.50 n method Siresa House II S.L. 48.50 48.50 48.50 Significant 30.00 n method Siresa House II S.L. 48.50 48.50 48.50 Significant 30.00 n method Siresa House II S.L. 48.50 30.00 30.00 Significant 30.00 n method Mame of the undertaking | | 45.00 | 45.00 | 45.00 | Jighinica | 10 45.00 | | | method |
| DAS Holding N.V. 30.86 30.86 30.86 Significant 30.86 n method Siresa House II S.L. 48.50 48.50 Significant 48.50 n method Siresa House II S.L. 48.50 48.50 Significant 48.50 n method Siresa House II S.L. 48.50 48.50 Significant 48.50 n method Siresa House II S.L. 48.50 48.50 Significant 48.50 n method Siresa House II S.L. 48.50 48.50 Significant 30.00 n method The RoadsafetyLAB B.V. 30.00 30.00 30.00 Significant 30.00 n n method Legal Name of the undertaking Significant 90.00 n n method n n method n | | | | | | | | | Method 1 |
| DAS Holding N.V. 30.86 30.80 | | | | | | | • | | |
| DAS Holding N.V. 30.86 30.86 30.86 Significant 30.86 n method Siresa House II S.L. 48.50 48.50 48.50 Significant 48.50 included Siresa House II S.L. 48.50 48.50 48.50 Significant 48.50 included Siresa House II S.L. 48.50 48.50 48.50 Significant 48.50 included The RoadsafetyLAB B.V. 30.00 30.00 30.00 Significant 48.50 included Significant Significant Significant 48.50 method included The RoadsafetyLAB B.V. 30.00 30.00 30.00 Significant 48.50 method Significant Significant </td <td></td> <td></td> <td></td> <td></td> <td></td> <td></td> <td></td> <td></td> <td>-</td> | | | | | | | | | - |
| Siresa House II S.L. 48.50 48.50 48.50 50 significant 1cluded Siresa House II S.L. 48.50 48.50 48.50 Significant 48.50 n method The RoadsafetyLAB B.V. 30.00 30.00 30.00 Significant 30.00 n method Legal Name of the undertaking 5 corpta 6 group Adjusted supervisio equity K used for 8 voting 1 corpta 6 group addustriation for any supervisio equity Significant 30.00 30.00 30.00 Significant 30.00 n method accuration for any supervision for any supervisio for any supervision for | DAS Holding N V | 30.86 | 30.86 | 30.86 | Significa | nt 30.86 | • | | |
| Siresa House II S.L. 48.50 48.50 48.50 48.50 Significant 48.50 n method Siresa House II S.L. 48.50 48.50 48.50 Significant 48.50 n method The RoadsafetyLAB B.V. 30.00 30.00 30.00 Significant 30.00 n method The RoadsafetyLAB B.V. 30.00 30.00 30.00 Significant 30.00 n method Significant Significant 30.00 n method method method Significant Signifi | | 50.00 | 30.00 | 50.00 | 516111001 | | | | method |
| Siresa House II S.L. 48.50 48.50 48.50 48.50 Significant 68.50 n method Siresa House II S.L. 48.50 48.50 48.50 Significant 68.50 n method Siresa House II S.L. 48.50 48.50 48.50 Significant 68.50 n method Siresa House II S.L. 48.50 48.50 Significant 69.50 n method Siresa House II S.L. 48.50 30.00 30.00 Significant 80.00 n method Siresa House II S.L. 50 Significant 70.00 N method 11.00.00 Significant 70.00 | | | | | | | | | Method 1: |
| Siresa House II S.L. 48.50 48.50 48.50 48.50 3ignificant 48.50 n method Included into scope 4000 1: of group 4000 30.00 30.00 30.00 30.00 in method 1: of group 4000 0: The RoadsafetyLAB B.V. 30.00 30.00 30.00 30.00 in method 1: of group supervision for method 1: of group supervision for method 1: of group supervision for method 2: Stopalal consolidated 8: voting tevel of solvency equity 4000 0: Stopalal consolidated 8: voting tevel of solvency equity 4000 0: Stopalal consolidated 8: voting tevel of solvency equity 4000 0: Stopalal consolidated 8: voting tevel of solvency equity 4000 0: Stopalal consolidated 8: voting tevel of solvency equity 4000 0: Stopalal consolidated 8: voting tevel of solvency equity 4000 0: Stopala consolidated 8: voting tevel of solvency equity 4000 0: Stopala consolidated 8: voting tevel of solvency equity 4000 0: Stopala consolidated 8: voting tevel of solvency equity 4000 0: Stopala consolidated 8: voting tevel of solvency equity 4000 0: Stopala consolidated 8: voting tevel of solvency equity 4000 0: Stopala consolidated 8: voting tevel of solvency equity 4000 0: Stopala consolidated 8: voting tevel of solvency equity 4000 0: Stopala consolidated 8: voting tevel of solvency equity 4000 0: Stopala consolidated 8: voting tevel of solvency equity 4000 0: Stopala consolidated 8: voting tevel of solvency equity 4000 0: Stopala consolidated 8: voting tevel of solvency equity 4000 0: Stopala consolidated 8: voting tevel of solvency equity 4000 0: Stopala consolidated 8: voting tevel of solvency equity 4000 0: Stopala consolidated 8: voting tevel of solvency equity 4000 0: Stopala consolidated 8: voting tevel tevel 1: Stopala consolidated 8: voting tevel tevel tevel 1: Stopala consolidated 8: voting tevel t | | | | | | | | | |
| Siresa House II S.L. 48.50 48.50 48.50 Significant 48.50 n method Included | | | | | | | | | - |
| Included Included The RoadsafetyLAB B.V. 30.00 30.00 30.00 Significant 30.00 nethod Legal Name of the undertaking Criteria of influence Group solvency Inclusion in the scope of Group solvency % used for Proportional Method 1:: Group solvency % capital consolidated % voting Level of group Adjusted % capital consolidated % voting Level of group Adjusted 0040 C0180 C0220 C0220 C0230 C0240 C0250 C040 C0180 C0190 C0200 C0210 C0220 C0230 C0240 C0250 C0250 <td>Siresa House II S.L.</td> <td>48.50</td> <td>48.50</td> <td>48.50</td> <td>Significa</td> <td>nt 48.50</td> <td>•</td> <td></td> <td></td> | Siresa House II S.L. | 48.50 | 48.50 | 48.50 | Significa | nt 48.50 | • | | |
| International problem Adjusted supervisio Adjusted supervisio <td></td> <td></td> <td></td> <td></td> <td></td> <td></td> <td></td> <td></td> <td></td> | | | | | | | | | |
| The RoadsafetyLAB B.V. 30.00 30.00 Significant 30.00 n rethod tegal Name of the undertaking | | | | | | | | | Method 1: |
| The RoadsafetyLAB B.V. 30.00 30.00 Significant 30.00 n rethod tegal Name of the undertaking | | | | | | | of group | | Adjusted |
| The RoadsafetyLAB B.V. 30.00 30.00 30.00 30.00 Significant 30.00 n method Legal Name of the undertaking ** used for Criteria of influence Group supervision Galculation ** used for * used for Proportional Wethod used Method used ** capital consolidated ** voting Level of Solvency actual to not the scope of eact of and under method ** capital consolidated ** voting Level of Solvency actual to not the scope of eact of the method 1: oto scope Method used 0040 00180 00190 00200 C0220 C0220 C0240 C0240 <td></td> <td></td> <td></td> <td></td> <td></td> <td></td> <td></td> <td></td> <td>-</td> | | | | | | | | | - |
| Legal Name of the undertaking Criteria of influence Strong supervision Calculation % used for the establish- ment of % used for ment of % used for ment of % used for ment of % used for solverong Bate of solverong Date of group Date of method used and under decision if method 1: C0040 C0180 C0190 C0200 C0210 C0200 C0230 C0230 C0240 C0250 | The RoadsafetyLAB B.V. | 30.00 | 30.00 | 30.00 | Significa | nt 30.00 | | | method |
| % used for the establish- ment of % capital consolidated % voting (x capital consolidated) Proportional share used for group Method used (x capital consolidated) C0040 C0180 C0190 C0200 C0210 C0230 C0240 C0250 C0220 C0040 C0180 C0190 C0200 C0210 C0230 C0220 C0230 C0220 C0230 C0240 C0250 C0220 C0040 C0180 C0190 C0200 C0210 C0230 C0220 C0230 C0240 C0250 C0250 C0040 C0180 C0190 C0200 C0210 C0230 C0240 C0250 C04101 | | | | | | | | • | |
| the establish % capital consolidated 0000% voting votingLevel of solver (acculation)Date of groupDate of meth of 1, act 21.41Munder meth of 1, act 21.41C0040C0280C0280C0280C0220< | Legal Name of the undertaking | | | | Cr | iteria of influence | Groups | supervision | calculation |
| % capital consolidated softer account% voting accountLevel of influenceSofter calculationYes/No tegalitationand tails tegalitationC0040C0180C0190C0200C0220C0220C0240C02 | 6 6 | | % used for | | | Proportional | | | Method used |
| shareaccountsrightsOther criteriainfluencecalculationYes/Noappliedundertakingc0040C0180C0190C0200C0220C0220C0230C0240C0240C0260C0260C0180C0190C0210C0220C0220C0230C0240C0240C0260C0260C0260LC0180C0190C0210C0220C0220C0230C0240C0240C0260C | с с С | | | | | • | | Date of | |
| 0040 0030 0030 00200 00210 00220 00230 00240 00250 00250 Included Included< | | | the establish- ment of | 0(| | share used for group | | decision if | and under method 1, |
| ION Residential Platform N.V.47.5047.5047.50Significant47.50nMethod 1: supervisioof group groupAdjusted supervisioION Residential Platform N.V.47.5047.5047.50Significant47.50nmethodRivage Euro Debt Infrastructure High return 236.0036.0036.00Significant36.00nmethodRivage Euro Debt Infrastructure High return 236.0036.0036.00Significant36.00nmethodOctopus Commercial Real Estate Debt Fund III LP49.7049.7049.70Significant49.70nmethodHayfin Amber GP S.A R.L.100.00100.00100.00Significant100.00nmethodHayfin Amber GP S.A R.L.100.00100.00100.00Significant100.00nmethodFinch Capital Europe Fund III40.01100.00100.00Significant100.00nmethodFinch Capital Europe Fund III40.01100.00100.00Significant | | % capital | the establish- ment of consolidated | | | share used for group of solvency | Yes/No | decision if art. 214 is | and under method 1, treatment of the |
| ION Residential Platform N.V.47.5047.5047.50Significant67.50Adjusted supervisioIncluded | | % capital share | the establish- ment of consolidated accounts | rights | Other criteria influen | share used for group of solvency ce calculation | | decision if art. 214 is applied | and under method 1, treatment of the undertaking |
| SupervisioequityION Residential Platform N.V.47.5047.5047.5047.50Significant47.50nmethodIncludedIncludedIncludedRivage Euro Debt InfrastructureIncludedIncludedIncludedHigh return 236.0036.0036.00Significant36.00nmethodOctopus Commercial RealEstate Debt Fund III LP49.7049.7049.70Significant49.70nmethodIncludedHayfin Amber GP S.A R.L.100.00100.00100.00Significant100.00nmethodFinch Capital Europe Fund IIIFinch Capital Europe Fund IIIFinch Capital Europe Fund III | | % capital share | the establish- ment of consolidated accounts | rights | Other criteria influen | share used for group of solvency ce calculation | C0240 | decision if art. 214 is applied | and under method 1, treatment of the undertaking |
| ION Residential Platform N.V.47.5047.5047.5047.50Significant47.50nmethodIncludedinto scopeMethod 1: of groupinto scopeMethod 1: of groupAdjustedRivage Euro Debt Infrastructure36.0036.0036.00Significant36.00nmethodHigh return 236.0036.0036.00Significant36.00nmethodOctopus Commercial Real | | % capital share | the establish- ment of consolidated accounts | rights | Other criteria influen | share used for group of solvency ce calculation | co240 Included | decision if art. 214 is applied | and under method 1, treatment of the undertaking C0260 |
| Rivage Euro Debt Infrastructure included High return 2 36.00 36.00 36.00 Significant 36.00 n Octopus Commercial Real Included into scope Method 1: Estate Debt Fund III LP 49.70 49.70 49.70 Significant 49.70 n method Hayfin Amber GP S.A R.L. 100.00 100.00 100.00 Significant 100.00 n method Finch Capital Europe Fund III Included Included into scope Method 1: of group Adjusted Supervisio equity Included Included into scope Method 1: of group Adjusted Supervisio equity Included In | | % capital share | the establish- ment of consolidated accounts | rights | Other criteria influen | share used for group of solvency ce calculation | C0240 Included into scope | decision if art. 214 is applied | and under method 1, treatment of the <u>undertaking</u> C0260 Method 1: |
| Rivage Euro Debt Infrastructure High return 2Method 1: of group 36.00Method 1: supervisioMethod 1: of group addjustedHigh return 236.0036.0036.00Significant36.00nmethodOctopus Commercial Real | | % capital share | the establish- ment of consolidated accounts | rights | Other criteria influen | share used for group of solvency ce calculation | C0240 Included into scope of group | decision if art. 214 is applied | and under method 1, treatment of the undertaking C0260 Method 1: Adjusted |
| Rivage Euro Debt Infrastructure High return 236.0036.0036.0036.00Significant36.00nAdjusted equity199 Perform High return 236.0036.0036.0036.00Significant36.00nmethod199 Perform Significant199.7036.0036.0036.00Significant36.00nmethod199 Perform Perform Perform Hayfin Amber GP S.A R.L.49.7049.7049.70Significant49.70nmethod190 Perform Perform Finch Capital Europe Fund III100.00100.00100.00Significant100.00nmethodmethod100 Perform Finch Capital Europe Fund III100 Perform Perform100.00100.00Significant100.00nmethodmethod100 Perform Perform Perform Perform Perform Perform Perform100.00100.00Significant100.00nmethodmethod100 Perform Perform Perform Perform Perform100.00100.00Significant100.00nmethodmethodmethod100 Perform Perform Perform100.00100.00100.00Significant100.00nmethod< | <u>c0040</u> | % capital share C0180 | the establish- ment of consolidated accounts C0190 | rights C0200 | Other criteria influen CO210 CO22 | share used for group of solvency ce calculation 20 C0230 | C0240 Included into scope of group supervisio | decision if art. 214 is applied | and under method 1, treatment of the <u>undertaking</u> C0260 Method 1: Adjusted equity |
| Rivage Euro Debt InfrastructuresupervisioequityHigh return 236.0036.0036.00Significant36.00nmethod100.0036.0036.0036.00Significant36.00nmethod100.00100.0049.7049.70Significant49.70nmethod100.00100.00100.00Significant100.00nmethod100.00100.00100.00Significant100.00nmethod100.00100.00100.00Significant100.00nmethod100.00100.00100.00Significant100.00nmethod100.00100.00100.00Significant100.00nmethod100.00100.00100.00Significant100.00nmethod100.00100.00100.00Significant100.00nmethod100.00100.00100.00Significant100.00nmethod100.00100.00100.00Significant100.00nmethod100.00100.00100.00Significant100.00nmethod100.00100.00100.00Significant100.00nmethod100.00100.00100.00Significant100.00nmethod100.00100.00100.00Significant100.00nmethod100.00100.00100.00Significant100.00n< | <u>c0040</u> | % capital share C0180 | the establish- ment of consolidated accounts C0190 | rights C0200 | Other criteria influen CO210 CO22 | share used for group of solvency ce calculation 20 C0230 | c0240 Included into scope of group supervisio n | decision if art. 214 is applied | and under method 1, treatment of the <u>undertaking</u> C0260 Method 1: Adjusted equity |
| High return 236.0036.0036.00Significant36.00nmethodHigh return 236.0036.0036.0036.00Significant36.00nmethodIncludedinto scopeMethod 1: of groupof groupAdjustedOctopus Commercial Real49.7049.7049.70Significant49.70nmethodEstate Debt Fund III LP49.7049.7049.70Significant49.70nmethodHayfin Amber GP S.A R.L.100.00100.00100.00Significant100.00nmethodFinch Capital Europe Fund IIIIncludedIncludedinto scopeMethod 1: of groupAdjustedFinch Capital Europe Fund IIIIncluded | <u>c0040</u> | % capital share C0180 | the establish- ment of consolidated accounts C0190 | rights C0200 | Other criteria influen CO210 CO22 | share used for group of solvency ce calculation 20 C0230 | C0240 Included into scope of group supervisio n Included into scope | decision if art. 214 is applied | and under method 1, treatment of the undertaking C0260 Method 1: Adjusted equity method Method 1: |
| IncludedOctopus Commercial Realinto scopeMethod 1: of groupEstate Debt Fund III LP49.7049.7049.70Significant49.70nmethodEstate Debt Fund III LP49.7049.7049.70Significant49.70nmethodHayfin Amber GP S.A R.L.100.00100.00100.00Significant100.00nmethodFinch Capital Europe Fund IIIIncludedIncludedinto scopeMethod 1: of groupAdjustedFinch Capital Europe Fund IIIIncludedI | C0040 | % capital share C0180 | the establish- ment of consolidated accounts C0190 | rights C0200 | Other criteria influen CO210 CO22 | share used for group of solvency ce calculation 20 C0230 | C0240 Included into scope of group supervisio n Included into scope of group | decision if art. 214 is applied | and under method 1, treatment of the undertaking CO260 Method 1: Adjusted equity method Method 1: Adjusted |
| Into scopeMethod 1: of groupOctopus Commercial Real | C0040 ION Residential Platform N.V. Rivage Euro Debt Infrastructure | % capital share C0180 47.50 | the establish- ment of consolidated accounts C0190 47.50 | rights C0200 47.50 | Other criteria influen CO210 CO2 Significan | share used for group of solvency ce calculation 20 C0230 nt 47.50 | C0240 Included into scope of group supervisio n Included into scope of group | decision if art. 214 is applied | and under method 1, treatment of the undertaking C0260 Method 1: Adjusted equity method Method 1: Adjusted equity |
| Octopus Commercial Realof groupAdjustedEstate Debt Fund III LP49.7049.7049.70Significant49.70nmethodEstate Debt Fund III LP49.7049.7049.70Significant49.70nmethodHayfin Amber GP S.A R.L.100.00100.00100.00Significant100.00nmethodHayfin Amber GP S.A R.L.100.00100.00100.00Significant100.00nmethodFinch Capital Europe Fund IIIEEEfor groupAdjustedFinch Capital Europe Fund IIIEEEfor groupAdjustedEEEEfor groupAdjustedFinch Capital Europe Fund IIIEEEgroupgroupEEEEgroupgroupEEEEEgroupEfor groupEEEEgroupEfor groupEEEEFor groupEfor groupEEEEfor groupEfor groupEEEEEfor groupEEEEEEfor groupEEEEEEfor groupEEEEEEfor groupEEEEEEfor groupEEEEEEfor groupE< | C0040 ION Residential Platform N.V. Rivage Euro Debt Infrastructure | % capital share C0180 47.50 | the establish- ment of consolidated accounts C0190 47.50 | rights C0200 47.50 | Other criteria influen CO210 CO2 Significan | share used for group of solvency ce calculation 20 C0230 nt 47.50 | co240 Included into scope of group supervisio n Included into scope of group supervisio n | decision if art. 214 is applied | and under method 1, treatment of the undertaking CO260 Method 1: Adjusted equity method Method 1: Adjusted equity |
| Octopus Commercial Real supervisio equity Estate Debt Fund III LP 49.70 49.70 49.70 Significant 49.70 n method Estate Debt Fund III LP 49.70 49.70 49.70 Significant 49.70 n method Hayfin Amber GP S.A R.L. 100.00 100.00 100.00 Significant 100.00 n method Hayfin Amber GP S.A R.L. 100.00 100.00 100.00 Significant 100.00 n method Finch Capital Europe Fund III Enclosed Enclosed supervisio equity | C0040 ION Residential Platform N.V. Rivage Euro Debt Infrastructure | % capital share C0180 47.50 | the establish- ment of consolidated accounts C0190 47.50 | rights C0200 47.50 | Other criteria influen CO210 CO2 Significan | share used for group of solvency ce calculation 20 C0230 nt 47.50 | C0240 Included into scope of group supervisio n Included into scope of group supervisio n Included | decision if art. 214 is applied | and under method 1, treatment of the undertaking C0260 Method 1: Adjusted equity method Method 1: Adjusted equity method |
| Estate Debt Fund III LP 49.70 49.70 49.70 Significant 49.70 n method Included into scope Method 1: of group Adjusted Hayfin Amber GP S.A R.L. 100.00 100.00 100.00 Significant 100.00 n method Finch Capital Europe Fund III Image: Supervisio Image: Supervisio Image: Supervisio Image: Supervisio Finch Capital Europe Fund III Image: Supervisio Image: Supervisio Image: Supervisio Image: Supervisio | C0040 ION Residential Platform N.V. Rivage Euro Debt Infrastructure | % capital share C0180 47.50 | the establish- ment of consolidated accounts C0190 47.50 | rights C0200 47.50 | Other criteria influen CO210 CO2 Significan | share used for group of solvency ce calculation 20 C0230 nt 47.50 | co240 Included into scope of group supervisio n Included into scope of group supervisio n Included into scope | decision if art. 214 is applied | and under method 1, treatment of the undertaking C0260 Method 1: Adjusted equity method Method 1: Adjusted equity method |
| Hayfin Amber GP S.A R.L. 100.00 100.00 100.00 Significant 100.00 nmethod Included into scope Method 1: of group Adjusted Supervisio equity Included into scope Method 1: Included of group Adjusted Finch Capital Europe Fund III supervisio equity | C0040 ION Residential Platform N.V. Rivage Euro Debt Infrastructure High return 2 | % capital share C0180 47.50 | the establish- ment of consolidated accounts C0190 47.50 | rights C0200 47.50 | Other criteria influen CO210 CO2 Significan | share used for group of solvency ce calculation 20 C0230 nt 47.50 | co240 Included into scope of group supervisio n Included into scope of group supervisio n Included into scope of group | decision if art. 214 is applied | and under method 1, treatment of the undertaking C0260 Method 1: Adjusted equity method Method 1: Adjusted equity method |
| Hayfin Amber GP S.A R.L. 100.00 100.00 100.00 Significant 100.00 n Method 1: Supervisio equity Included into scope Method 1: Significant 100.00 n method 1: Significant supervisio supervisio Finch Capital Europe Fund III supervisio equity <td>C0040 ION Residential Platform N.V. Rivage Euro Debt Infrastructure High return 2 Octopus Commercial Real</td> <td>% capital share C0180 47.50 36.00</td> <td>the establish- ment of consolidated accounts C0190 47.50 36.00</td> <td>rights C0200 47.50 36.00</td> <td>Other criteria influen CO210 CO2 Significan Significan</td> <td>share used for group of solvency ce calculation 20 C0230 nt 47.50 nt 36.00</td> <td>C0240 Included into scope of group supervisio n Included into scope of group supervisio n Included into scope of group supervisio</td> <td>decision if art. 214 is applied</td> <td>and under method 1, treatment of the undertaking C0260 Method 1: Adjusted equity method Method 1: Adjusted equity method</td> | C0040 ION Residential Platform N.V. Rivage Euro Debt Infrastructure High return 2 Octopus Commercial Real | % capital share C0180 47.50 36.00 | the establish- ment of consolidated accounts C0190 47.50 36.00 | rights C0200 47.50 36.00 | Other criteria influen CO210 CO2 Significan Significan | share used for group of solvency ce calculation 20 C0230 nt 47.50 nt 36.00 | C0240 Included into scope of group supervisio n Included into scope of group supervisio n Included into scope of group supervisio | decision if art. 214 is applied | and under method 1, treatment of the undertaking C0260 Method 1: Adjusted equity method Method 1: Adjusted equity method |
| Hayfin Amber GP S.A R.L. 100.00 100.00 100.00 Significant 100.00 n method Hayfin Amber GP S.A R.L. 100.00 100.00 100.00 Significant 100.00 n method Finch Capital Europe Fund III Image: Constraint of the supervision of the | C0040 ION Residential Platform N.V. Rivage Euro Debt Infrastructure High return 2 Octopus Commercial Real | % capital share C0180 47.50 36.00 | the establish- ment of consolidated accounts C0190 47.50 36.00 | rights C0200 47.50 36.00 | Other criteria influen CO210 CO2 Significan Significan | share used for group of solvency ce calculation 20 C0230 nt 47.50 nt 36.00 | co240 Included into scope of group supervisio n Included into scope of group supervisio n Included into scope of group supervisio n | decision if art. 214 is applied | and under method 1, treatment of the undertaking C0260 Method 1: Adjusted equity method Method 1: Adjusted equity method |
| Hayfin Amber GP S.A R.L. 100.00 100.00 100.00 Significant 100.00 n method Included In | C0040 ION Residential Platform N.V. Rivage Euro Debt Infrastructure High return 2 Octopus Commercial Real | % capital share C0180 47.50 36.00 | the establish- ment of consolidated accounts C0190 47.50 36.00 | rights C0200 47.50 36.00 | Other criteria influen CO210 CO2 Significan Significan | share used for group of solvency ce calculation 20 C0230 nt 47.50 nt 36.00 | co240 Included into scope of group supervisio n Included into scope of group supervisio n Included into scope of group supervisio n Supervisio | decision if art. 214 is applied | and under method 1, treatment of the undertaking C0260 Method 1: Adjusted equity method 1: Adjusted equity method Method 1: Adjusted equity method |
| Hayfin Amber GP S.A R.L. 100.00 100.00 100.00 Significant 100.00 n method Included In | C0040 ION Residential Platform N.V. Rivage Euro Debt Infrastructure High return 2 Octopus Commercial Real | % capital share C0180 47.50 36.00 | the establish- ment of consolidated accounts C0190 47.50 36.00 | rights C0200 47.50 36.00 | Other criteria influen CO210 CO2 Significan Significan | share used for group of solvency ce calculation 20 C0230 nt 47.50 nt 36.00 | co240 Included into scope of group supervisio n Included into scope of group supervisio n Included into scope of group supervisio n Included into scope | decision if art. 214 is applied | and under method 1, treatment of the undertaking C0260 Method 1: Adjusted equity method Method 1: Adjusted equity method Method 1: Adjusted equity method |
| Included into scope Method 1: of group Adjusted Finch Capital Europe Fund III supervisio equity | C0040 ION Residential Platform N.V. Rivage Euro Debt Infrastructure High return 2 Octopus Commercial Real | % capital share C0180 47.50 36.00 | the establish- ment of consolidated accounts C0190 47.50 36.00 | rights C0200 47.50 36.00 | Other criteria influen CO210 CO2 Significan Significan | share used for group of solvency ce calculation 20 C0230 nt 47.50 nt 36.00 | co240 Included into scope of group supervisio n Included into scope of group supervisio n Included into scope of group supervisio n Included into scope of group | decision if art. 214 is applied | and under method 1, treatment of the undertaking C0260 Method 1: Adjusted equity method Method 1: Adjusted equity method Method 1: Adjusted equity method |
| into scope Method 1: of group Adjusted Finch Capital Europe Fund III supervisio equity | COO40 ION Residential Platform N.V. Rivage Euro Debt Infrastructure High return 2 Octopus Commercial Real Estate Debt Fund III LP | % capital share C0180 47.50 36.00 49.70 | the establish- ment of consolidated accounts C0190 47.50 36.00 | rights C0200 47.50 36.00 49.70 | Other criteria influen C0210 C021 Significat Significat Significat Significat | share used for group of solvency <u>ce calculation</u> 20 C0230 nt 47.50 nt 36.00 nt 49.70 | C0240 Included into scope of group supervisio Included into scope of group supervisio n Included into scope of group supervisio n Included into scope of group supervisio | decision if art. 214 is applied | and under method 1, treatment of the undertaking C0260 Method 1: Adjusted equity method Method 1: Adjusted equity method Method 1: Adjusted equity method |
| Finch Capital Europe Fund IIIof groupAdjustedsupervisioequity | COO40 ION Residential Platform N.V. Rivage Euro Debt Infrastructure High return 2 Octopus Commercial Real Estate Debt Fund III LP | % capital share C0180 47.50 36.00 49.70 | the establish- ment of consolidated accounts C0190 47.50 36.00 | rights C0200 47.50 36.00 49.70 | Other criteria influen C0210 C021 Significat Significat Significat Significat | share used for group of solvency <u>ce calculation</u> 20 C0230 nt 47.50 nt 36.00 nt 49.70 | co240 Included into scope of group supervisio n Included into scope of group supervisio n Included into scope of group supervisio n Included into scope of group supervisio n | decision if art. 214 is applied | and under method 1, treatment of the undertaking C0260 Method 1: Adjusted equity method Method 1: Adjusted equity method Method 1: Adjusted equity method |
| Finch Capital Europe Fund III supervisio equity | COO40 ION Residential Platform N.V. Rivage Euro Debt Infrastructure High return 2 Octopus Commercial Real Estate Debt Fund III LP | % capital share C0180 47.50 36.00 49.70 | the establish- ment of consolidated accounts C0190 47.50 36.00 | rights C0200 47.50 36.00 49.70 | Other criteria influen C0210 C021 Significat Significat Significat Significat | share used for group of solvency <u>ce calculation</u> 20 C0230 nt 47.50 nt 36.00 nt 49.70 | co240 Included into scope of group supervisio n Included into scope of group supervisio n Included into scope of group supervisio n Included into scope of group supervisio n Included into scope of group supervisio | decision if art. 214 is applied | and under method 1, treatment of the undertaking C0260 Method 1: Adjusted equity method Method 1: Adjusted equity method Method 1: Adjusted equity method Method 1: Adjusted equity method |
| | COO40 ION Residential Platform N.V. Rivage Euro Debt Infrastructure High return 2 Octopus Commercial Real Estate Debt Fund III LP | % capital share C0180 47.50 36.00 49.70 | the establish- ment of consolidated accounts C0190 47.50 36.00 | rights C0200 47.50 36.00 49.70 | Other criteria influen C0210 C021 Significat Significat Significat Significat | share used for group of solvency <u>ce calculation</u> 20 C0230 nt 47.50 nt 36.00 nt 49.70 | co240 Included into scope of group supervisio n Included into scope of group supervisio n Included into scope of group supervisio n Included into scope of group supervisio n Included into scope of group supervisio | decision if art. 214 is applied | and under method 1, treatment of the undertaking C0260 Method 1: Adjusted equity method Method 1: Adjusted equity method Method 1: Adjusted equity method Method 1: Adjusted equity method |
| | COO40 ION Residential Platform N.V. Rivage Euro Debt Infrastructure High return 2 Octopus Commercial Real Estate Debt Fund III LP Hayfin Amber GP S.A R.L. | % capital share C0180 47.50 36.00 49.70 | the establish- ment of consolidated accounts C0190 47.50 36.00 | rights C0200 47.50 36.00 49.70 | Other criteria influen C0210 C021 Significat Significat Significat Significat | share used for group of solvency <u>ce calculation</u> 20 C0230 nt 47.50 nt 36.00 nt 49.70 | co240 Included into scope of group supervisio n Included into scope of group supervisio n Included into scope of group supervisio n Included into scope of group supervisio n Included into scope of group supervisio | decision if art. 214 is applied | and under method 1, treatment of the undertaking C0260 Method 1: Adjusted equity method Method 1: Adjusted equity method Method 1: Adjusted equity method Method 1: Adjusted equity method |
| | COO40 ION Residential Platform N.V. Rivage Euro Debt Infrastructure High return 2 Octopus Commercial Real Estate Debt Fund III LP Hayfin Amber GP S.A R.L. Finch Capital Europe Fund III | % capital share C0180 47.50 36.00 49.70 100.00 | the establishment of consolidated accounts C0190 47.50 36.00 49.70 | rights C0200 47.50 36.00 49.70 100.00 | Other criteria influen C0210 C021 Significat Significat Significat Significat Significat Significat | share used for group of solvency ce calculation 20 C0230 ht 47.50 ht 36.00 ht 36.00 ht 49.70 ht 100.00 | co240 Included into scope of group supervisio n Included into scope of group supervisio n Included into scope of group supervisio n Included into scope of group supervisio n Included into scope of group supervisio | decision if art. 214 is applied | and under method 1, treatment of the undertaking C0260 Method 1: Adjusted equity method Method 1: Adjusted equity method Method 1: Adjusted equity method Method 1: Adjusted equity method |

System of governance

Valuation for profile Solvency purposes

Risk

Capital

management

| | | | | | Included | |
|-------|-------------------------|---|---|---|---|--|
| | | | | | into scope | Method 1: |
| | | | | | of group | Adjusted |
| | | | | | supervisio | equity |
| 15.00 | 15.00 | 15.00 | Significant | 15.00 | n | method |
| | | | | | Included | |
| | | | | | into scope | Method 1: |
| | | | | | of group | Adjusted |
| | | | | | supervisio | equity |
| 45.11 | 45.11 | 45.11 | Significant | 45.11 | n | method |
| | | | | | Included | |
| | | | | | into scope | Method 1: |
| | | | | | of group | Adjusted |
| | | | | | supervisio | equity |
| 34.43 | 34.43 | 34.43 | Significant | 34.43 | n | method |
| | | | | | Included | |
| | | | | | into scope | Method 1: |
| | | | | | of group | Adjusted |
| | | | | | supervisio | equity |
| 76.92 | 76.92 | 76.92 | Significant | 76.92 | n | method |
| | | | | | Included | |
| | | | | | into scope | Method 1: |
| | | | | | of group | Adjusted |
| | | | | | supervisio | equity |
| 40.00 | 40.00 | 40.00 | Significant | 40.00 | n | method |
| | 45.11 34.43 76.92 | 45.11 45.11 34.43 34.43 76.92 76.92 | 45.11 45.11 45.11 34.43 34.43 34.43 76.92 76.92 76.92 | 45.11 45.11 45.11 Significant 34.43 34.43 34.43 Significant 76.92 76.92 76.92 Significant | 45.11 45.11 45.11 Significant 45.11 34.43 34.43 34.43 Significant 34.43 76.92 76.92 76.92 Significant 76.92 | into scope of group supervisio 15.00 15.00 15.00 Significant 15.00 n Included into scope of group supervisio 45.11 45.11 45.11 Significant 45.11 n Included into scope of group supervisio 34.43 34.43 34.43 Significant 34.43 n Included into scope of group supervisio 76.92 76.92 76.92 Significant 76.92 n |

Prepared by

NN Group Corporate Relations

Design Radley Yeldar | ry.com

Contact us

NN Group N.V. Schenkkade 65 2595 AS The Hague The Netherlands P.O. Box 90504, 2509 LM The Hague The Netherlands www.nn-group.com

Commercial register no. 52387534

For further information on NN Group, please visit our corporate website or contact us via <u>external.communications@nn-group.com</u>

For further information on NN Group's sustainability strategy, policies and performance, please visit <u>www.nn-</u><u>group.com/sustainability.htm</u> or contact us via <u>sustainability@nn-group.com</u>

Disclaimer

NN Group's Consolidated annual accounts are prepared in accordance with International Financial Reporting Standards as adopted by the European Union (IFRS-EU) and with Part 9 of Book 2 on the Dutch Civil Code. In preparing the financial information in this document, the same accounting principles are applied as in the 2021 NN Group Consolidated annual accounts, except as indicated in chapter D 'Valuation for Solvency Purposes' of the 2021 Solvency and Financial Condition Report.

All figures in this document are unaudited. Small differences are possible in the tables due to rounding.

Certain of the statements in this 2021 SFCR are not historical facts, including, without limitation, certain statements made of future expectations and other forward-looking statements that are based on management's current views and assumptions and involve known and unknown risks and uncertainties that could cause actual results, performance or events to differ materially from those expressed or implied in such statements. Actual results, performance or events may differ materially from those in such statements due to, without limitation: (1) changes in general economic conditions, in particular economic conditions in NN Group's core markets, (2) the effects of the Covid-19 pandemic and related response measures, including lockdowns and travel restrictions, on economic conditions in countries in which NN Group operates, on NN Group's business and operations and on NN Group's employees, customers and counterparties, (3) changes in performance of financial markets, including developing markets, (4) consequences of a potential (partial) break-up of the euro or European Union countries leaving the European Union, (5) changes in the availability of, and costs associated with, sources of liquidity as well as conditions in the credit markets generally, (6) the frequency and severity of insured loss events, (7) changes affecting mortality and morbidity levels and trends, (8) changes affecting persistency levels, (9) changes affecting interest rate levels, (10) changes affecting currency exchange rates, (11) changes in investor, customer and policyholder behaviour, (12) changes in general competitive factors, (13) changes in laws and regulations and the interpretation and application thereof, (14) changes in the policies and actions of governments and/or regulatory authorities, (15) conclusions with regard to accounting assumptions and methodologies, (16) changes in ownership that could affect the future availability to NN Group of net operating loss, net capital and built-in loss carry forwards, (17) changes in credit and financial strength ratings, (18) NN Group's ability to achieve projected operational synergies, (19) catastrophes and terrorist-related events, (20) adverse developments in legal and other proceedings and (21) the other risks and uncertainties detailed in the Risk management section and/or contained in recent public disclosures made by NN Group and/or related to NN Group.

Any forward-looking statements made by or on behalf of NN Group in this SFCR speak only as of the date they are made, and NN Group assumes no obligation to publicly update or revise any forward-looking statements, whether as a result of new information or for any other reason.

This document does not constitute an offer to sell, or a solicitation of an offer to buy, any securities.

© 2022 NN Group N.V.

Contact and legal information continued